

Chipsmall Limited consists of a professional team with an average of over 10 year of expertise in the distribution of electronic components. Based in Hongkong, we have already established firm and mutual-benefit business relationships with customers from, Europe, America and south Asia, supplying obsolete and hard-to-find components to meet their specific needs.

With the principle of "Quality Parts, Customers Priority, Honest Operation, and Considerate Service", our business mainly focus on the distribution of electronic components. Line cards we deal with include Microchip, ALPS, ROHM, Xilinx, Pulse, ON, Everlight and Freescale. Main products comprise IC, Modules, Potentiometer, IC Socket, Relay, Connector. Our parts cover such applications as commercial, industrial, and automotives areas.

We are looking forward to setting up business relationship with you and hope to provide you with the best service and solution. Let us make a better world for our industry!



Contact us

Tel: +86-755-8981 8866 Fax: +86-755-8427 6832

Email & Skype: info@chipsmall.com Web: www.chipsmall.com

Address: A1208, Overseas Decoration Building, #122 Zhenhua RD., Futian, Shenzhen, China









DUAL J-FET INPUT OPERATIONAL AMPLIFIER

■ GENERAL DESCRIPTION

The NJM072B/082B & NJM072/082 are dual JFET input operational amplifiers. They feature low input bias and offset currents, high input impedance and fast slew rate. The low harmonic distortion and low noise make them ideally suit for amplifiers with high fidelity and audio amplifier applications.

The NJM072/082 may cause oscillation in some application like voltage follower.

■ PACKAGE OUTLINE











 $(10^{12}\Omega \, \text{typ.})$ • High Input Resistance • Low Input Resistance (30pAtyp.) High Slew Rate (13V/µs,20V/µs typ.) • Wide Unity Gain Bandwidth (3MHz,5MHztyp.) DIP8, DMP8, SIP8 Package Outline

(±4V~±18V)

EMP8 (NJM072B only) SSOP8 (NJM072B/082B only)

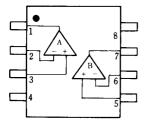
Bipolar Technology

■ FEATURES

 Operating Voltage • J-FET Input

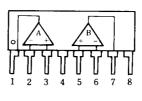


■ PIN CONFIGURATION



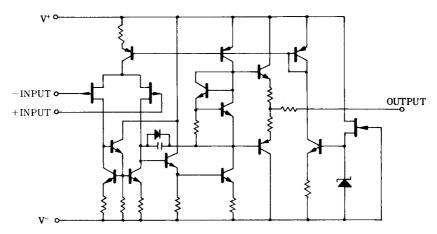
NJM072BD/082BD, NJM072D/082D NJM072BM/082BM, NJM072M/082M NJM072BE NJM072BV/082BV

PIN FUNCTION 1.A OUTPUT 2.A -INPUT 3.A +INPUT 4.V 5.B +INPUT 6.B -INPUT **7.B OUTPUT** 8.V¹



NJM072L/082L NJM072BL/082BL

■ EQUIVALENT CIRCUIT



NJM072B/082B/072/082

■ ABSOLUTE MAXIMUM RATINGS

(Ta=25°C)

PARAMETER	SYMBOL	RATINGS	UNIT
Supply Voltage	V ⁺ √	± 18	V
Input Voltage	V _{IC}	± 15(note)	V
Differential Input Voltage	V_{ID}	± 30	V
Power Dissipation	P _D	(DIP8) 500 (DMP8) 300 (EMP8) 300 (SSOP8) 250 (SIP8) 800	mW
Operating Temperature Range	T _{opr}	-40~+85	°C
Storage Temperature Range	T _{stg}	-40~+125	°C

(note) For supply voltage less than ± 15V, the absolute maximum input voltage is equal to the supply voltage.

■ ELECTRICAL CHARACTERISTICS (Ta=+25°C,V⁺/V⁻=±15V)

() Applies to NJM082B, NJM082

PARAMETER	SYMBOL	TEST CONDITION	MIN.	TYP.	MAX.	UNIT
Input Offset Voltage	V _{IO}	R _S =50Ω	-	3 (5)	10 (15)	mV
Input Offset Current	I _{IO}		-	5	50 (200)	pА
Input Bias Current	I_{B}		-	30	200 (400)	pА
Input Common Mode Voltage Range	V _{ICM}		± 10	-	-	V
Maximum Peak-to-peak Output Voltage Swing	V_{OPP}	$R_L=10k\Omega$	24	27	-	V_{P-P}
Large-Signal Voltage Gain	Av	R _L ≥2kΩ,V _O =±10V	88	106	-	dB
Unity Gain Bandwidth	f⊤	072B/082B	-	3	-	MHz
		072/082	-	5		MHz
Input Resistance	R _{IN}		-	10 ¹²	-	Ω
Common Mode Rejection Ratio	CMR	R _S ≤10kΩ	70	76	-	dB
Supply Voltage Rejection Ratio	SVR	R _S ≤10kΩ	70	76	-	dB
Operating Current	Icc		-	3	5 (5.6)	mA
Slew Rate	SR	072B/082B	-	13	-	V/µs
		072/082	-	20	-	V/µs
Equivalent Input Noise Voltage	V_{NI}	R _S =100Ω,B.W.=10~10kHz	-	4	-	μV_{ms}

■ NOTICE WHEN APPLICATION

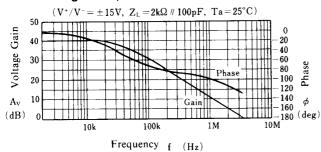
Recommendable product

072/082 are the products in which the AC feature have been made much higher comparing to the products of 072B/082B which are compatible with 072/082 type of other company's products. Therefore, 072/082 are unstable in oscillation when the voltage follower application, and it is recommendable to use the standard type 072B/082B when newly designed. Beside these products, we have NJM2082 which is higher up in AC feature, yet stability in oscillation, and then the driving capacity to the load at the output stage is made much higher in operation.

■ TYPICAL CHARACTERISTICS

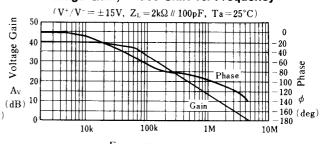
NJM072B/082B

Voltage Gain, Phase Shift vs. Frequency



NJM072/082

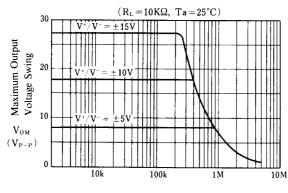
Voltage Gain, Phase Shift vs. Frequency



Frequency f (Hz)

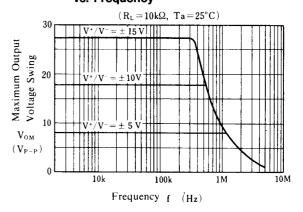
NJM072B/082B

Maximum Output Voltage Swing vs. Frequency



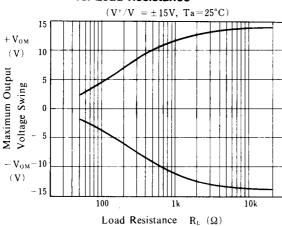
NJM072/082

Maximum Output Voltage Swing vs. Frequency

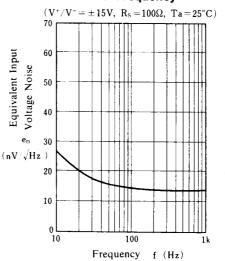


Frequency f (Hz)

Maximum Output Voltage Swing vs. Load Resistance



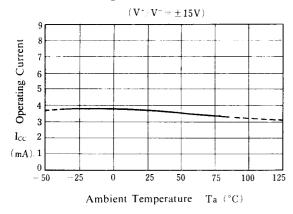
Equivalent Input Voltage Noise vs. Frequency



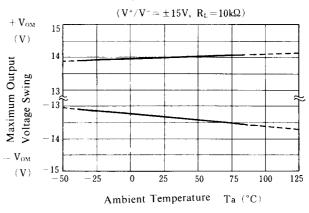
NJM072B/082B/072/082

■ TYPICAL CHARACTERISTICS

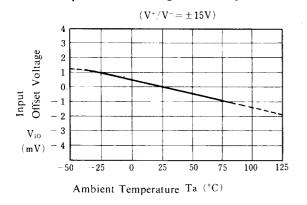
Operating Current vs. Temperature



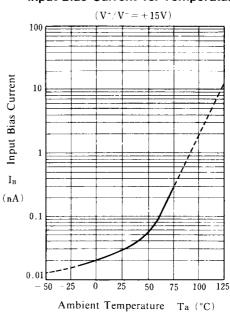
Maximum Output Voltage Swing vs. Temperature



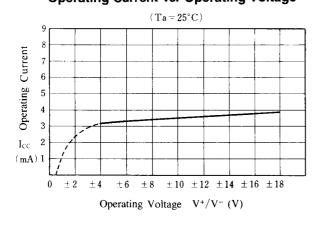
Input Offset Voltage vs. Temperature



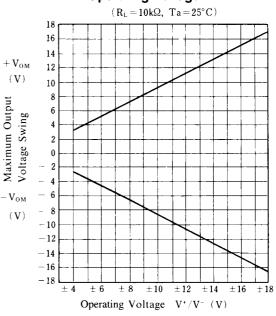
Input Bias Current vs. Temperature



Operating Current vs. Operating Voltage



Maximum Output Voltage Swing vs. Operating Voltage



New Japan Radio Co., Ltd.

■ MEMO

[CAUTION]
The specifications on this databook are only given for information, without any guarantee as regards either mistakes or omissions. The application circuits in this data book are described only to show representative usages of the product and not intended for the guarantee or permission of any right including the industrial rights.