

Chipsmall Limited consists of a professional team with an average of over 10 year of expertise in the distribution of electronic components. Based in Hongkong, we have already established firm and mutual-benefit business relationships with customers from, Europe, America and south Asia, supplying obsolete and hard-to-find components to meet their specific needs.

With the principle of "Quality Parts, Customers Priority, Honest Operation, and Considerate Service", our business mainly focus on the distribution of electronic components. Line cards we deal with include Microchip, ALPS, ROHM, Xilinx, Pulse, ON, Everlight and Freescale. Main products comprise IC, Modules, Potentiometer, IC Socket, Relay, Connector. Our parts cover such applications as commercial, industrial, and automotives areas.

We are looking forward to setting up business relationship with you and hope to provide you with the best service and solution. Let us make a better world for our industry!



Contact us

Tel: +86-755-8981 8866 Fax: +86-755-8427 6832

Email & Skype: info@chipsmall.com Web: www.chipsmall.com

Address: A1208, Overseas Decoration Building, #122 Zhenhua RD., Futian, Shenzhen, China









LOW INPUT OFFSET VOLTAGE C-MOS OPERATIONAL AMPLIFIER

■ GENERAL DESCRIPTION

The NJU7071,72 and 74 are single, dual and quad C-MOS Operational Amplifiers operated on a single-power-supply and low operating current.

The input offset voltage is lower than 2mV, and the input bias current is as low as less than 1pA,consequently the very small single around the ground level can be amplified.

The minimum operating voltage is 5V and the output stage permits output signal to swing between both of the supply rails.

Furthermore, the operating current is also as low as 0.6mA (typ.) per circuit, therefore it can be applied especially to battery-operated

items.

Single-Power-Supply

■ FEATURES

 Low Input Offset Voltage $(V_{IO}=2mV max)$ Wide Operating Voltage $(V_{DD}=5\sim16V)$

 Wide Output Swing Range (V_{OM}≥9.98V typ. @ V_{DD}=10V)

 Low Operating Current (0.6mA/circuit typ.) • Low Bias Current $(I_{IB}=1pA typ.)$

• Internal Compensation Capacitor

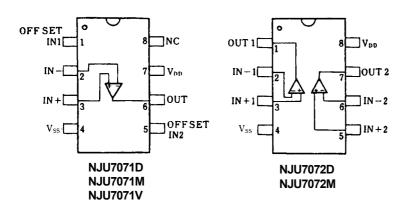
External Offset Null Adjustment (Only NJU7071)

 Package Outline DIP/DMP/SSOP8 (NJU7071)

> DIP/DMP8 (NJU7072) DMP/SSOP14 (NJU7074)

C-MOS Technology

■ PIN CONFIGURATION



■ PACKAGE OUTLINE



NJU7071D NJU7072D

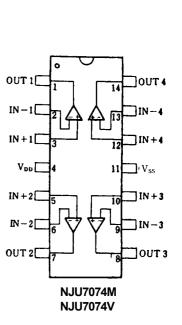


NJU7072M

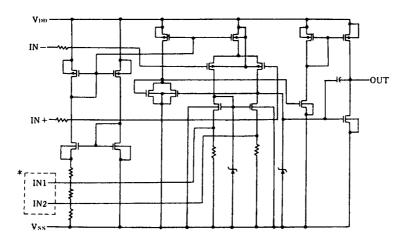








■ EQUIVALENT CIRCUIT



 $^{^*}$ The terminals IN1, IN2 are only for NJU7071 (NJU7072/74 don't have these terminals).

■ ABSOLUTE MAXIMUM RATINGS

(Ta=25°C)

PARAMETER	SYMBOL	RATINGS	UNIT	
Supply Voltage	V_{DD}	18	V	
Differential Input Voltage	V_{ID}	± 18 (note1)	V	
Common Mode Input Voltage	V _{IC}	-0.3~18	mA	
Power Dissipation	P _D	(DIP8) 500 (DMP8,14) 300 (SSOP8) 250 (SSOP14) 300	mW	
Operating Temperature Range	T _{opr}	-20~+75	°C	
Storage Temperature Range	T _{stg}	-40~+125	°C	

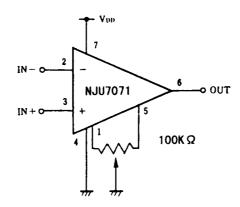
(note1) If the supply voltage (V_{DD}) is less than 18V, the input voltage must not over the V_{DD} level though 18V is limit specified.

■ ELECTRICAL CHARACTERISTICS

(Ta=25°C,V_{DD}=10V,R_L=∞)

PARAMETER	SYMBOL	TEST CONDITION	MIN.	TYP.	MAX.	UNIT
Input Offset Voltage	V _{IO}	R _S =50Ω	-	-	2	mV
Input Offset Current	I _{IO}		-	1	-	pА
Input Bias Current	I_{IB}		-	1	-	pА
Input Impedance	R _{IN}		-	1	-	ΤΩ
Large Signal Voltage Gain	A_{V}		80	95	-	dB
Input Common Mode Voltage Range	V_{ICM}		0~9	-	-	V
Maximum Output Swing Voltage	V_{OM}	$R_L=1M\Omega$	9.80	9.98	-	V
Common Mode Rejection Ratio	CMR		60	75	-	dB
Supply Voltage Rejection Ratio	SVR		60	75	-	dB
Operating Current/Circuit	I_{DD}		-	0.6	1.2	mA
Slew Rate	SR		-	1.1	-	V/µs
Unity Gain Bandwidth	Ft	A_V =40dB,C _L =10pF	_	1.0	-	MHz

■ OFFSET ADJUSTMENT CIRCUIT (Only For NJU7071)



[CAUTION]

The specifications on this databook are only given for information, without any guarantee as regards either mistakes or omissions. The application circuits in this databook are described only to show representative usages of the product and not intended for the guarantee or permission of any right including the industrial rights.