# imall

Chipsmall Limited consists of a professional team with an average of over 10 year of expertise in the distribution of electronic components. Based in Hongkong, we have already established firm and mutual-benefit business relationships with customers from, Europe, America and south Asia, supplying obsolete and hard-to-find components to meet their specific needs.

With the principle of "Quality Parts, Customers Priority, Honest Operation, and Considerate Service", our business mainly focus on the distribution of electronic components. Line cards we deal with include Microchip, ALPS, ROHM, Xilinx, Pulse, ON, Everlight and Freescale. Main products comprise IC, Modules, Potentiometer, IC Socket, Relay, Connector. Our parts cover such applications as commercial, industrial, and automotives areas.

We are looking forward to setting up business relationship with you and hope to provide you with the best service and solution. Let us make a better world for our industry!



### Contact us

Tel: +86-755-8981 8866 Fax: +86-755-8427 6832 Email & Skype: info@chipsmall.com Web: www.chipsmall.com Address: A1208, Overseas Decoration Building, #122 Zhenhua RD., Futian, Shenzhen, China




# MARLOW MATERIALS THAT MATTER



## **Technical Data Sheet for NL1022T**

Single-Stage Thermoelectric Module



#### NOMINAL PERFORMANCE IN NITROGEN

27	50
64	73
4.0	4.6
1.8	1.8
3.5	4.0
1.70	
0.77	
	64 4.0 1.8 3.5 1.70

#### **PRODUCT FEATURES**

- RoHS EU Compliant
- Pretinned metallized ceramic surface(s) with 117°C solder.
- Thermistor mounted on edge of cold side ceramic. (Calibration available.)
- Elevated temperature burn-in with test data provided.

#### **ORDERING OPTIONS**

Model Number	Description
NL1022T-01	Both Surfaces are Metallized, Buss Wires
NL1022T-02	Hot Side Exterior is Metallized, Buss Wires
NL1022T-03	No Metallization, Buss Wires
NL1022T-04	No Metallization, RTV Sealed, Buss Wires
NL1022T-05AC	No Metallization, RTV Sealed, Insulated Wires, Alumina Only

#### **OPERATION CAUTIONS**

For maximum reliability, storage and operation below 85°C in a non-condensing environment is recommended. To minimize thermal stress when operating in cooling mode, use linear/proportional temperature control or a similar method rather than an ON/OFF method.

#### INSTALLATION

Recommended mounting methods: Bonding with thermal epoxy or soldering with metallized ceramics. For additional information, please refer to our TEM Installation Guide.

II-VI Marlow – Dallas, TX USA 214-340-4900 877-627-5691 marlow.sales@ii-vi.com Marlow Industries Europe GmbH - Germany +49 (0) 6150 5439 - 403 info@marlow-europe.eu II-VI Japan Inc. 81 43 297 2693 (tel) center@ii-vi.co.jp www.ii-vi.co.jp II-VI Singapore Pte., Ltd. (65) 6481 8215 (tel) info@ii-vi.com.sg Marlow Industries China, II-VI Technologies Beijing 86-10-643 98226 info@iivibj.com

MI Form 005-0808 Rev. B

www.marlow.com

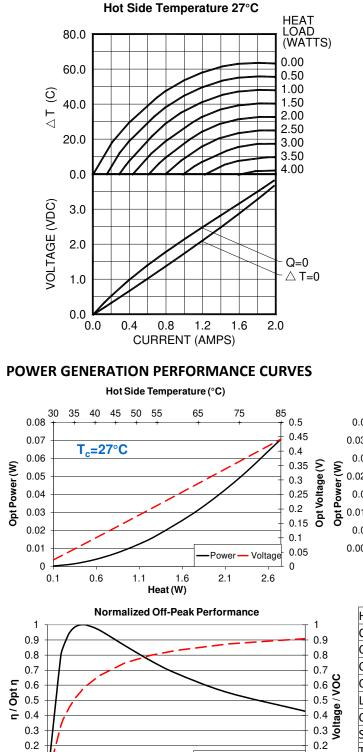
DOC # 102-0296 REV J - PAGE 1 OF 4

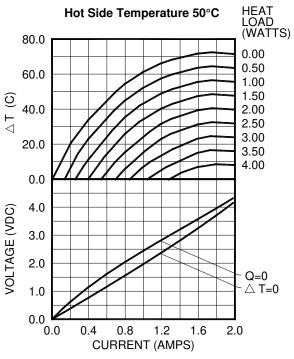


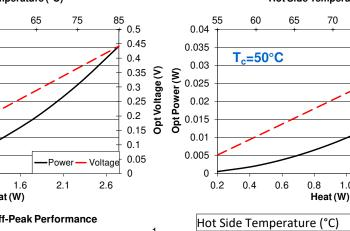
MATERIALS THAT MATTER

MARLOW

#### **ENVIRONMENT: ONE ATMOSPHERE DRY NITROGEN**

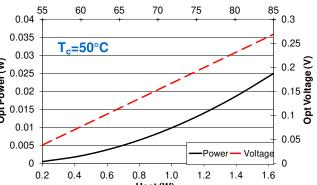






														C
0.9		-									-	0.9		E
0.8		(			~							0.8		C
0.7 -				/								0.7		C
0.6			1									0.6 0	2	c
		/						/				>		P
0.5	+									~		0.5	5	L
0.4	$\square$	<u>/</u>									$\sim$	0.4 epertor	'n	C
0.3		<u> </u>										. 0 3 <del>Ĕ</del>		E
	11											0.0 5		S
0.2 ·	1.										_	0.2		F
0.1	1							Efficia		- Volta		0.1		Ľ
	1							LIIICIE	ncy –	- voita	aye			
0 -	1		1	1	1	1		1	1	1		- 0		
	0	1	2	3	4	5	6	7	8	9	10	)		
	Load Resistance Ratio													

Hot Side Temperature (°C)



Hot Side Temperature (°C)	85	55	35
Cold Side Temperature (°C)	27	27	27
Optimum Efficiency, η (%)	2.53	1.28	0.37
Optimum Power (W)	0.071	0.017	0.001
Optimum Voltage (V)	0.442	0.211	0.059
Load Resistance for Opt η (Ω)	2.76	2.58	2.45
Open Circuit Voltage, VOC (V)	0.77	0.37	0.10
Short Circuit Current (A)	0.37	0.19	0.06
Thermal Resistance (°C/W)	20.77	20.77	20.72

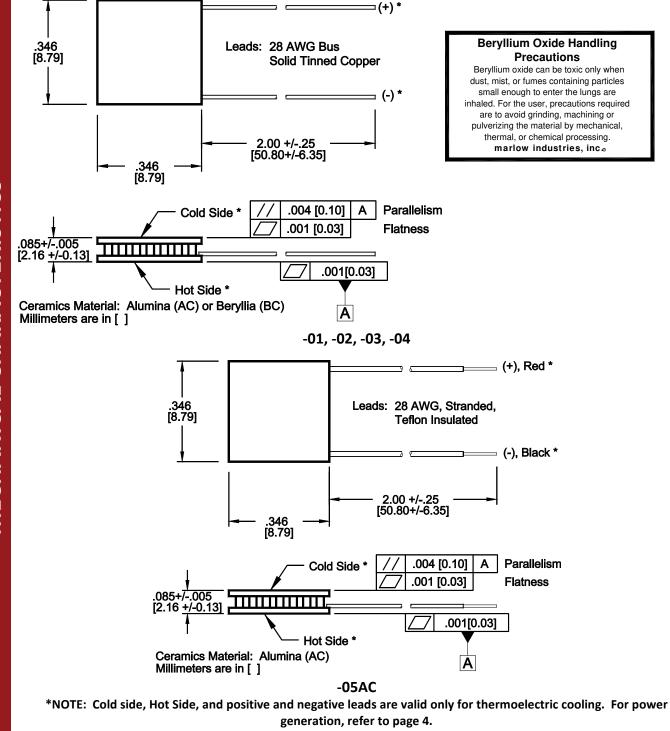
For performance information in a vacuum or with hot side temperatures other than 27°C or 50°C, contact one of our Applications Engineers at 877-627-5691.

**FYPICAL PERFORMANCE CURVES** 



#### MATERIALS THAT MATTER





For customer support or general questions please contact a local office or visit our website at <u>www.marlow.com</u>. Marlow reserves the right to make product changes without notice.



Power Generation performance information is given in a nitrogen environment and cold side temperatures of 27°C and 50°C. Module temperature does not include thermal resistance of heat sinks. For performance information in vacuum, other cold side temperatures, or specific heat sinks, consult one of our applications engineers.

#### **TYPICAL POWER GENERATION CONFIGURATION**

EXAMPLE:	_	
		(-)
	,	(+)
	ł	

