

Chipsmall Limited consists of a professional team with an average of over 10 year of expertise in the distribution of electronic components. Based in Hongkong, we have already established firm and mutual-benefit business relationships with customers from, Europe, America and south Asia, supplying obsolete and hard-to-find components to meet their specific needs.

With the principle of "Quality Parts, Customers Priority, Honest Operation, and Considerate Service", our business mainly focus on the distribution of electronic components. Line cards we deal with include Microchip, ALPS, ROHM, Xilinx, Pulse, ON, Everlight and Freescale. Main products comprise IC, Modules, Potentiometer, IC Socket, Relay, Connector. Our parts cover such applications as commercial, industrial, and automotives areas.

We are looking forward to setting up business relationship with you and hope to provide you with the best service and solution. Let us make a better world for our industry!



Contact us

Tel: +86-755-8981 8866 Fax: +86-755-8427 6832

Email & Skype: info@chipsmall.com Web: www.chipsmall.com

Address: A1208, Overseas Decoration Building, #122 Zhenhua RD., Futian, Shenzhen, China












Technical Data Sheet for NL1025T

Single-Stage Thermoelectric Module



NOMINAL PERFORMANCE IN NITROGEN

Hot Side Temperature (°C)	27	50
Δ Tmax (°C):	64	73
Qmax (watts):	5.2	5.8
Imax (amps):	1.8	1.8
Vmax (vdc):	4.4	4.9
AC Resistance (ohms):	2.1	

PRODUCT FEATURES

- RoHS EU Compliant
- Pretinned Metallized Ceramic Surface(s) with 117°C solder.
- Thermistor mounted on edge of cold side ceramic. (Calibration available.)
- Elevated temperature burn-in with test data provided.

ORDERING OPTIONS

Model Number	Description
NL1025T-01AC	Both Surfaces are Metallized
NL1025T-02AC	Hot Side Exterior is Metallized
NL1025T-03AC	No Metallization
NL1025T-05AC	No Metallization, Insulated 7 Inch Leadwire
NL1025T-06AC	No Metallization, RTV Sealed
NL1025T-07AC	No Metallization, Insulated 5 Inch

OPERATION CAUTIONS

For maximum reliability, storage and operation below 85°C in a non-condensing environment is recommended. To minimize thermal stress, use linear/proportional temperature control or a similar method rather than an ON/OFF method.

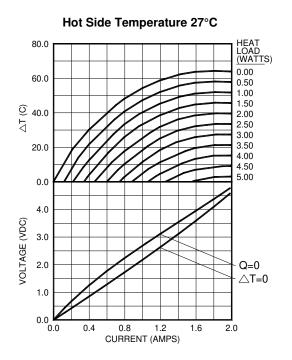
INSTALLATION

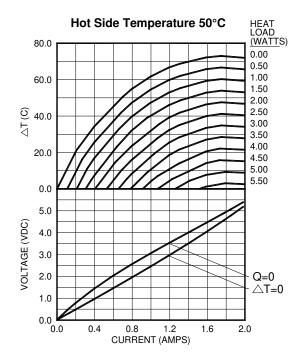
Recommended mounting methods: Bonding with thermal epoxy or soldering with metallized ceramics. For additional information, please refer to our TEM Installation Guide.

II-VI Marlow – Dallas, TX USA 214-340-4900 877-627-5691 marlow.sales@ii-vi.com Marlow Industries Europe GmbH - Germany +49 (0) 6150 5439 - 403 info@marlow-europe.eu II-VI Japan Inc. 81 43 297 2693 (tel) center@ii-vi.co.jp www.ii-vi.co.jp II-VI Singapore Pte., Ltd. (65) 6481 8215 (tel) info@ii-vi.com.sg Marlow Industries China, II-VI Technologies Beijing 86-10-643 98226 info@iivibj.com



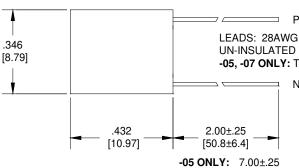
ENVIRONMENT: ONE ATMOSPHERE DRY NITROGEN





For performance information in a vacuum or with hot side temperatures other than 27°C or 50°C, contact one of our Applications Engineers at 877-627-5691.

-05 ONLY: RED LEADWIRES. SOLID -07 ONLY: WHITE LEADWIRES, STRANDED



POSITIVE LEAD (+)

UN-INSULATED SOLID TINNED COPPER

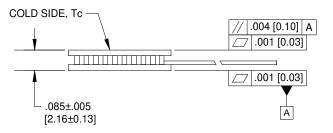
-05, -07 ONLY: TEFLON INSULATED, SILVER PLATED COPPER

NEGATIVE LEAD (-)

-05 ONLY: BLACK LEADWIRES, SOLID -07 ONLY: BLACK LEADWIRES, STRANDED

[177.8±6.4] -07 ONLY: 5.00±.25

[127.8±6.4]



CERAMIC MATERIAL: ALUMINA (AC) MILLIMETERS ARE IN []

All units are in inches and [] are in millimeters unless otherwise stated.

For customer support or general questions please contact a local office or visit our website at www.marlow.com. Marlow reserves the right to make product changes without notice.