imall

Chipsmall Limited consists of a professional team with an average of over 10 year of expertise in the distribution of electronic components. Based in Hongkong, we have already established firm and mutual-benefit business relationships with customers from, Europe, America and south Asia, supplying obsolete and hard-to-find components to meet their specific needs.

With the principle of "Quality Parts, Customers Priority, Honest Operation, and Considerate Service", our business mainly focus on the distribution of electronic components. Line cards we deal with include Microchip, ALPS, ROHM, Xilinx, Pulse, ON, Everlight and Freescale. Main products comprise IC, Modules, Potentiometer, IC Socket, Relay, Connector. Our parts cover such applications as commercial, industrial, and automotives areas.

We are looking forward to setting up business relationship with you and hope to provide you with the best service and solution. Let us make a better world for our industry!



Contact us

Tel: +86-755-8981 8866 Fax: +86-755-8427 6832 Email & Skype: info@chipsmall.com Web: www.chipsmall.com Address: A1208, Overseas Decoration Building, #122 Zhenhua RD., Futian, Shenzhen, China








Technical Data Sheet for NL2063T

Thermoelectric Module



NOMINAL PERFORMANCE IN NITROGEN

Hot Side Temperature (°C)	27	50
Δ Tmax (°C):	80	91
Qmax (watts):	13.4	14.9
Imax (amps):	4.6	4.6
Vmax (vdc):	8.2	9.2
AC Resistance (ohms):	1.65	

PRODUCT FEATURES

- RoHS EU Compliant
- OPTIONAL: Pretinned metallized ceramic surface(s) with 117°C solder.
- OPTIONAL: Thermistor mounted on edge of cold side ceramic. (Calibration available.)
- OPTIONAL: Elevated temperature burn-in with test data provided.

ORDERING OPTIONS

Model Number	
NL2063T-01AB	
NL2063T-02AB	
NL2063T-03AB	

Description Both Surfaces are Metallized Hot Side Exterior is Metallized No Metallization

OPERATION CAUTIONS

For maximum reliability, storage and operation below 85°C in a non-condensing environment is recommended. To minimize thermal stress, use linear/proportional temperature control or a similar method rather than an ON/OFF method.

INSTALLATION


Recommended mounting methods: Bonding with thermal epoxy or soldering with metallized ceramics. For additional information, please refer to our TEM Installation Guide.

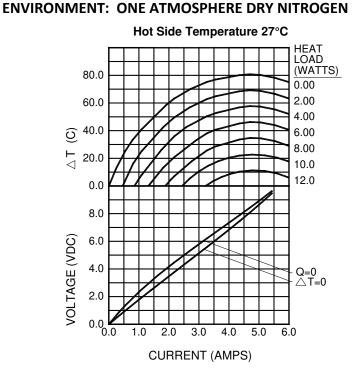
II-VI Marlow – Dallas, TX USA 214-340-4900 877-627-5691 marlow.sales@ii-vi.com Marlow Industries Europe GmbH - Germany +49 (0) 6150 5439 - 403 info@marlow-europe.eu II-VI Japan Inc. 81 43 297 2693 (tel) center@ii-vi.co.jp www.ii-vi.co.jp II-VI Singapore Pte., Ltd. (65) 6481 8215 (tel) info@ii-vi.com.sg Marlow Industries China, II-VI Technologies Beijing 86-10-643 98226 info@iivibj.com

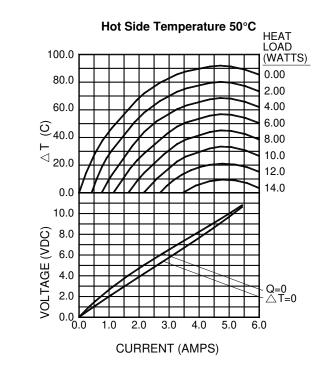
MI Form 005-0808 Rev. B

www.marlow.com

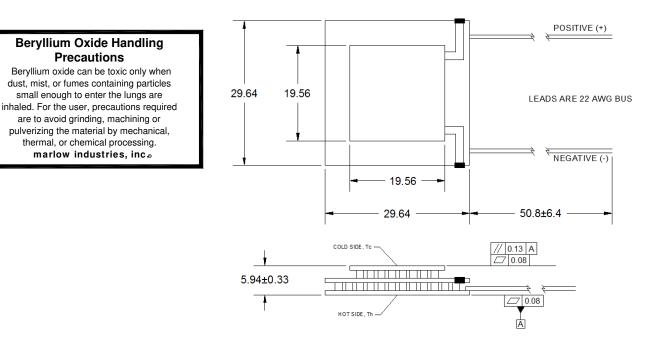
DOC # 102-0303 REV K - PAGE 1 OF 2







For performance information in a vacuum or with hot side temperatures other than 27°C or 50°C, contact one of our Applications Engineers at 877-627-5691.



Ceramic Material: Combination of Alumina and Beryllia (AB) All units are in millimeters unless otherwise stated.

For customer support or general questions please contact a local office or visit our website at <u>www.marlow.com</u>. Marlow reserves the right to make product changes without notice.

MECHANICAL CHARACTERISTICS