imall

Chipsmall Limited consists of a professional team with an average of over 10 year of expertise in the distribution of electronic components. Based in Hongkong, we have already established firm and mutual-benefit business relationships with customers from, Europe, America and south Asia, supplying obsolete and hard-to-find components to meet their specific needs.

With the principle of "Quality Parts, Customers Priority, Honest Operation, and Considerate Service", our business mainly focus on the distribution of electronic components. Line cards we deal with include Microchip, ALPS, ROHM, Xilinx, Pulse, ON, Everlight and Freescale. Main products comprise IC, Modules, Potentiometer, IC Socket, Relay, Connector. Our parts cover such applications as commercial, industrial, and automotives areas.

We are looking forward to setting up business relationship with you and hope to provide you with the best service and solution. Let us make a better world for our industry!



Contact us

Tel: +86-755-8981 8866 Fax: +86-755-8427 6832 Email & Skype: info@chipsmall.com Web: www.chipsmall.com Address: A1208, Overseas Decoration Building, #122 Zhenhua RD., Futian, Shenzhen, China



Isolated 1W Single Output DC/DC Converters





FEATURES

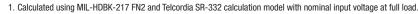
- Short circuit protection options
- UL 60950 recognised
- Single isolated output
- 1kVDC isolation 'Hi Pot Test'
- Wide temperature performance at full 1 watt load, -40°C to 85°C²
- Industry standard pinout
- 5V, 12V, 15V & 24V input
- 5V, 9V, 12V and 15V output
- Fully encapsulated with toroidal magnetics
- No external components required
- Pin compatible with LME, NML, NKE, CME, MEE1 & MEE3

DESCRIPTION

The NME series of DC/DC Converters is particularly suited to isolating and/or converting DC power rails. The galvanic isolation allows the device to be configured to provide an isolated negative rail in systems where only positive rails exist. The wide temperature range guarantees startup from -40° C and full 1 watt output at 85° C². For lower ripple, refer to output ripple reduction section. The NME series offers short circuit protection options (PC) across the operating temperature range. Short circuits of less than 1Ω cause the converter to enter a 'foldback' limiting mode such that the input current is approximately 95mA for 0505 variant. Protection is continuous and auto-resetting on removal of the short circuit.

nme <th>SELECTION G</th> <th>JIDE</th> <th></th>	SELECTION G	JIDE													
VVmAmAmAmax			Output Voltage	Output Current	Input Current at Rated Load	Dominations	Load Regulauon⁺	olociol 0 Alocio	HIPPIE & NUISE	Efficiency (Min)	Efficiency (Typ)	Isolation Capacitance	I		Package Style
NME0505DC5520028612141640406930341540NME0509DC5911126089607577373078205NME0512DC512832666.57.510256.84.0153220510NME0515DC5156720067.51401802.84.01532205NME0505CC512832056.57.5506.57.5506.77.8332052.4NME0505CC512832.056.57.5506.57.5506.77.8332052.4NME052SCC515102.5506.57.5506.57.6506.87.57.07.8332.052.4NME052SCC5156.57.5506.57.6506.87.51.02.58.04.01.522.4NME052SC512132.051.01.55.06.07.51.01.64.01.51.51.61.0		V	V	mA	mA					9	6	pF			
NME0512DC515832566.57.550657.67.8332205100153NME0515DC515672002807.57.0100100100100103100	NME0505DC	5	5	200	286		14	16	40		69	30	3415		
NME0515DC56567250667.510025080400153290NME05240C564422485.57.514018068048640NME0505SC55911126089607.567.530730786NME0512SC512832566.57.5506567.8302056NME051SC5156725067.57.01025804015326NME052ASC5126725067.51025804015326NME052ASC1224422485.57.51025804015326NME1205C125200117810123067.5521316NME1205C12911111555.5607.5521316667.57.552131NME120SC1212671103440557.5521316NME120SC1212831044550657.5521316NME120SC1212831044550651651857.5	NME0509DC	5	9	111	260	8	9	60	75		77	37	3078		
NME0524DC524422485.57.51401806.0486.0486.0NME0505CC552002861214164060693034156.0NME0505CC512832566.57.550657.57.07.73.730786.0NME0515CC512832566.57.5100256.07.58.08.04.015326.0NME0524CC512422485.57.51401806.03.024936.0NME1205DC12520011781012306.07.57.44.823116.0NME1205DC12128.310445.58.07.5 </td <td>NME0512DC</td> <td>5</td> <td>12</td> <td>83</td> <td>256</td> <td>6.5</td> <td>7.5</td> <td>50</td> <td>65</td> <td></td> <td>78</td> <td>33</td> <td>2205</td> <td></td> <td>DIP</td>	NME0512DC	5	12	83	256	6.5	7.5	50	65		78	33	2205		DIP
NME0509SC55506070808081480 <t< td=""><td>NME0515DC</td><td>5</td><td>15</td><td>67</td><td>250</td><td>6</td><td>7.5</td><td>10</td><td>25</td><td></td><td>80</td><td>40</td><td>1532</td><td></td><td></td></t<>	NME0515DC	5	15	67	250	6	7.5	10	25		80	40	1532		
NME0509SC5911126089607587737307810NME0512SC5512832667.5506510783320550NME051SSC5151567200671010108040153210NME0524SC524422485.57.51401804048243243NME1205DC1252001178101230693324310NME1205DC1291111155.560754075551701013NME1215DC1212831044582075521311011NME1205C1212831044582075521311111NME1205C121213111155.560754744823111NME1205C1212831044550657575757313314NME1205C12128310445506575757573732474NME1205C1212831044550657575757575<	NME0524DC	5	24	42	248	5.5	7.5	140	180		80	48			
NME0512SC512832566.57.550657.87.83.32.05MMNME0515SC51567250667.510256804015326NME0524SC524422485.57.51401806693.324936NME1205DC1252001178101230667.51.0<	NME0505SC	5	5	200	286	12	14	16	40		69	30	3415		
NME0515SC51567250667.51002580400153290NME0524SC524422485.57.5140180603324931NME1205DC1252001178101230564751482311NME1205DC1212131111555.5607557614823111NME1212DC121283104458205755213131NME1205C121283104458205755213131NME1205C12128310445807557765213131NME1205C1213671103440555767755213131NME1205C12911111555506565767655178101NME1205C1291111155550656575761551311NME1205C1215671113440555765165165165165165165165165165165165165165165165	NME0509SC	5	9	111	260	8	9	60	75		77	37	3078		
NME0524SC56411811811811<	NME0512SC	5	12	83	256	6.5	7.5	50	65		78	33	2205		SIP
NME1205DC12520011781012306933249310NME1209DC12911111555.56075744823111NME121DC12128310445820765517801NME1215DC12156711034405555213131NME120SC1252001178101230693324931NME120SC1252001178101230693324931NME120SC1212831044556075744823111NME120SC1212831044556075744823111NME120SC1212831044556075744823111NME120SC12128310445560755213131NME120SC121567111344055755213131NME2405DC24520588.51015015075591851NME2405DC241567512.5341501507040	NME0515SC	5	15	67	250	6	7.5	10	25		80	40	1532		
NME1209DC12911111555560757744823110NME1212DC121283104458205765517800NME1215DC1215671103440555755213130NME120SC12520011781012305693324930NME120SC12911111555560755765517800NME121SC121283104455065565555517800NME121SC1215671113440555555515515015517800NME121SC12156711134405555515515015017800NME215SC12156711134405515150150131100NME2405DC2458510150150150160160160160160NME2405C241567512.534150150150160160160NME2405C241567512.5316115	NME0524SC	5	24	42	248	5.5	7.5	140	180		80	48			
NME1212DC 12 12 83 104 4 5 8 20 76 55 1780 P NME1215DC 12 15 67 110 3 4 40 55 75 52 1313 1 NME1205SC 12 5 200 117 8 10 12 30 69 33 2493 1 NME120SSC 12 9 111 115 5 5.5 60 75 5.7 62 1313 1 NME120SSC 12 9 111 15 5 50 65 76 55 1780 1 NME121SSC 12 15 67 111 3 4 40 55 16 75 52 1313 1 NME121SSC 15 15 67 81 2.5 3 150 16 131 1 NME2405DC 24 5	NME1205DC	12	5	200	117	8	10	12	30		69	33	2493		
NME1212DC 12 12 83 104 4 5 8 20 76 55 1780 Period NME1215DC 12 15 67 110 3 4 40 55 75 52 1313 NME1205SC 12 5 200 117 8 10 12 30 69 33 2493 0 NME120SSC 12 9 111 115 5 5.5 60 75 74 48 2311 0 NME120SSC 12 9 111 15 5 50 65 76 75 52 1313 0 NME121SSC 12 15 67 81 2.5 3 150 16 75 1780 10 10 131 11 3 4 40 55 16 75 131 131 10 10 150 10 10 10 10	NME1209DC	12	9	111	115	5	5.5	60	75		74	48	2311		סוס
NME1205SC12520011781012306933249310NME120SSC12911111555.560756744823111NME121SC1212831044550651.5765517800NME121SC1215671113440555.560755213130NME121SSC1215671113440551.5755213130NME2405DC245200588.5101.51.570402011NME2409DC24911154451.51501.559185163NME2415DC24128352341.51.501.51.51.51.5NME2405SC241567512.531.51.501.51.51.51.5NME2405SC241567512.5341.501.58.07.51.51.51.5NME2405SC241567512.5341.501.507.55.91.51.5NME2405SC241567512.5341.501.508.07.55.91	NME1212DC	12	12	83	104	4	5	8	20		76	55	1780		DIP
NME1209SC12911111555.5607.57.44.823117.47.77.57.57.77	NME1215DC	12	15	67	110	3	4	40	55		75	52	1313		
NME1212SC12128310445506576551780MMNME1215SC121567111344055575521313MNME1515SC151567812.534405548251010NME2405DC245200588.510150150150591851NME2409DC249111544515015015059163163NME2412DC241283523415015010160163163163NME2415DC241567512.53415015010100136163NME2405SC241567512.53415015010160160160NME2405SC241567512.534150150160160201100NME2405SC241567512.534150150160160163163100NME2405SC241567512.534150150160160163163100NME2405SC241567512.534150150	NME1205SC	12	5	200	117	8	10	12	30		69	33	2493		
NME1215SC 12 15 67 111 3 4 40 55 5 52 1313 6 NME1515SC 15 15 67 81 2.5 3 150 67 81 2.5 3 150 82 1 <td>NME1209SC</td> <td>12</td> <td>9</td> <td>111</td> <td>115</td> <td>5</td> <td>5.5</td> <td>60</td> <td>75</td> <td></td> <td>74</td> <td>48</td> <td>2311</td> <td></td> <td></td>	NME1209SC	12	9	111	115	5	5.5	60	75		74	48	2311		
NME1515SC 15 15 67 81 2.5 3 150 150 82 16 16 16 NME2405DC 24 5 200 58 8.5 10 150 10 70 40 201 1 NME2405DC 24 9 111 54 4 5 150 10 70 40 201 1 NME2409DC 24 9 111 54 4 5 150 10 75 59 185 10 NME2412DC 24 12 83 52 3 4 150 10 80 78 163 10 NME2415DC 24 15 67 51 2.5 3 150 10 80 79 136 10 NME2405SC 24 5 200 58 8.5 10 150 10 70 40 201 10 10 150	NME1212SC	12	12	83	104	4	5	50	65		76	55	1780		SIP
NME2405DC 24 5 200 58 8.5 10 150 10 70 40 201 4 NME2405DC 24 9 111 54 4 5 150 150 70 40 201 4 NME2405DC 24 9 111 54 4 5 150 150 50 185 10 NME2412DC 24 12 83 52 3 4 5 150 16 70 163 163 10 NME2415DC 24 15 67 51 2.5 3 4 150 16 70 136 10 NME2405SC 24 15 67 51 2.5 3 150 150 10 10 201 10 10 10 10 10 10 10 10 10 10 10 10 10 10 10 10 10 <td< td=""><td>NME1215SC</td><td>12</td><td>15</td><td>67</td><td>111</td><td>3</td><td>4</td><td>40</td><td>55</td><td></td><td>75</td><td>52</td><td>1313</td><td></td><td></td></td<>	NME1215SC	12	15	67	111	3	4	40	55		75	52	1313		
NME2409DC 24 9 111 54 4 5 150 75 59 185 A NME2412DC 24 12 83 52 3 4 150 150 80 78 163 M NME2412DC 24 15 67 51 2.5 3 4 150 60 78 163 M NME2415DC 24 15 67 51 2.5 3 4 150 60 79 163 M NME2405SC 24 5 200 58 8.5 10 150 150 70 40 201 M NME2405SC 24 9 111 54 4 5 150 150 70 40 201 M NME2405SC 24 12 83 52 3 4 150 163 70 163 1 NME2415SC 24 12	NME1515SC	15	15	67	81	2.5	3		150		82				
NME2412DC 24 12 83 52 3 4 150 160 80 78 163 IP NME2415DC 24 15 67 51 2.5 3 4 150 10 80 78 163 IP NME2415DC 24 15 67 51 2.5 3 150 150 80 79 136 IP NME2405SC 24 5 200 58 8.5 10 150 150 40 201 10 NME2405SC 24 9 111 54 4 5 150 150 59 185 163 163 NME2415SC 24 12 83 52 3 4 150 150 163 163 163 163 163 163 163 163 163 163 163 163 163 163 163 163 163 163 163	NME2405DC	24	5	200	58	8.5	10		150		70	40	201		
NME2412DC 24 12 83 52 3 4 150 80 78 163 Measure NME2415DC 24 15 67 51 2.5 3 150 50 78 163 Measure NME2415DC 24 15 67 51 2.5 3 150 50 79 136 Measure NME2405SC 24 5 200 58 8.5 10 150 50 70 40 201 Measure Measure 150 200 58 150 150 59 185 Measure Measure 163 4 150 150 160 70 40 201 Measure Measure 163 4 150 150 80 78 163 4 150 150 160 70 163 163 4 150 150 160 70 163 163 4 150 150 160 </td <td>NME2409DC</td> <td>24</td> <td>9</td> <td>111</td> <td>54</td> <td>4</td> <td>5</td> <td></td> <td>150</td> <td></td> <td>75</td> <td>59</td> <td>185</td> <td></td> <td>סוס</td>	NME2409DC	24	9	111	54	4	5		150		75	59	185		סוס
NME2405SC 24 5 200 58 8.5 10 150 10 70 40 201 40 NME2409SC 24 9 111 54 4 5 150 150 75 59 185 50 NME2412SC 24 12 83 52 3 4 150 150 60 78 163 50 NME241SC 24 15 67 51 2.5 3 4 150 160 78 163 50 NME241SC 24 15 67 51 2.5 3 4 150 40 79 136 50 NME241SC 24 15 67 51 2.5 3 4 150 40 70 136 50 NME355SPC 55 50 200 255 9.5 12 11 25 75 77 22 287 4704 SIP	NME2412DC	24	12	83	52	3	4		150		80	78	163		DIF
NME2409SC 24 9 111 54 4 5 150 57 59 185 A NME2412SC 24 12 33 52 3 4 150 160 75 59 185 A NME2412SC 24 12 83 52 3 4 150 160 75 163 163 A NME2415SC 24 15 67 51 2.5 3 150 160 75 163 A NME2415SC 24 15 67 51 2.5 3 150 160 75 136 A NME2405SCP 55 50 51 2.5 3 1 10 150 160 130 10	NME2415DC	24	15	67	51	2.5	3		150		80	79	136		
NME2412SC 24 12 83 52 3 4 150 50 80 78 163 Messawa NME2415SC 24 15 67 51 2.5 3 150 50 70 136 150	NME2405SC	24	5	200	58	8.5	10		150		70	40	201		
NME2412SC 24 12 83 52 3 4 150 80 78 163 NME2415SC 24 15 67 51 2.5 3 4 150 80 78 163 NME2415SC 24 15 67 51 2.5 3 4 150 80 78 163 NME0505SPC Short Extension Short Extension NME0505SPC S	NME2409SC	24	9	111	54	4	5		150		75	59	185		SID
Short Circuit Protection Options NME0505SPC 55 200 255 9.5 12 11 25 75 77 22 2887 47047 SIP	NME2412SC	24	12	83	52	3	4				80	78	163		ЪιΓ
NME0505SPC 5 5 200 255 9.5 12 11 25 75 77 22 2887 47047 SIP	NME2415SC	24	15	67	÷.		-				80	79	136		
					Shor	t Circu	it Prot	ection	Option	s					
NME0505DPC 5 200 255 9.5 12 11 25 75 77 22 2887 47047 DIP	NME0505SPC	5	5	200	255	9.5	12	11	25	75	77	22	2887	47047	SIP
	NME0505DPC	5	5	200	255	9.5	12	11	25	75	77	22	2887	47047	DIP

INPUT CHARACTERISTI	CS				
Parameter	Conditions	Min.	Тур.	Max.	Units
	Continuous operation, 5V input types	4.5	5.0	5.5	
Voltago rango	Continuous operation, 12V input types	10.8	12.0	13.2	v
Voltage range	Continuous operation, 15V input types	13.5	15	16.5	V
	Continuous operation, 24V input types	21.6	24	26.4	
Input short circuit current	Short circuit variants		95		mA
land Definition definition	Short circuit variants		3	15	
Input Reflected ripple current	15V input type			90	mA p-p
GUITGIIL	All other variants ³		26	48	



2. NME1515SC, NME24XXXC prior to date code X1635 have operating temperature range of 0 to 70°C .

3. Excludes 24V input types.

All specifications typical at TA=25°C, nominal input voltage and rated output current unless otherwise specified.

For full details go to w.murata-ps.com/roh

muRata Ps Murata Power Solutions

NME Series

Isolated 1W Single Output DC/DC Converters

OUTPUT CHARACTERIST	rics				
Parameter	Conditions	Min.	Тур.	Max.	Units
Rated Power	See derating curves			1.0	W
Voltage Set Point Accuracy	See tolerance envelope				
Line regulation	High V_{IN} to low V_{IN} ; All short circuit types		1.15	1.2	%/%
Line regulation	High V_{IN} to low V_{IN} ; All other output types		1.0	1.2	70/ 70

ISOLATION CHARACTERISTICS	6				
Parameter	Conditions	Min.	Тур.	Max.	Units
Isolation test voltage	Flash tested for 1 second	1000			VDC
Resistance	Viso= 1000VDC		10		GΩ

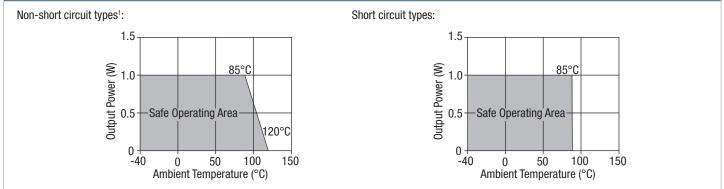
GENERAL CHARACTERIS	STICS				
Parameter	Conditions	Min.	Тур.	Max.	Units
	5V input types		110		
	12V input types		145		
Switching frequency	15V input types		100		kHz
	24V input types		100		
	Short circuit types		91		

TEMPERATURE CHARACTERIS	TICS					
Parameter	Conditions		Min.	Тур.	Max.	Units
Specification	All output types ¹		-40		85	
Storage			-50		130	
	Non-short circuit types	5V output types			41	°C
Case Temperature above ambient	Non-short circuit types	All other output types ²			32	U
Case lemperature above ambient	Short circuit types (DIP)			23		
	Short circuit types (SIP)			24		
Cooling	Free air convection					

ABSOLUTE MAXIMUM RATINGS

Lead temperature 1.5mm from case for 10 seconds	260°C
Input voltage V _{IN} , NME05 types	7V
Input voltage V _{IN} , NME12 types	15V
Input voltage V _{IN} , NME15 types	18V
Input voltage Vin, NME24 types	28V

TEMPERATURE DERATING GRAPH



1. NME1515SC, NME24XXXC prior to date code X1635 have operating temperature range of 0 to 70°C .

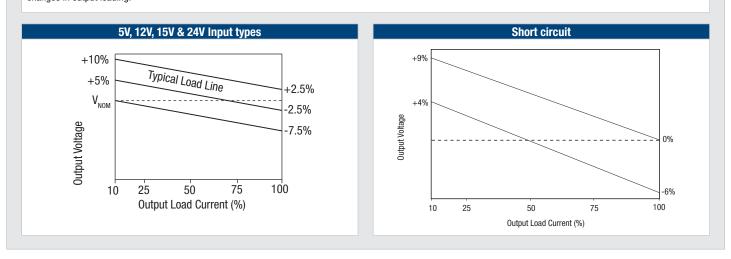
2. Excludes 24V input types.



Isolated 1W Single Output DC/DC Converters

TOLERANCE ENVELOPES

The voltage tolerance envelope shows typical load regulation characteristics for this product series. The tolerance envelope is the maximum output voltage variation due to changes in output loading.





TECHNICAL NOTES

ISOLATION VOLTAGE

'Hi Pot Test', 'Flash Tested', 'Withstand Voltage', 'Proof Voltage', 'Dielectric Withstand Voltage' & 'Isolation Test Voltage' are all terms that relate to the same thing, a test voltage, applied for a specified time, across a component designed to provide electrical isolation, to verify the integrity of that isolation.

Murata Power Solutions NME series of DC/DC converters are all 100% production tested at their stated isolation voltage. This is 1kVDC for 1 second.

A question commonly asked is, "What is the continuous voltage that can be applied across the part in normal operation?"

The NME has been recognised by Underwriters Laboratory for functional insulation, both input and output should normally be maintained within SELV limits i.e. less than 42.4V peak, or 60VDC. The isolation test voltage represents a measure of immunity to transient voltages and the part should never be used as an element of a safety isolation system. The part could be expected to function correctly with several hundred volts offset applied continuously across the isolation barrier; but then the circuitry on both sides of the barrier must be regarded as operating at an unsafe voltage and further isolation/insulation systems must form a barrier between these circuits and any user-accessible circuitry according to safety standard requirements.

REPEATED HIGH-VOLTAGE ISOLATION TESTING

It is well known that repeated high-voltage isolation testing of a barrier component can actually degrade isolation capability, to a lesser or greater degree depending on materials, construction and environment. The NME series has toroidal isolation transformers, with no additional insulation between primary and secondary windings of enameled wire. While parts can be expected to withstand several times the stated test voltage, the isolation capability does depend on the wire insulation. Any material, including this enamel (typically polyurethane) is susceptible to eventual chemical degradation when subject to very high applied voltages thus implying that the number of tests should be strictly limited. We therefore strongly advise against repeated high voltage isolation testing, but if it is absolutely required, that the voltage be reduced by 20% from specified test voltage.

This consideration equally applies to agency recognized parts rated for better than functional isolation where the wire enamel insulation is always supplemented by a further insulation system of physical spacing or barriers.

SAFETY APPROVAL

The NME series has been recognised by Underwriters Laboratory (UL) to UL 60950 for functional insulation in a maximum ambient temperature of 85°C and/or case temperature limit of 100°C. Case temperature measured on the face opposite the pins.

The NME Series of converters are not internally fused so to meet the requirements of UL 60950 an anti-surge input line fuse should always be used with ratings as defined below. NME05xxxxC: 0.5A

NME12xxxxC: 0.25A NME15xxxxC: 0.2A NME24xxxxC: 0.12A

All fuses should be UL recognised and rated at 125V.

File number E151252 applies.

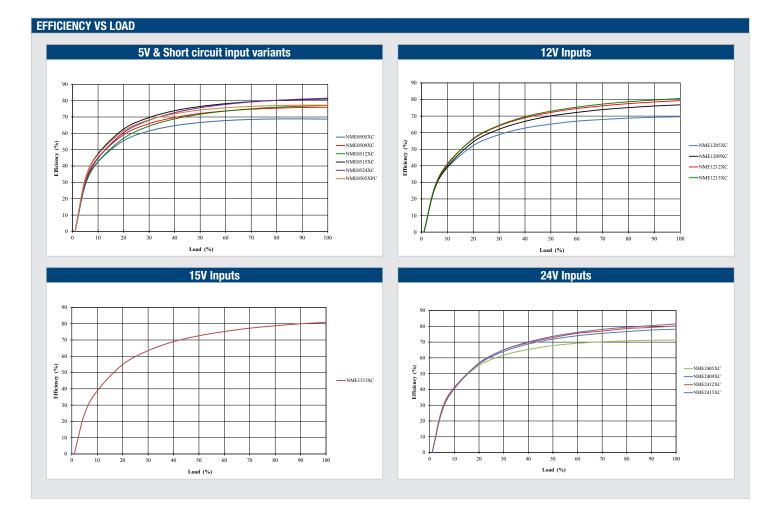
RoHS COMPLIANCE INFORMATION



This series is compatible with RoHS soldering systems with a peak wave solder temperature of 260°C for 10 seconds. The pin termination finish on the SIP package type is Tin Plate, Hot Dipped over Matte Tin with Nickel Preplate. The DIP types are Matte Tin over Nickel Preplate. Both types in this series are backward compatible with Sn/Pb soldering systems.

For further information, please visit www.murata-ps.com/rohs







APPLICATION NOTES

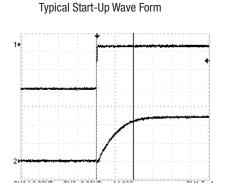
Minimum load

The minimum load to meet datasheet specification is 10% of the full rated load across the specified input voltage range. Lower than 10% minimum loading will result in an increase in output voltage, which may rise to typically double the specified output voltage if the output load falls to less than 5%.

Capacitive loading and start up

Typical start up times for this series, with a typical input voltage rise time of 2.2 μ s and output capacitance of 10 μ F, are shown in the table below. The product series will start into a capacitance of 47 μ F with an increased start time, however, the maximum recommended output capacitance is 10 μ F.

	Start-up time
	μs
NME0505XC	991
NME0509XC	3524
NME0512XC	5630
NME0515XC	7750
NME0524XC	19850
NME1205XC	682
NME1209XC	2102
NME1212XC	4030
NME1215XC	6193
NME1515SC	685
NME2405XC	135
NME2409XC	260
NME2412XC	430
NME2415XC	640
NME0505XPC	350



Ripple & Noise Characterisation Method

Ripple and noise measurements are performed with the following test configuration.

C1	1μF X7R multilayer ceramic capacitor, voltage rating to be a minimum of 3 times the output voltage of the DC/DC converter
C2	10μ F tantalum capacitor, voltage rating to be a minimum of 1.5 times the output voltage of the DC/DC converter with an ESR of less than $100m\Omega$ at 100 kHz
C3	100nF multilayer ceramic capacitor, general purpose
R1	450Ω resistor, carbon film, \pm 1% tolerance
R2	50Ω BNC termination
T1	3T of the coax cable through a ferrite toroid
RLOAD	Resistive load to the maximum power rating of the DC/DC converter. Connections should be made via twisted wires
Measured va	lues are multiplied by 10 to obtain the specified values.
erentiai Mod	le Noise Test Schematic



APPLICATION NOTES (continued)

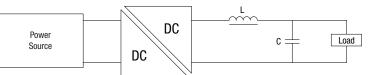
Output Ripple Reduction

By using the values of inductance and capacitance stated, the output ripple at the rated load is lowered to 5mV p-p max.

Component selection

Capacitor: It is required that the ESR (Equivalent Series Resistance) should be as low as possible, ceramic types are recommended. The voltage rating should be at least twice (except for 15V output), the rated output voltage of the DC/DC converter.

Inductor: The rated current of the inductor should not be less than that of the output of the DC/DC converter. At the rated current, the DC resistance of the inductor should be such that the voltage drop across the inductor is <2% of the rated voltage of the DC/DC converter. The SRF (Self Resonant Frequency) should be >20MHz.



		Inductor		Capacitor
	L, μΗ	SMD	Through Hole	C, μF
NME0505XC	47	82473C	11R473C	4.7uF
NME0509XC	47	82473C	11R473C	1uF
NME0512XC	68	82683C	11R683C	1uF
NME0515XC	100	82104C	11R104C	0.47uF
NME0524XC	100	82104C	11R104C	0.47
NME1205XC	100	82104C	11R104C	4.7uF
NME1209XC	47	82473C	11R473C	1uF
NME1212XC	68	82683C	11R683C	0.47uF
NME1215XC	100	82104C	11R104C	0.47uF
NME1515SC				
NME2405XC				
NME2409XC				
NME2412XC				
NME2415XC				
NME0505XPC	22	82223C	11R223C	1uF

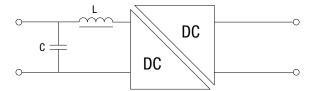


Isolated 1W Single Output DC/DC Converters

EMC FILTERING AND SPECTRA

FILTERING

The following table shows the additional input capacitor and input inductor typically required to meet EN 55022 Curve B Quasi-Peak EMC limit, as shown in the following plots. The following plots show positive and negative quasi peak and CISPR22 Average Limit B (pink line) and Quasi Peak Limit B (green line) adherence limits.



C Ceramic capacitor

		Induct	or	Capacitor
Part Number	L, µH	SMD	Through Hole	C, μF
NME0505XC	4.7		13R472C	4.7
NME0509XC				
NME0512XC				
NME0515XC	4.7		13R472C	4.7
NME0524XC				
NME1205XC	10		13R103C	1
NME1209XC				
NME1212XC	10		13R103C	1

NME0505XC	NME0509XC
NME0512XC	NME0515XC



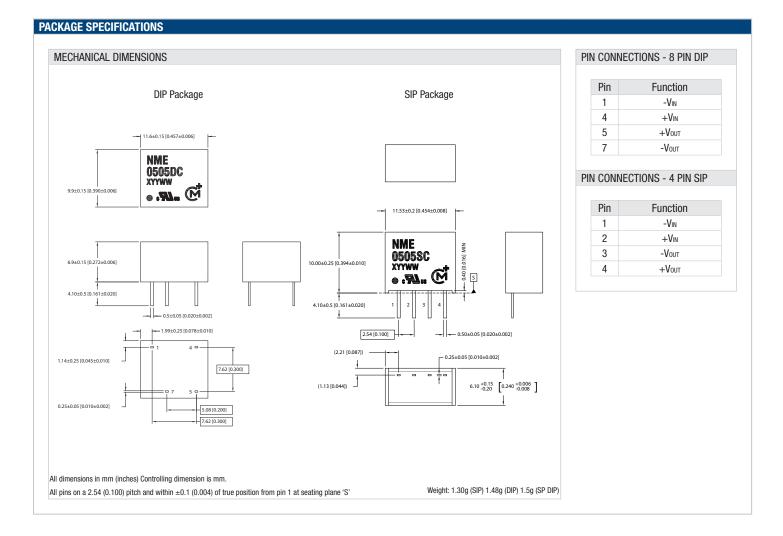
EMC FILTERING AND SPECTRA	
NME0524XC	NME0505XPC
	80 70 60 50 40 40 40 40 40 40 40 40 40 4
NME1205XC	NME1209XC
NME1212XC	NME1215XC



EMC FILTERING AND SPECTRA	
NME1515SC	NME2405XC
NME2409XC	NME2412XC
NINLZAUSAU	NINL2412AU
NME2415XC	

muRata Ps Murata Power Solutions

NME Series





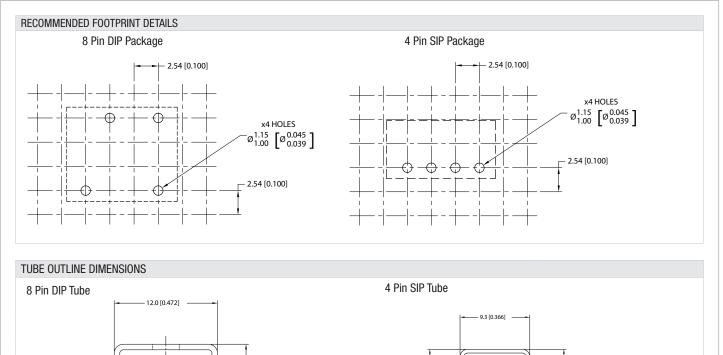
14.5 [0.571]

5.05 [0.199]

NME Series

Isolated 1W Single Output DC/DC Converters

PACKAGE SPECIFICATIONS (continued)



18.0 [0.709]

--- 5.0 [0.197]

Murata Power Solutions, Inc. 11 Cabot Boulevard, Mansfield, MA 02048-1151 U.S.A. ISO 9001 and 14001 REGISTERED

Unless otherwise specified all dimensions in mm [inches] ±0.55mm [0.022].

Tube Length (8 Pin DIP) : 520mm [20.472] ±2.0 [0.079].

Tube Length (4 Pin SIP) : 520mm [20.472] ±2.0 [0.079].



This product is subject to the following <u>operating requirements</u> and the <u>Life and Safety Critical Application Sales Policy</u>: Refer to: <u>http://www.murata-ps.com/requirements/</u>

12.43 [0.489]

Murata Power Solutions, Inc. makes no representation that the use of its products in the circuits described herein, or the use of other technical information contained herein, will not infringe upon existing or future patent rights. The descriptions contained herein do not imply the granting of licenses to make, use, or sell equipment constructed in accordance therewith. Specifications are subject to change without notice. © 2016 Murata Power Solutions, Inc.

5.07±1.10[0.200±0.04]

Tube Quantity : 35