# imall

Chipsmall Limited consists of a professional team with an average of over 10 year of expertise in the distribution of electronic components. Based in Hongkong, we have already established firm and mutual-benefit business relationships with customers from, Europe, America and south Asia, supplying obsolete and hard-to-find components to meet their specific needs.

With the principle of "Quality Parts, Customers Priority, Honest Operation, and Considerate Service", our business mainly focus on the distribution of electronic components. Line cards we deal with include Microchip, ALPS, ROHM, Xilinx, Pulse, ON, Everlight and Freescale. Main products comprise IC, Modules, Potentiometer, IC Socket, Relay, Connector. Our parts cover such applications as commercial, industrial, and automotives areas.

We are looking forward to setting up business relationship with you and hope to provide you with the best service and solution. Let us make a better world for our industry!



# Contact us

Tel: +86-755-8981 8866 Fax: +86-755-8427 6832 Email & Skype: info@chipsmall.com Web: www.chipsmall.com Address: A1208, Overseas Decoration Building, #122 Zhenhua RD., Futian, Shenzhen, China





# NPI-19 Series Medium Pressure Sensors



#### **Applications**

- Process control systems
- Hydraulic systems and valves
- Biomedical instruments
- Refrigeration and HVAC controls
- Appliances and consumer electronics
- Ship and marine systems
- Aircraft and avionic systems

#### **Features**

- Solid state, high reliability
- 316L stainless steel, ISO sensor design
- ±0.5% static accuracy
- Temperature compensated 32°F to 158°F (0°C to 70°C)
- High sensitivity, 100 mV FSO with 1.0 mA excitation
- Linearity 0.1% FSO typical
- Four standard ranges: 0 to 15 psig (0 to 1 bar), 0 to 250 psig (0 to 17 bar) available in gauge or absolute
- Voltage driven ranges: 15, 30, 50, 100, 200 and 300 psi (1, 2, 3, 7, 14 and 20 bar) gauge and absolute
- Standard configurations include:
  - 1/2 in-20 UNF threaded male port with 1.0 in (25 mm) flange
  - 0.74 in (18.8 mm) diameter x 0.28 in (7 mm) long cylinder with o-ring seals
  - \_ 1/4 in-18 NPT male port with 7/8 in (22 mm) flange
  - \_ 1/8 in-27 NPT male port with 7/8 in (22 mm) flange
- Custom configurations and other pressure ranges available. Please consult the factory.

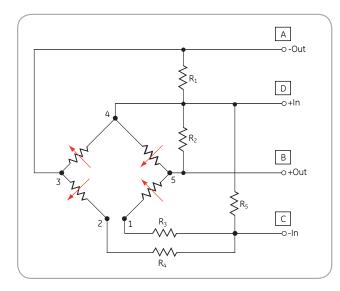
# Amphenol Advanced Sensors

## **NPI-19 Series Specifications**

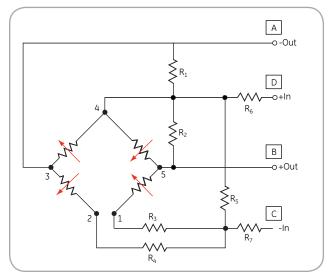
#### Current Driven Medium Pressure, Media Isolated Pressure Sensor

The NovaSensor NPI Series incorporates state-ofthe-art IsoSensor technology, which gives the OEM user the best in price and performance. They are designed to operate in hostile environments and yet give the outstanding sensitivity, linearity, and hysteresis of a silicon sensor. The piezoresistive sensor chip is housed in a fluid filled cylindrical cavity and isolated from measured media by a stainless steel diaphragm and body. As with all NovaSensor silicon sensors, the NPI Series employs SenStable<sup>®</sup> processing technology, providing excellent output stability. The modular design allows for a variety of pressure port modules, which are hermetically welded to the sensor header module. Standard types A, B, H, and J are shown inside.

For compensation of temperature effects, a complete resistor network is supplied on a hybrid ceramic substrate. The IsoSensor design minimizes temperature errors to provide a maximum offset error of 0.75% FSO over the 32°F to 158°F (0°C to 70°C) compensated range.



NPI-19 Series Constant Current schematic diagram



NPI-19 Series Constant Voltage schematic diagram

# **NPI-19 Series Specifications**

Parameter	Value Notes				
General <sup>(8)</sup>					
Pressure Range NPI 19	0 to 100 kPa 0 to 200 kPa 0 to 700 kPa 0 to 1700 kPa	0 to 15 psi (0 to 1 bar) 0 to 30 psi (0 to 2.07 bar) 0 to 100 psi (0 to 6.89 bar) 0 to 250 psi (0 to 17.24 bar)			
NPI-19VC	0 to 103.4 kPa 0 to 206.8 kPa 0 to 344.7 kPa 0 to 689.4 kPa 0 to 1379 kPa 0 to 2068 kPa	0 to 15 psi (0 to 1 bar) 0 to 30 psi (0 to 2.07 bar) 0 to 50 psi (0 to 3.44 bar) 0 to 100 psi (0 to 6.89 bar) 0 to 200 psi (0 to 14 bar) 0 to 300 psi (0 to 21 bar)			
Maximum Overpressure	2x	rated pressure			
Electrical @ 77°F (25°C)	unless otherwise stated				
Input Excitation NPI-19 NPI-19VC Insulation Resistance Input Impedance NPI-19 NPI-19VC Output Impedance Bridge Impedance	<ol> <li>1.0 mA</li> <li>10 VDC</li> <li>10<sup>8</sup> Ω</li> <li>4,000 Ω</li> <li>4,000 Ω</li> <li>5,000 Ω</li> <li>5,000 Ω</li> </ol>	1.5mA maximum 1.5 VDC maximum @50 VDC ± 20% ± 20% ± 20%			
Environmental					
Temperature Range Operating <sup>(6)</sup> Compensation Shock Life (Dynamic Pressure Cycle)	-40°F to 257°F 32°F to 158°F 10 gRMs 100 g 1 x 10 <sup>6</sup> Cycles	(-40°C to 125°C) (0°C to 70°C) 20 to 2000 Hz 11 milliseconds			
Mechanical					
Weight	0.02 lb (10 g) 0.1 lb (45 g)	NPI-19A-XXX NPI-19B/H/J-XXX			
Media Compatibility	All corrosive media compatible with 316 L stainless steel				
Case and Diaphragm Material	316L stainless steel				
Recommended O-Ring Type A Type B	0.66 in x 0.039 (16.76 mm x 1 mm) diameter 2-013 per ISO 3601/1				

Parameter	Units	Min.	Typical	Max.	Notes		
Performance Parameters <sup>(5)</sup> Compensated <sup>(1)</sup>							
Offset	mV	-2	1	2	mV		
FSO Output NPI-19 NPI-19VC	mV mV	70 99	100 100	130 101	2 2		
Linearity	%FSO	-0.25	0.1	0.25	3		
Hysteresis and Repeatability	%FSO	-0.05	0.01	0.05			
Thermal Accuracy of Offset							
NPI-19 NPI-19VC	%FSO %FSO	-0.75 -1.0	0.2 0.2	0.75 1.0	4 4		
Thermal Accuracy of FSO							
	%FSO	-0.75	02	0.75	4		
Thermal Hysteresis							
	%FSO	-0.2	0.1	0.2	5		
Short-Term Stability of Offset	μ٧/٧				6		
Short-Term Stability of FSO	μV/V		5		6		
Long-Term Stability of Offset	%FSO		0.1		7		
Long-Term Stability of FSO	%FSO		0.1		7		

1. Performance with offset, thermal accuracy of offset, and thermal accuracy of FSO compensation resistors.

2. FSO with 1.0 mA input excitation, 10 VDC for NPI-19VC.

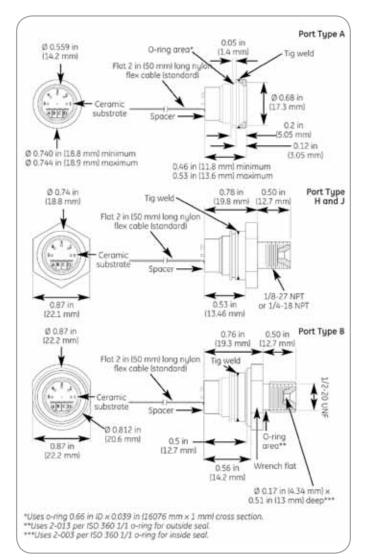
3. Linearity by best fit straight line.

4. 2°F to 158°F (0°C to 70°C) with reference to 77°F (25°C).

5. 32°F to 158°F (0 to 70°C), by design.

- Normalized offset/bridge voltage 100 hours, typical value, not tested in production.
- 7. 1 year, typical value, not tested in production.
- 8. Consult factory for vacuum applications.

# **NPI-19 Series Specifications**



#### NPI-19 Series dimensions

### Ordering Information

#### NPI-19 NovaSensor Pressure Type (ISO Sensor)

	Code	Pressure Port Type				
	А	No port, o-ring seal				
	В	1/2-20 UNF				
	Н	1/4-18 NPT				
	J	1/8-27	8-27 NPT			
		<b>Code</b> 101	<b>Pressu</b> 100 kPa			
		201	200 kPa, 1 mA		nA	
		701	700 kPa, 1 mA		nA	
		172	1700 kPa, 1mA			
		015	015 psi (1 bar), 10 V			
		030	30 psi (2.07 bar), 10 V			
		050	50 psi (3.44 bar), 10 V			
		100	100 psi (6.89 bar), 10 V			
		200	200 psi (14 bar), 10 V			
		300	300 psi (21 bar), 10 V		oar), 10 V	
			Code Description		scription	
			А	Abs	solute	
			G	Ga	lge	
			1	Co	de Voltage	
				H V	Constant Current Supply (1.0 mA) Constant Voltage Supply (10 VDC)	
ļ			ļ	ļ		
NPI-19 -					_ Typical model number	

# **Amphenol** Advanced Sensors

#### www.amphenol-sensors.com

© 2015 Amphenol Corporation. All Rights Reserved. Specifications are subject to change without notice. Other company names and product names used in this document are the registered trademarks or trademarks of their respective owners.