

Chipsmall Limited consists of a professional team with an average of over 10 year of expertise in the distribution of electronic components. Based in Hongkong, we have already established firm and mutual-benefit business relationships with customers from, Europe, America and south Asia, supplying obsolete and hard-to-find components to meet their specific needs.

With the principle of "Quality Parts, Customers Priority, Honest Operation, and Considerate Service", our business mainly focus on the distribution of electronic components. Line cards we deal with include Microchip, ALPS, ROHM, Xilinx, Pulse, ON, Everlight and Freescale. Main products comprise IC, Modules, Potentiometer, IC Socket, Relay, Connector. Our parts cover such applications as commercial, industrial, and automotives areas.

We are looking forward to setting up business relationship with you and hope to provide you with the best service and solution. Let us make a better world for our industry!



Contact us

Tel: +86-755-8981 8866 Fax: +86-755-8427 6832

Email & Skype: info@chipsmall.com Web: www.chipsmall.com

Address: A1208, Overseas Decoration Building, #122 Zhenhua RD., Futian, Shenzhen, China







OPB960, OPB970, OPB980, OPB990 Series

Features:

- Choice of logic and output driver circuits
- Choice of aperture size, covered or open
- Wire or PCB leads
- Choice of mounting features
- Direct TTL, LSTTL, CMOS Interface



Description:

The OPB960/ 970/ 980/ 990 series of non-contact Photologic[®] slotted optical switches provides flexibility in meeting application specific requirements for the design engineer.

Building from a standard housing with a 0.125" (3.18mm) wide slot, the user can specify output logic state, output driver circuit, aperture width, aperture surface and mounting tab locations. Furthermore, an option of wire or PCB leads allows electrical interface flexibility.

The device body is an opaque plastic which minimizes sensitivity to both visible and near-infrared external light sources which may impact operation. Aperture width choices provide different optical resolution for motion sensing. A covered aperture provides dust protection, while an open aperture provides maximum protection against external light sources.

Electrical operation is over a wide supply voltage range. LED emissions are near-infrared (850—940nm). Detector digital output logic choices of buffer or inverter with totem-pole or open-collector driver circuit simplify interface for various electrical requirements.

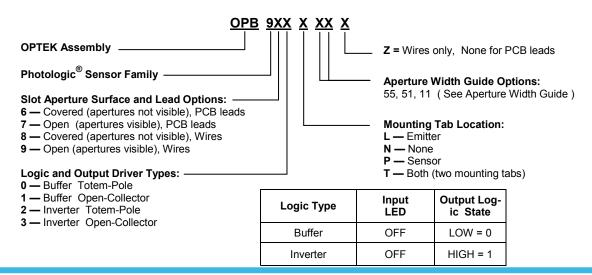
Custom electrical, wire and cabling services are available.

Contact your local representative or OPTEK for more information. Compliant to EU RoHS Directive 2002/95/EC

Applications:

- Speed and direction indication
- Rotary encoders
- Mechanical switch replacement
- Mechanical limit indication
- Printers Top of form, End of travel, Home position.
- Sliding Door Automotive and Lift gate applications

Part Number Guide

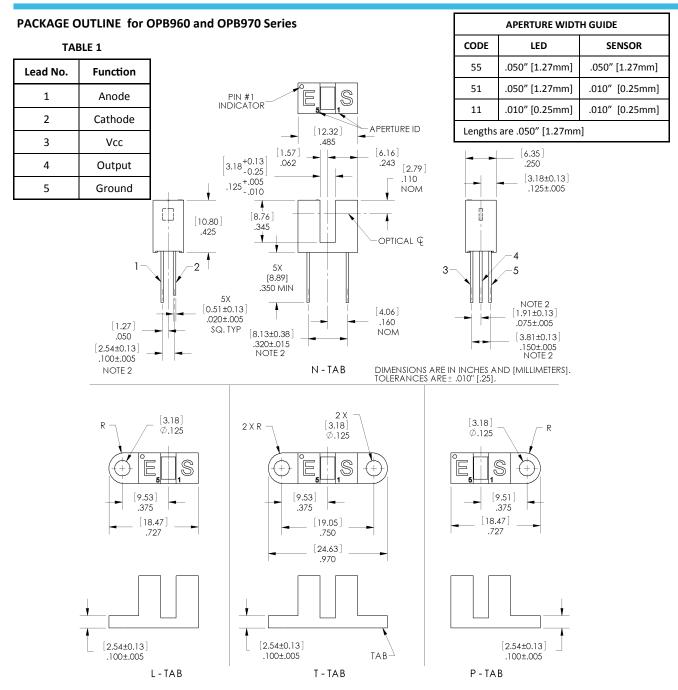


General Note

TT Electronics reserves the right to make changes in product specification without notice or liability. All information is subject to TT Electronics' own data and is considered accurate at time of going to print.



OPB960, OPB970, OPB980, OPB990 Series



Notes:

- RMA flux recommended. Duration can be extended to 10 seconds max.
- Feature controlled at body. (2)
- Highly activated water soluble fluxes may attack plastic. Recommend trial to verify application. (3)
- Maximum lead soldering temperature [1.6mm from case for 5 seconds with soldering iron] 260° C.
- (5) Cathode lead may be shorter.

considered accurate at time of going to print.

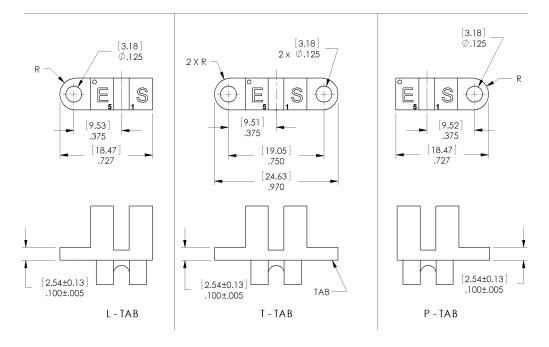
(6) Part number marking may be on any side.

Issue D 10/2016 Page 2



OPB960, OPB970, OPB980, OPB990 Series

PACKAGE OUTLINE for OPB980 and OPB990 Series **APERTURE WIDTH GUIDE** CODE LED **SENSOR TABLE 2** 55 .050" [1.27mm] .050" [1.27mm] Wire Color **Function** S 51 .050" [1.27mm] .010" [0.25mm] Red Anode .010" [0.25mm] .010" [0.25mm] APERTURE ID [12.32] Black Cathode .485 Lengths are .050" [1.27mm] [1.58] White Vcc .062 [6.16] 3.18^{+0.13} -0.25 [6.35] Blue Output .250 [2.79] [3.18±0.13] .125 +.005 Ground .110 Green .125±.005 -.010 NOM # [8.76] [10.80] .345 .425 1 OPTICAL G [4.83] .190 [609.6] 26 AWG UL RATED 24.0 MINН [4.83] [10.03] .395 DIMENSIONS ARE IN INCHES AND [MILLIMETERS]. TOLERANCES ARE \pm .010 [0.25] N - TAB



Notes:

- (7) Wire is 26AWG, UL Rated PVC insulation.
- (8) Ideal torque for bolt or screw 0,45 to 0,68 Nm (4 to 6 Lb-in).
- (9) When using a thread lock compound, ND Industries "ND Vibra-Tite" Formula 3" will avoid stress cracking plastic.
- (10) Plastic is soluble in chlorinated hydrocarbons and ketones. Methanol or isopropanol are recommended as cleaning agents.



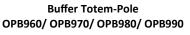
OPB960, OPB970, OPB980, OPB990 Series

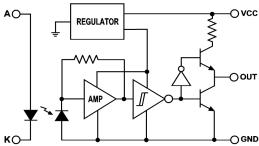
Absolute Maximum Ratings (T _A = 25° C unless otherwise noted)					
Storage Temperature Range	-40°C to +85° C				
Operating Temperature Range	-40°C to +70° C				
Input Diode (E)					
Input Diode Power Dissipation	100 mW ⁽¹¹⁾				
Input Diode Forward D.C. Current, T _A = 25°C	40 mA ⁽¹⁴⁾				
Input Diode Reverse D.C. Voltage, T _A = 25°C	2 V				
Sensor (S)					
Supply Voltage (V _{CC} to Ground)	18 V ⁽¹³⁾				
Output Photologic® Power Dissipation	200 mW ⁽¹²⁾				
Voltage at Output Lead (Open-Collector Output), T _A = 25°C	35V				
Short Circuit Output Current to Ground (Ios) 1 sec Max.	30 mA				

Notes:

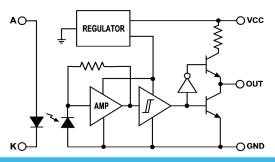
- (11) Derate linearly 2.22 mW / °C above 25° C.
- (12) Derate linearly 4.44 mW / °C above 25° C.
- (13) Prior to 2004 Vcc was limited to 5.5V maximum.
- (14) Do not connect input diode directly to a voltage source without an external current limiting resistor.

Block Diagram

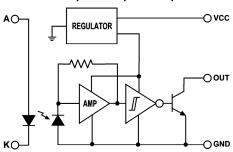




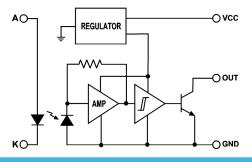
Inverter Totem-Pole OPB962/ OPB972/ OPB982/ OPB992



Buffer Open-Collector OPB961/ OPB971/ OPB981/ OPB991



Inverter Open-Collector OPB963/ OPB973/ OPB983/ OPB993





OPB960, OPB970, OPB980, OPB990 Series

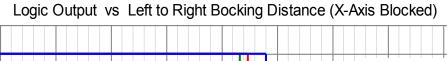
Electrical Characteristics (T _A = 25° C unless otherwise noted)							
SYMBOL	PARAMETER	MIN	TYP	MAX	UNITS	TEST CONDITIONS	
Input Diode (See OP140 / OP240 LED for additional information)							
V _F	Forward Voltage	-	-	1.70	V	I _F = 20 mA, T _A = 25° C	
I _R	Reverse Current	-	-	100	μΑ	V _R = 2.0 V, T _A = 25° C	
Coupled	(See OPL560 Detector for additional information)						
V _{cc}	Operating D.C. Supply Voltage	4.5	-	16	V		
I _{cc}	Supply Current	-	-	12	mA	V _{CC} = 4.5V to 16V	
V _{OL}	Low Level Output Voltage: Buffer Totem-Pole OPB960,OPB970 OPB980,OPB990 Buffer Open-Collector OPB961,OPB971 OPB981,OPB991	-	-	0.4	V	$V_{cc} = 4.5V$, $I_{OL} = 12.8mA$ $I_F = 0 mA^{(14)}$	
	Inverter Totem-Pole OPB962,OPB972 OPB982,OPB992 Inverter Open-Collector OPB963,OPB973 OPB983,OPB993					$V_{CC} = 4.5V$, $I_{OL} = 12.8$ mA $I_F = 15$ mA	
V _{OH}	High Level Output Voltage: Buffer Totem-Pole OPB960,OPB970 OPB980,OPB990	V _{CC} -2.1	-	-	V	V_{CC} = 4.5V to 16V, I_{OH} = 800 μ A I_F = 15 mA	
	Inverter Totem-Pole OPB962,OPB972 OPB982,OPB992					V_{CC} = 4.5V to 16V, I_{OH} = 800 μ A I_F = 0 mA $^{(14)}$	
І _{ОН}	High Level Output Current: Buffer Open-Collector OPB961,OPB971 OPB981,OPB991	-	-	100	μА	V_{CC} = 4.5V to 16V, V_{OH} = 30V I_F = 15 mA	
	Inverter Open-Collector OPB963,OPB973 OPB981,OPB991					V_{CC} = 4.5V to 16V, V_{OH} = 30V I_F = 0 mA $^{(14)}$	
I _F (+)	LED Positive-Going Threshold Current ⁽¹⁶⁾	-	-	15	mA	V _{CC} = 5.0V, T _A = 25° C	
I _F (+) / I _F (-)	Hysteresis Ratio	-	1.5	-	-	V _{CC} = 5.0V	
t _R , t _F	Output Rise Time, Output Fall Time	-	70	-	ns	V_{CC} = 5.0V, $I_{F peak}$ = 15 mA, T_A = 25° C 100 kHz square wave, C = 10pF max.	
t _{PLH} , t _{PHL}	Propagation Delay Time Low to High, High to Low	-	5.0	-	μs	$R_L = 360 \Omega$ to GND (Totem-Pole) $R_L = 1K\Omega$ pull-up (Open-Collector)	

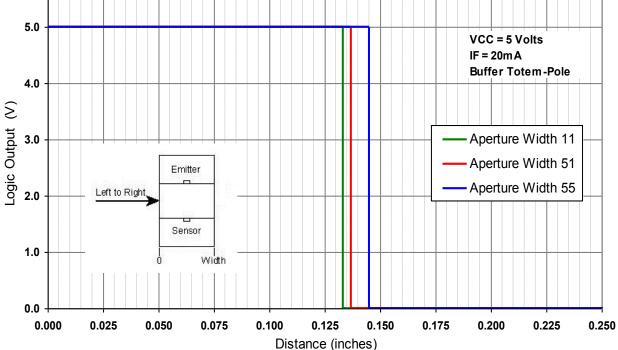
Notes:

- 14) Normal application would be with light source blocked, simulated by $I_F = 0$ mA.
- 15) All parameters are tested using pulse techniques.
- 16) An increasing current applied to the LED which causes the output logic state to change. For proper application IF(+), LED current, should be more than the stated maximum.



OPB960, OPB970, OPB980, OPB990 Series





Logic Output vs Top to Bottom Bocking Distance (Y-Axis Blocked)

