

Chipsmall Limited consists of a professional team with an average of over 10 year of expertise in the distribution of electronic components. Based in Hongkong, we have already established firm and mutual-benefit business relationships with customers from, Europe, America and south Asia, supplying obsolete and hard-to-find components to meet their specific needs.

With the principle of "Quality Parts, Customers Priority, Honest Operation, and Considerate Service", our business mainly focus on the distribution of electronic components. Line cards we deal with include Microchip, ALPS, ROHM, Xilinx, Pulse, ON, Everlight and Freescale. Main products comprise IC, Modules, Potentiometer, IC Socket, Relay, Connector. Our parts cover such applications as commercial, industrial, and automotives areas.

We are looking forward to setting up business relationship with you and hope to provide you with the best service and solution. Let us make a better world for our industry!



# Contact us

Tel: +86-755-8981 8866 Fax: +86-755-8427 6832

Email & Skype: info@chipsmall.com Web: www.chipsmall.com

Address: A1208, Overseas Decoration Building, #122 Zhenhua RD., Futian, Shenzhen, China







# Vertical Cavity Surface Emitting Laser in FC Optical Sub-Assembly





### Features:

- 850 nm VCSEL technology
- High thermal stability
- Up to 2.5 Gbps
- Recommended for multimode fiber applications
- Microbead lens
- Pin out and attenuation options available upon request
- · Burned in for communication level reliability
- High optical coupling to MM fiber
- ST style receptacle



## **Description:**

The OPV314AT and OPV314BT are high performance 850nm VCSEL packaged for high speed communication links. OPV314AT and OPV314BT combines all the performance advantages of a VCSEL with the addition of a power monitor diode for precise control of optical power. The OPV314YAT and OPV314YBT are identical electrically and optically and differ only in pin out. Refer to mechanical drawings for details. This product's combination of features including high speed, high output power and concentric beam makes it an ideal transmitter for integration into all types of data communications equipment.

# **Applications:**

- Fiber channel
- Gigabit Ethernet
- ATM
- VSR (very short reach)
- Intra-system links applications
- Optical backplane interconnects

# Absolute Maximum Ratings (T<sub>A</sub> = 25° C unless otherwise noted)

Storage Temperature	-40° C to +125° C
Operating Temperature	0° C to +85° C
Soldering Lead Temperature	260° C for 10 Seconds
Maximum Forward Peak Current, Continuous	12 mA
Maximum Reverse Voltage	5 V
Maximum Forward Current, pulsed 1µs P.W., 10% D.C.)	48mA



Additional laser safety information can be found on the Optek website. See application #221. Classification is not marked on the device due to space limitations. See package outline for centerline of optical radiance. Operating devices beyond maximum rating may cause devices to exceed rated classification



# Vertical Cavity Surface Emitting Laser in FC Optical Sub-Assembly





# **Electrical Specifications**

SYMBOL	PARAMETER	MIN	TYP	MAX	UNITS	TEST CONDITIONS
P <sub>T50</sub>	Total coupled power OPV314AT, OPV314YAT 50/125 μm fiber OPV314YBT	600			μW	I <sub>F</sub> = 7 mA
		400			μW	I <sub>F</sub> = 7 mA
I <sub>TH</sub>	Threshold current			3.0	mA	Note 1
V <sub>F</sub>	Forward voltage	1.6		2.2	V	I <sub>F</sub> = 7 mA
I <sub>R</sub>	Reverse current			100	nA	V <sub>R</sub> = 5 V
$R_{S}$	Series resistance	20		55	Ohms	Note 2
η	Slope efficiency OPV314AT, OPV314YAT OPV314YBT	60			μW/mA	Note 3
		40			μW/mA	
I <sub>RPD</sub>	Reverse current, photodiode			30	nA	V <sub>R</sub> = 40 V
I <sub>M</sub>	Monitor current				μΑ	I <sub>F</sub> = 7 mA, V <sub>R</sub> = 5 V
λ	Wavelength	840		860	Nm	
Δλ	Optical bandwidth			0.85	Nm	
t <sub>r</sub>	Rise time		90		Ps	20 to 80%
t <sub>f</sub>	Fall time		120		Ps	80 to 20%
$N_{RI}$	Relatively intensity noise		-123		Db/Hz	
Δη/ΔΤ	Temp coefficient of slope efficiency		-0.4		%/°C	0° - 70°C
$\Delta I_{TH}$	Temp variance of threshold current		±1.0		mA	0° - 70°C
Δλ/ΔΤ	Temp coefficient of wavelength		0.06		Nm/°C	0° - 70°C
$\Delta V_f/\Delta T$	Temperature coefficient for V <sub>F</sub>		-2.5		Mv/°C	

### NOTES:

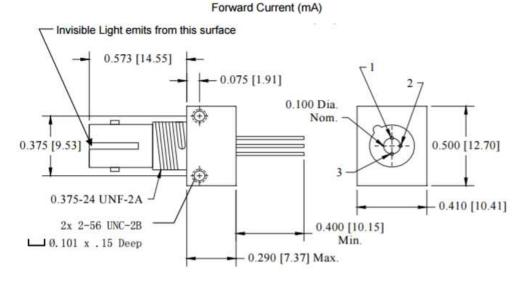
- (1) Threshold Current is based on the two line intersection method specified in Telcordia GR-468-Core. Line 1 from 4 mA to 6 mA. Line 2 from 0 mA to 0.5 mA.
- (2) Series Resistance is the slope of the Voltage-Current line from 5 to 8 mA.
- (3) Slope efficiency, is the slope of the best fit LI line from 5 mA to 8 mA using no larger than .25 mA test interval points. Measured with a 50/125 µm fiber.
- (4) Linearity—Using data points taken for slope efficiency above, data L/delta I shall be calculated for each adjacent pair of points.

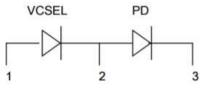
# Vertical Cavity Surface Emitting Laser in FC Optical Sub-Assembly



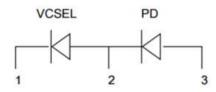
OPV314AT, OPV314YAT, OPV314YBT

# Normalized Output Power vs. Forward 2.0 1.8 1.6 1.4 1.0 0.8 0.6 0.4 0.2 0.0 0 1 2 3 4 5 6 7 8 9 10 11 12





OPV314AT, OPV314BT					
Pin	Connection				
1	VCSEL Anode				
2	VCSEL Cathode/PD Anode				
3	PD Cathode				



OPV314YAT, OPV314YBT					
Pin	Connection				
1	VCSEL Cathode				
2	VCSEL Anode/PD Cathode				
3	PD Anode				

OPTEK reserves the right to make changes at any time in order to improve design and to supply the best product possible.