mail

Chipsmall Limited consists of a professional team with an average of over 10 year of expertise in the distribution of electronic components. Based in Hongkong, we have already established firm and mutual-benefit business relationships with customers from, Europe, America and south Asia, supplying obsolete and hard-to-find components to meet their specific needs.

With the principle of "Quality Parts, Customers Priority, Honest Operation, and Considerate Service", our business mainly focus on the distribution of electronic components. Line cards we deal with include Microchip, ALPS, ROHM, Xilinx, Pulse, ON, Everlight and Freescale. Main products comprise IC, Modules, Potentiometer, IC Socket, Relay, Connector. Our parts cover such applications as commercial, industrial, and automotives areas.

We are looking forward to setting up business relationship with you and hope to provide you with the best service and solution. Let us make a better world for our industry!



Contact us

Tel: +86-755-8981 8866 Fax: +86-755-8427 6832 Email & Skype: info@chipsmall.com Web: www.chipsmall.com Address: A1208, Overseas Decoration Building, #122 Zhenhua RD., Futian, Shenzhen, China



	REVISIONS							
REV	DESCRIPTION	DATE	ISSUED BY					
-	ISSUE 1		/					
А	REVISIED OPERATING TEMP ON PAGE 4.	07/02/02	RJ					
	OVP FOR 48V ON PAGE 2.							
	REMOTE ON/OFF ON PAGE 2.							
В	CHANGED CN4 ON PAGE 5	07/12/02	RJ					
С	CHANGED D (MODELS – H & J ON PAGE 4	11/20/03	JC					
D	REVISED NOTE D. FOR -H &J: SWITCHED WITH & WITHOUT COVER	06/26/06	YS					
	TEMPS							

FILE NAME: CAD1:MSWORD:PA211242.DOC	SCALE: NONE	REV: D	SH 1 OF 7			
TITLE: OVS-U (UNIVERSAL INPUT) SERIES SPECIFICATION	DOCUMENT NUM	BER: P-A2-112 4	2			
TAMURA CORPORATION OF AMERICA	PREPARED BY:	K. BRENNAN	06/26/06			
43352 BUSINESS PARK DRIVE • TEMECULA • CA • 92590	ENGINEERING:	M. PITCHAI	06/26/06			
TEL: (951) 699-1270 • FAX: 9516769482	APPROVED:	Y. SEKIGUCHI	06/26/06			
PROPRIETARY NOTICE: THIS DRAWING PRINT OR DOCUMENT AND SUBJECT MATTER DISCLOSED HEREIN ARE PROPRIETARY ITEMS TO WHICH TAMURA RETAINS THE EXCLUSIVE RIGHT OF DISSEMINATION, REPRODUCTION, MANUFACTURE AND SALE. THIS DRAWING, PRINT OR DOCUMENT IS SUBMITTED IN CONFIDENCE FOR CONSIDERATION BY THE RECIPIENT ALONE UNLESS PERMISSION FOR FURTHER DISCLOSURE IS EXPRESSLY GRANTED IN WRITING.						

A. Electrical Specifications(1) AC Input Voltage Rating	AC100 - 230V, 50/60Hz (47 - 63Hz) AC90 - 264VE Series AC90 - 132VAC / AC180 - 264VF to J Series (Automatic voltage selection)
DC Input Voltage Range	DC115 - 372VE Series DC230 - 372VF to J Series with JW1 open
(2) Input Surge Current	35A MAX for E Series at nominal line (115/230V) cold start 30A MAX for F to J Series at nominal line (115/230V) cold start
(3) DC Output Adjustment Range	± 10% MIN 24V output: 22.8V to 29.2V
(4) Line Regulation	± 0.5% MAX under specified input range
(5) Load Regulation	$\pm 0.5\%$ MAX from no load to full rated load
(6) Output Ripple and Noise	3/5 - 15V output75mVp-p MAX24V output120mVp-p MAX28, 48V output240mVp-p MAX
(7) Hold-up Time	20msec MIN under nominal line and rated load
(8) Output Transient Response	1msec MAX over ±2% of rated voltage under 50 - 100% load change
(9) Output Voltage Rise Time	100msec MAX, from 10% to 90% of rated output voltage
(10) Efficiency	70% MIN at nominal line and rated load
(11) Overload Protection	120% TYP of rated load, fold-back limiting type
(12) OverVoltage Protection	3V output 3.8 - 4.6V 5V output 5.7 - 6.7V 12V output 14.25 - 15.75V 15V output 17.25 - 18.75V 24/28V output 31.0 - 34.5V 48V output 54.0 - 62.0V
(13) Leakage Current	0.75mA rms MAX
(14) Overshoot	No overshoot during turn ON/OFF
(15) Output Voltage Stability	± 0.1% MAX for 8 hours after 20 minute warm-up
(16) Temperature Coefficient	±0.03% per deg. C MAX
(17) Remote/Local Sensing	Built-in
(18) Remote ON/OFF Control	Built-in F, G, H and J Series, 300uA MIN < 1V for inhibit, > 4.5V (or open) for ON

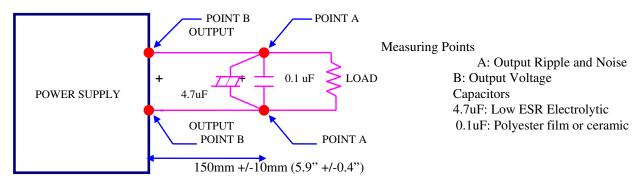
FILE NAME: CAD1:MSWORD:PA211242.DOC	SCALE: NONE	REV: D	DATE: 06/26/06	SH 2 OF 7
TAMURA CORPORATION OF AMERICA	TITLE: OVS-U (UNIVE	ERSAL INP	UT) SERIES	
43352 BUSINESS PARK DRIVE • TEMECULA • CA • 92590 TEL: (951) 699-1270 • FAX: 9516769482	DOCUMENT NUMBE		-11242	

19) AC Po	ower Fail Signal	Built-in on 5V output mod Power Good Logic "0" Power Fail Logic "1", 5n			5%				
20) Curren	nt Sharing	Current sharing capability	available by using	able by using CS terminal and external circuit					
21) Surge	Voltage Test	Meets IEEE587 C62.41 tes	st method with no	damage to power su	ipply				
22) Withs	tand Voltage	AC 3KV (Input - Output),	AC 1.5KV (Input	- Chassis ground)					
23) Insula	tion Resistance	50Mohm MIN DC500V (I	nput - Output)						
24) Part N Model	umber Description No. O	<u>vs</u> - <u>DDD</u> - <u>U</u>	J 🗖						
Series 1			U: N	No cover (Standard) With cover (Option					
Output	voltage		Case	e size					
]	CASE SIZE	MODEL	VOLTS	AMPS					
		OVS-5E-UC	5	0-10					
	Е	OVS-12E-UC OVS-15E-UC	12 15	0-5 0-4					
	L	OVS-24E-UC	24	0-2.5					
		OVS-48E-UC	48	0-1.2					
[OVS-5F-UC	3.2 *	2-20 *					
			5 *	0-20 *					
	F	OVS-12F-UC OVS-15F-UC	12 15	0-10 0-8					
	Г	OVS-24F-UC	13 24 *	0-8 *					
		0,0211,00	28 *	0-3.8 *					
		OVS-48F-UC	48	0-2.3					
		OVS-5G-UC	3.2 *	3-30 *					
			5 *	0-30 *					
	G	OVS-12G-UC OVS-15G-UC	12 15	0-15 0-12					
	0	OVS-24G-UC	24 *	0-8 *					
			28 *	0-6 *					
		OVS-48G-UC	48	0-3.7					
		OVS-5H-UC	3.2 *	4.5-45 *					
		OVS-12H-UC	5 * 12	0-45 * 0-22					
	Н	OVS-15H-UC	12	0-18					
		OVS-24H-UC	24 *	0-12 *					
			28 *	0-9.2 *					
-		OVS-48H-UC OVS-5J-UC	48 3.2 *	0-5.5 6-60 *					
		012-21-00	3.2 * 5 *	6-60 * 0-60 *					
		OVS-12J-UC	12	0-30					
	J	OVS-15J-UC	15	0-25					
		OVS-24J-UC	24 * 28 *	0-16 *					
		OVS-48J-UC	28 * 48	0-12.2 * 0-7.3					
L		* INDICATES A DUAL RATI		57.5					
FILE NAM	E: CAD1:MSWOR	D:PA211242.DOC	SCALE: NC	DNE REV: D	DATE: 06/26/06	SH 3 OF 7			
TAMU	RA CORPO	RATION OF AMERIK	TITLE:	(INIVEDCAT IN	DITT) SEDIES				
		RIVE • TEMECULA • CA • 925	0150	(UNIVERSAL IN T NUMBER:	fui) sekies				
43332 B		270 • FAX: 9516769482	550 DOCOMEN		2-11242				

Note 1. Output ripple and noise to be measured with a 4.7uF +0.1 uF film or ceramic capacitor measured at points A as shown below.

Note 2. Output voltage to be measured at output terminals, Points B as shown below.

- Note 3. OVS-5*-U has a dual rating of 3.2V and 5V. The unit is shipped from the factory set to 5V. To obtain 3.2V, the unit must be modified according to the instructions.
- Note 4. OVS-24*-U has a dual rating of 24V and 28V. The unit is shipped from the factory set to 24V. To obtain 28V, customer must readjust the output voltage potentiometer.



B. Safety

Meets UL1950, C22.2 No. 234, EN60950, VDE0805

C. EMI

Meets FCC20780 Part 15J Class B	E, F Series
Class A	G, H, J Series
VDE 0871 Class B	E, F Series
Class A	G, H, J Series
VCC1 Class 2	E, F Series
Class 1	G, H, J Series
Note 1. Models OVS-48E-UC and -48F-	UC meet Class A for FCC and VDE and meet Class 1 with VCC1

D. Environmental

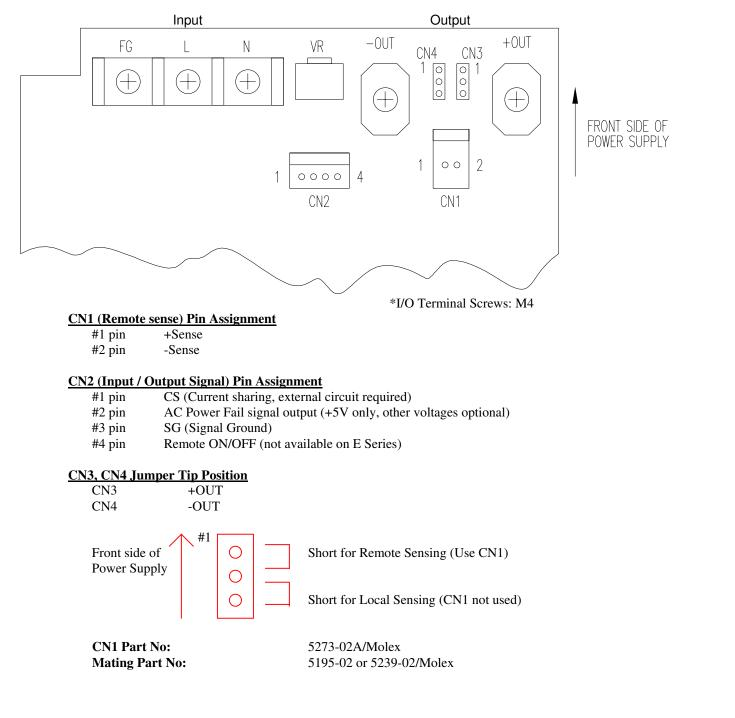
D. Environmental	
(1) Operating Temperature	MODELS – E, F & G:
	0 to +40 deg. C with cover, 0 to +50 deg. C without cover*
	In either case, the temperature at the center portion on the side of the
	chassis should be +60 deg. C MAX.
	For operation above +40 with cover (+50 deg. C without cover) derate
	linearly to 50% load at +55 deg. C with cover (+65 deg. C without cover).
	In either case, the temperature at the center portion on the side of the chassis
	should be +70 deg. C MAX.
	* Ambient temperature to be measured at 1" above the main transformer.
	MODELS –H & J:
	0 to +40 deg. C with cover, 0 to +50 deg. C without cover*
	In either case, the temperature at the center portion on the side of the
	chassis should be +60 deg. C MAX.
	For operation above +40 deg. C without cover (+50 deg. C with cover)
	derate linearly to 50% load at +55 deg. C without cover (+65 deg. C with cover).
	In either case, the temperature at the center portion on the side of the chassis
	should be +70 deg. C MAX.
	*Ambient temperature to be measured at 1" above the main transformer
(2) Storage Temperature	-20 to +85 deg. C

FILE NAME: CAD1:MSWORD:PA211242.DOC		DATE: 06/26/06	SH 4 OF 7	
TAMURA CORPORATION OF AMERICA	TITLE: OVS-U (UNIVERSAL OUTPUT) SERIES			
43352 BUSINESS PARK DRIVE • TEMECULA • CA • 92590 TEL: (951) 699-1270 • FAX: 9516769482	DOCUMENT NUM	BER: P-A2-1	1242	

- (3) Operating Humidity 10 90% RH, non condensing
- (4) Storage Humidity 10 95%, non condensing
- (5) Vibration 10 55Hz, 2G (All axis, 1 hour)
- (6) Shock 20msec, 20G (All axis, 3X ea.)
- E. Power Factor Correction

Use Tamura Part Number PFC-500 as an external active filter power supply for OVS-E through J Series

F. Input and Output terminals



FILE NAME: CAD1:MSWORD:PA2112421.DOC	SCALE: NONE REV: D DATE: 06/26/06 SH 5 OF 7				
TAMURA CORPORATION OF AMERICA	TITLE: OVS-U (UNIVERS	SAL OUT	PUT) SERIES SPECI	FICATION	
43352 BUSINESS PARK DRIVE • TEMECULA • CA • 92590 TEL: (951) 699-1270 • FAX: 9516769482	DOCUMENT NUMBE	ER: P-A2-	11242		

CN2 Part No:	5045-03A/MolexE Series
	5045-04A/MolexF through J Series
Mating Part No:	5102-03 or 5051-03/Molex E Series
	5012-04 or 5051-04/MolexF through J Series
CN3, 4 Part No:	5548-03A/Molex
Tip Part No:	90059-0013/Molex

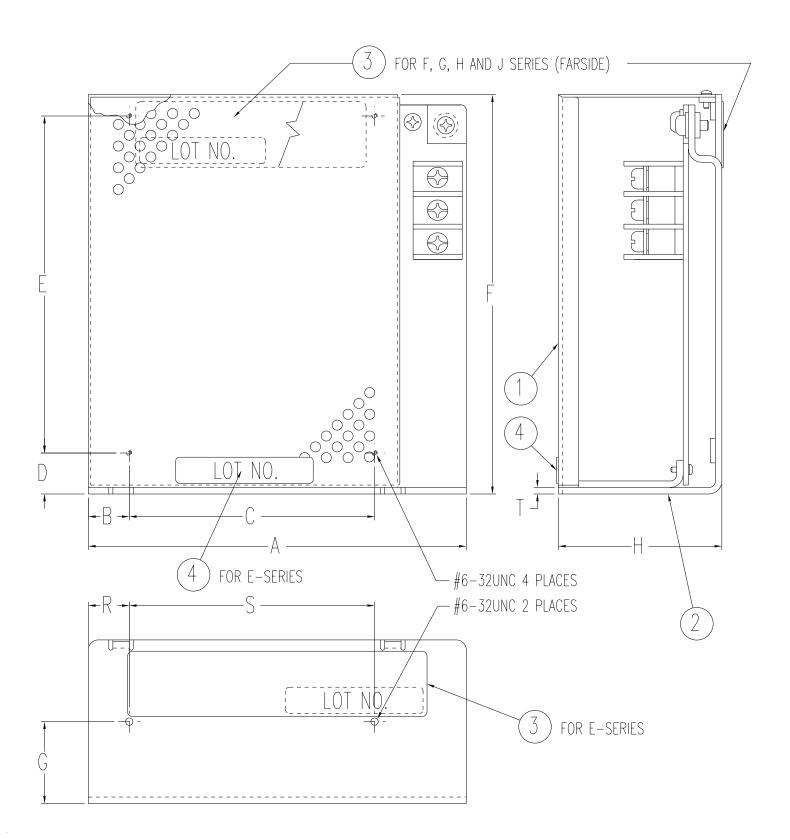
G. Mechanical Specifications dimensions shown in mm (inches). See sheet 7 for drawing representations

MODEL	А	В	С	D	Е	F	G	Н	R	S	Т
OVS-E	117.3	12.7	76.29	12.7	104.6	124	25.4	50.8	12.7	76.2	2.00
073-12	(4.62)	(0.50)	(3.00)	(0.50)	(4.12)	(4.88)	(1.00)	(2.00)	(0.50)	(3.00)	(0.079)
OVS-F	180.3	38.1	114.3	12.7	104.6	124	30.2	60.2	38.1	114.3	2.00
0 \$ 3-1	(7.10)	(1.50)	(4.50)	(0.50)	(4.12)	(4.88)	(1.19)	(2.37)	(1.50)	(4.50)	(0.079)
OVS-G	218.4	12.7	177.8	12.7	104.6	124	30.2	60.2	12.7	177.8	2.00
075-0	(8.60)	(0.50)	(7.00)	(0.50)	(4.12)	(4.88)	(1.19)	(2.37)	(0.50)	(7.00)	(0.079)
OVS-H	269.2	12.7	228.6	12.7	104.6	124	33.3	66.0	12.7	228.6	3.00
075-11	(10.60)	(0.50)	(9.00)	(0.50)	(4.12)	(4.88)	(1.31)	(2.60)	(0.50)	(9.00)	(0.116)
OVS-J	304.8	12.7	254	12.7	104.6	124	34.8	69.9	12.7	279.4	3.00
0 4 2-1	(12.00)	(0.50)	(10.00)	(0.50)	(4.12)	(4.88)	(1.37)	(2.75)	(0.50)	(11.00)	(0.118)
TOLERANCES	±1.016	±0.508	±0.254	±0.508	±0.254	±1.016	±0.508	±1.016	±0.508	±0.254	N/A
IULEKANCES	(±0.04)	(±0.02)	(±0.01)	(±0.02)	(±0.01)	(±0.04)	(±0.02)	(±0.04)	(±0.02)	(±0.01)	

Material List

ITEM #	PART NAME	QTY	MATERIAL
1	CHASSIS	1	ALUMINUM SHEET
2	COVER	1	ALUMINUM SHEET
3	LABEL	1	PAPER
4	LABEL	1	PAPER

FILE NAME: CAD1:MSWORD:PA211242.DOC	SCALE: NONE	REV: D	DATE: 06/26/06	SH 6 OF 7		
TAMURA CORPORATION OF AMERICA	TITLE: OVS-U (UNIVERSAL OUTPUT) SERIES					
43352 BUSINESS PARK DRIVE • TEMECULA • CA • 92590 TEL: (951) 699-1270 • FAX: 9516769482	DOCUMENT NUMBER: P-A2-11242					



FILE NAME: CAD1:MSWORD:PA211242.DOC	SCALE: NONE	REV: D	DATE: 06/26/06	SH 7 OF 7	
TAMURA CORPORATION OF AMERICA	TITLE: OVS-U (UNIVERSAL OUTPUT) SERIES SPECIFICATION				
43352 BUSINESS PARK DRIVE • TEMECULA • CA • 92590 TEL: (951) 699-1270 • FAX: 9516769482	DOCUMENT NUMBI	ER: P-A2-11 2	242		