

Chipsmall Limited consists of a professional team with an average of over 10 year of expertise in the distribution of electronic components. Based in Hongkong, we have already established firm and mutual-benefit business relationships with customers from, Europe, America and south Asia, supplying obsolete and hard-to-find components to meet their specific needs.

With the principle of "Quality Parts, Customers Priority, Honest Operation, and Considerate Service", our business mainly focus on the distribution of electronic components. Line cards we deal with include Microchip, ALPS, ROHM, Xilinx, Pulse, ON, Everlight and Freescale. Main products comprise IC, Modules, Potentiometer, IC Socket, Relay, Connector. Our parts cover such applications as commercial, industrial, and automotives areas.

We are looking forward to setting up business relationship with you and hope to provide you with the best service and solution. Let us make a better world for our industry!



Contact us

Tel: +86-755-8981 8866 Fax: +86-755-8427 6832

Email & Skype: info@chipsmall.com Web: www.chipsmall.com

Address: A1208, Overseas Decoration Building, #122 Zhenhua RD., Futian, Shenzhen, China







CATV Line Amplifiers/Power Inserters 3 kA SIDACtor® Device







This *SIDACtor* device is a 3000 A solid state protection device offered in a non-isolated TO-263 (D²) package. It protects equipment located in the severe surge environment of CATV (Community Antenna TV) systems and antenna locations.

Electrical Parameters

Part Number *	V _{DRM} Volts	V _S Volts	V _T Volts	I _{DRM} μAmps	l _S mAmps	I _T Amps **	I _H mAmps
P1500NEL	140	180	4	5	800	2.2/25	50
P1900NEL	140	220	4	5	800	2.2/25	50
P2300NEL	180	260	4	5	800	2.2/25	50

^{* &}quot;L" in part number indicates RoHS compliance. For non-RoHS compliant device, delete "L" from part number. For surge ratings, see table below.

General Notes:

- All measurements are made at an ambient temperature of 25 °C. IPP applies to -40 °C through +85 °C temperature range.
- IPP is a repetitive surge rating and is guaranteed for the life of the product.
- · Listed SIDACtor devices are bi-directional. All electrical parameters and surge ratings apply to forward and reverse polarities.
- V_{DRM} is measured at I_{DRM}.
- V_S is measured at 100 V/µs.
- Special voltage (V_S and V_{DRM}) and holding current (I_H) requirements are available upon request.

Surge Ratings in Amps

	I _{PP} 8x20 * 1.2x50 **	I _{TSM} 50 / 60 Hz	di/dt	
Series	Amps	Amps	Amps/µs	
E	3000	400	500	

^{*} Current waveform in µs

^{**} I_T is a free air rating; heat sink I_T rating is 25 A.

^{**} Voltage waveform in µs



Thermal Conditions

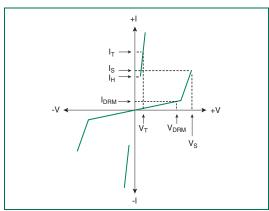
Package	Symbol	Parameter	Value	Unit
	TJ	Operating Junction Temperature Range	-40 to +150	°C
TO-263 D ² PAK Bino	T _S	T _S Storage Temperature Range		°C
Pin2	Tc	T _C Maximum Case Temperature		°C
Pin2	R _{θJC} ∗	Thermal Resistance: Junction to Case	1.7	°C/W
Pin1	$R_{\theta JA}$	Thermal Resistance: Junction to Ambient	56	°C/W

^{*} R_{0,IC} rating assumes the use of a heat sink and on state mode for extended time at 25 A, with average power dissipation of 29.125 W.

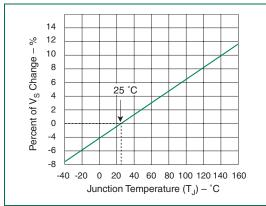
Capacitance Values

	pF		
Part Number	MIN	MAX	
P1500NEL	260	650	
P1900NEL	260	650	
P2300NEL	350	600	

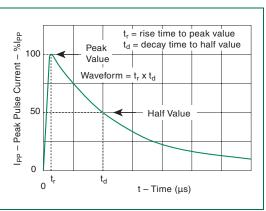
Note: Off-state capacitance (C_0) is measured at 1 MHz with a 2 V bias.



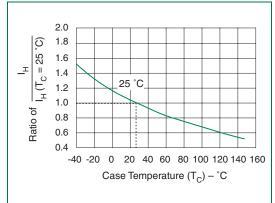
V-I Characteristics



Normalized V_S Change versus Junction Temperature



t_r x t_d Pulse Waveform



Normalized DC Holding Current versus Case Temperature