

Chipsmall Limited consists of a professional team with an average of over 10 year of expertise in the distribution of electronic components. Based in Hongkong, we have already established firm and mutual-benefit business relationships with customers from, Europe, America and south Asia, supplying obsolete and hard-to-find components to meet their specific needs.

With the principle of "Quality Parts, Customers Priority, Honest Operation, and Considerate Service", our business mainly focus on the distribution of electronic components. Line cards we deal with include Microchip, ALPS, ROHM, Xilinx, Pulse, ON, Everlight and Freescale. Main products comprise IC, Modules, Potentiometer, IC Socket, Relay, Connector. Our parts cover such applications as commercial, industrial, and automotives areas.

We are looking forward to setting up business relationship with you and hope to provide you with the best service and solution. Let us make a better world for our industry!



Contact us

Tel: +86-755-8981 8866 Fax: +86-755-8427 6832

Email & Skype: info@chipsmall.com Web: www.chipsmall.com

Address: A1208, Overseas Decoration Building, #122 Zhenhua RD., Futian, Shenzhen, China







Panel Actuators and Indicators Type PB Short-handle Selector Switches







- Self-hold or spring return
- Knob colour choice
- Two and three positions
- Illuminated version made by LED
- cULus and CE
- IEC/EN 60947-5-1, UL 508, IEC/EN 60073, IEC/EN 60529

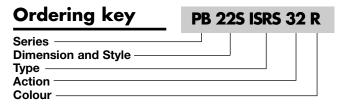


Product description

Selector switches are mechanical switches that can be turned right, center or left to open or to close the electric contacts. They are mostly used to start/stop devices or

to switch between two/three electric circuits.

They should be ordered in parts (operator + holder + contact block) and installed in an enclosure.



Approvals







Dimensions and styles

22S = Ø22mm (Ø0.87") Standard style **22B** = Ø22mm (Ø0.87") Bezel style

Types

SRS = Short-handle selector switch

ISRS = Illuminated¹ short-handle selector switch

Actions (the arrows indicate the spring return function)

21 = Two positions L R 22 = Two positions L C not for illuminated

23 = Two positions C *R not for illuminated

31 = Three positions L C R

32 = Three positions L[▼] C [►]Y not for illuminated

33 = Three positions L^{*} C F

34 = Three positions L C R
not for illuminated

Colours

R = Red

W = Clear/White (only illuminated)

K = Black (only not illuminated)

B = Blue (only illuminated)

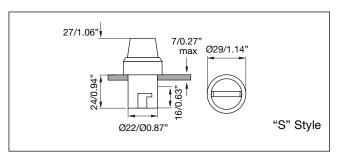
Y = Yellow

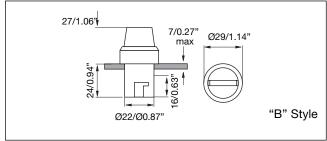
G = Green

General data

Peripheral of actuator	AL
Actuator	Pa
Mechanical life	≥30 x 10⁴ cycles
Operating temperature	-25 to +70°C (-13 to +158°F)
Storage temperature	-30 to +80°C (-22 to +176°F)
Degree of protection	IP 65

Dimensions - Push Buttons mm/inches





¹ = Light function is obtained by the lamp element pg.19



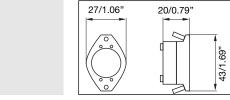
Holders



Holder type "M"

Code

Material

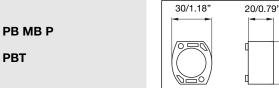




Holder type "P"

Code

Material





Holder type "N"

Code

Material

PB MB N

PC

PB MB M

Zn + PBT





Lamp Element



Ordering key

PALAMP R 220A

Type -Colour Voltage -

Approvals







Colours

R = Red **B** = Blue Y = Yellow

W = Clear/White

G = Green

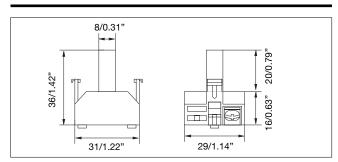
Voltage

06	= 6VAC/DC	110 = 110VAC/DC
12	= 12VAC/DC	220D = 220VDC
24	= 24VAC/DC	220A = 220VAC
48	= 48VAC/DC	380A = 380VAC

Technical data

Rated imp. withstand voltage U_{imp}	2500VAC 50Hz 1min.
Rated insulation Voltage U _i	500VAC
Allowable voltage fluctuation	±20%
Continuous operating life	≥100.000h
Ultrahigh brightness	≥100cd/m² (≥9.29ftc)
Applying frequency	50-60Hz
Current consumption (AC/DC)	≤18mA
Operating temperature	-25 to +70°C (-13 to +158°F)
Storage temperature	-30 to +80°C (-22 to +176°F)

Dimensions mm/inches



Wiring Notes

- 1) Use 60°C or 75°C copper (CU) conductor and wire size range 18AWG, stranded or solid.
- Terminal tightening torque 0.6Nm (5.3in.lb)
- Recommended external fuse listed or R/C fuses, Supplemental (JDYX, JDYX2) rated 3A mmaximum.

Panel Actuators and Indicators Type PA2 Contact Block





- High switching power
- Double switch
- Industrial applications
- 10A switching capacity
- Up to 500VAC
- Modular mounting (up to 3 elements)
- Screw terminals
- High reliability
- cULus and CE
- According to EN ISO 13850 (only NC slow action)
- IEC/EN 60947-5-1, IEC/EN 60947-5-5, UL 508

Product description

Switching element equipped with two independent elements. Available in different switching configurations. Pole and throw configurations can be single

pole single throw (SPST) or double pole single throw (DPST).

Elements can be snapped to each other on the bottom, up to 3.

Approvals







Technical data

Contact resistance	≤50m Ω
Travel	5.8 ± 0.2mm (2.28" ± 0.08")
Rated insulation Voltage U _i	660VAC/DC (acc. to IEC 60947-5-1) 600VAC/DC (acc. to UL508)
Rated imp. withstand voltage U _{imp}	2500VAC 50Hz 1min.
Minimum switching power Min Current Min Voltage	100mA 24V
Switch housing	PC
Contact parts	Cu
Contact material	
Standard Optional Optional for aggressive atmospheres	Hard silver Gold/silver Silver/palladium
Operating temperature	-25 to +70°C (-13 to +158°F)
Storage temperature	-30 to +80°C (-22 to +176°F)

Ordering key

PA 2 110 / 1

Type —	
31	
Number of contacts ———	
Contact code —	
Contact code	
Options (1 = Snap action $-$	
Optiono (1 - Onap action	_

2 = Slow action with forced opening \(\bigcap \) NC contact)

Contact code

Contact configuration	Contact code		
2 NO contacts (DPST)	200		
2 NC contacts (DPST)	020		
1 NC contact (SPST)	010		
1 NO contact (SPST)	100		
1 NC + 1 NO contacts (DPST)	110		

Contact characteristics

Contact Rating AC1	10A @ 250VAC		
Contact Rating		AC15	DC13
(acc. to IEC 60947-5-1)	@ 24V	10A	6A
	@ 110V	8A	1A
	@ 220V	6A	0.5A
	@ 380V	4A	-
	@ 500V	2.5A	-
AC Contact Rating (acc. to UL 508)		A600	B600
B600 (all snap codes)	@ 120V	6A	3A
A600 (all slow codes)	@ 240V	3A	1.5A
	@ 480V	1.5A	0.75A
	@ 600V	1.2A	0.6A
DC Contact Rating (acc. to UL 508)		Q600	Q300
Q600 (all snap codes)	@ 125V	0.55A	0.55A
Q600 (100, 200 slow codes)	@ 250V	0.27A	0.27A
Q300 (010, 020, 110 slow codes)	@ 480V	0.10A	-
,	@ 600V	0.10A	-

	ig g	al t, test	Maximum current, amperes (acc. to UL508)						Maximum			
Contact rating code designation		Thermal continous te current, Amperes	12	0V	24	VOV	48	OV	60	0V	volt-amperes	
	ratii	Ar conti	Make	Break	Make	Break	Make	Break	Make	Break	Make	Break
	A600	10	60	6.00	30	3.00	15	1.5	12	1.2	7200	720
	B600	5	30	3.00	15	1.50	7.50	0.75	6	0.6	3600	360
	Couract ration of the control of the						make o	mum or break nperes 10V or				
	Cont						SS S					
	Q600	2.5	0.55 0.27 0.10		6	9						
	Q300	2.5		0.55		0.	27		-		6	9

Terminals

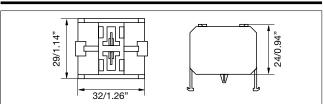
Screw terminals

Max. section sigle-core wire Max. section stranded wire Copper conductor wire

Terminal tightening torque

2 x 2.5mm² (0.004sq.inch) 2 x 1.5mm² (0.002sq.inch) 14 AWG @ 60°C or 75°C CU conductor 1.2Nm (10.6in.lb.)

Dimensions mm/inches



Wiring diagram

2NO	13 23	2NC \ \ \ \ \ \ \ \ \ \ \ \ \ \ \ \ \ \ \	1NC \(\frac{1}{12}\)
1NO	13	1NO+1NC \ \ \ \ \ \ \ \ \ \ \ \ \ \ \ \ \ \ \	



Assembling and Mounting

It come easy to get a complete product. Just to choose the operator, the holder, the lamp element if illuminated function is required and the contact block (up to 3).













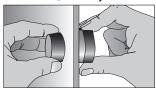







Operator Holder Lamp element Contact block Bezel Push Button with LED and 1NO+1NC

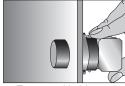
To install it, the only tool needed is a screwdriver. The same used to wiring the contact block can be used to fix the push-button.







The holder will be secured at the back by two screws or nut.



The contact block is snapped on.

Accessories for Panel Actuator

	Terminal shield			
	Installed behind the wiring screws of the contact block to avoid electric shock.	PC		PA 2 SHIELD
	Mounting ring Ø22mm (0.87")			
7	Installed on plastic panel to strengthen mounting.	FE		PA MR 22
A	Mounting ring Ø25mm (0.98")			
U	When the mounting hole is Ø25mm (0.98"), it should be add to the panel.	FE		PA MR 25
	Label frame			
	Hang it on the push button or pilot light, for symbol or text explanation.	PC	10mm/0.39" 18mm/0.71"	PA LBF 11 PA LBF 18
	Yellow protection ring			
	To protect button and to prevent strike or mistaking operation.	ABS Rubber	Ø40mm/Ø1.57" Ø60mm/Ø2.36"	PA YPR 4 PA YPR 6
	Panel hole cap Ø22mm (0.87")			
	For blocking up prepared or useless holes on the panels.	ABS		PA PHC 22