imall

Chipsmall Limited consists of a professional team with an average of over 10 year of expertise in the distribution of electronic components. Based in Hongkong, we have already established firm and mutual-benefit business relationships with customers from, Europe, America and south Asia, supplying obsolete and hard-to-find components to meet their specific needs.

With the principle of "Quality Parts, Customers Priority, Honest Operation, and Considerate Service", our business mainly focus on the distribution of electronic components. Line cards we deal with include Microchip, ALPS, ROHM, Xilinx, Pulse, ON, Everlight and Freescale. Main products comprise IC, Modules, Potentiometer, IC Socket, Relay, Connector. Our parts cover such applications as commercial, industrial, and automotives areas.

We are looking forward to setting up business relationship with you and hope to provide you with the best service and solution. Let us make a better world for our industry!



Contact us

Tel: +86-755-8981 8866 Fax: +86-755-8427 6832 Email & Skype: info@chipsmall.com Web: www.chipsmall.com Address: A1208, Overseas Decoration Building, #122 Zhenhua RD., Futian, Shenzhen, China





MODEL LDD - LARGE DIGIT DISPLAY

- WIDE SELECTION OF INPUT MODULES
- 3.32 INCH (84.4 mm) HIGH DIGITS
- 115/230 VAC SWITCH SELECTABLE
- RUGGED STEEL CONSTRUCTION
- AVAILABLE IN 4 OR 6-DIGIT VERSIONS
- AVAILABLE WITH RED OR GREEN LED DISPLAY
- SEALED FRONT PANEL CONSTRUCTION (NEMA 4/IP65)
- VERSATILE MOUNTING OPTIONS
- TEMPLATE PROVIDED FOR EASY INSTALLATION


9876.54

DESCRIPTION

The Large Digit Display, Model LDD, is a versatile display which can increase your productivity by offering your plant floor or production area a visual display of their current status, such as counting, rate indication, real time, or any engineering unit required. The LDD is available in either a 4-digit or a 6-digit display version with Red or Green LED displays, that accepts a selection of personality boards to meet your specific application needs *(see Personality Module Bulletins for more information)*.

There are four panel wiring knock-outs provided, two 7/8" (22.2 mm) knock-outs and two 1/2"(12.7 mm) knock-outs. Also provided is a removeable cover located on the rear panel which will expose one open ended cut-out for easy wire installation.

The LDD has a sealed front panel which meets NEMA 4/IP65 requirements for wash-down and dusty environments when properly installed. The 3.32" (84.4 mm) digits are readable to 130 feet (40 M).



SAFETY SUMMARY

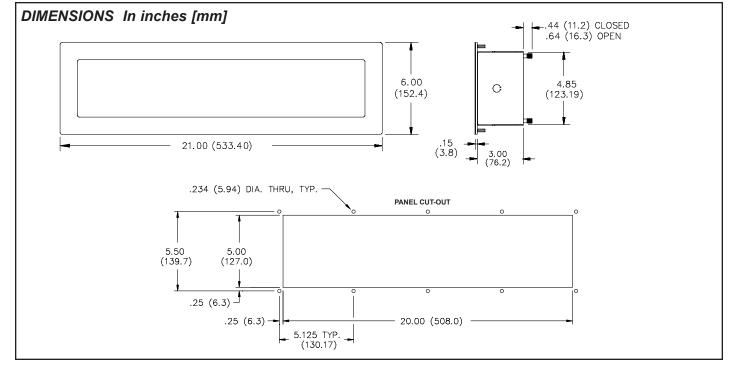
CE

All safety related regulations, local codes and instructions that appear in the manual or on equipment must be observed to ensure personal safety and to prevent damage to either the instrument or equipment connected to it. If equipment is used in a manner not specified by the manufacturer, the protection provided by the equipment may be impaired.

SPECIFICATIONS

- 1. DISPLAY: 3.32" (84.4 mm) High, Red or Green LED display.
- POWER REQUIREMENTS: Switch selectable 115/230 VAC (±10%), 50/60 Hz, 17 VA 4-digit, 21 VA 6-digit (including module).
- CONSTRUCTION: Steel construction textured with polyurethane paint for scratch and corrosion resistance protection. Front panel meets NEMA 4/IP65 requirements for indoor use when properly installed. Installation Category II, Pollution Degree 2. (Panel gasket included with unit.)
- 4. ENVIRONMENTAL CONDITIONS: Operating Temperature: SEE MODULE LITERATURE Storage Temperature: -40 to 70°C
 - **Operating and Storage Humidity**: 85% max. relative (non-condensing) over operating range

Altitude: Up to 2000 meters



SPECIFICATIONS (Cont'd)

5. CERTIFICATIONS AND COMPLIANCES:

SAFETY

IEC 61010-1, EN 61010-1: Safety requirements for electrical equipment for measurement, control, and laboratory use, Part 1. IP65 Enclosure rating (Face only), IEC 529

Type 4 Enclosure rating (Face only), UL50

EMC EMISSIONS: Meets EN 50081-2: Industrial Environment.

EMC IMMUNITY: Meets EN 50082-2: Industrial Environment.

Refer to individual personality module specifications for aditional information.

6. MOUNTING REQUIREMENTS:

Max. panel thickness is 0.375" (9.5 mm).

Min. panel thickness for NEMA 4/IP65 sealing is 0.125'' (3.2 mm).

7. WEIGHT: 8 lbs (3.6 kg) (less module).

Warning: Disconnect all power before installing or removing module.

SET-UP

To place the personality module into the LDD, first remove the rear cover by unscrewing the two captive fasteners. Then, before installing the module into the LDD, configure the module for the specific application by SETTING ALL APPLICABLE DIP SWITCHES AND JUMPERS AT THIS TIME (*see accompanying module data sheet*). Place the module on the plastic standoffs (*see figure 1*). Push on the four posts as shown in figure 2 until the carrier snaps into place.

Note: Power should <u>NOT</u> be applied until the terminal block is plugged into the module <u>AND</u> the module is properly installed into the Large Digit Display.

Select the proper voltage by setting the switch to either 115 or 230 volts. Connect the display and power cables on the module to the appropriate connectors on the power supply board (*see figure 2*).

To program the Intelligent Meter, three normally open momentary pushbuttons are connected to "P", "UP", "DOWN", and common of the LDD (not included with the Intelligent Meter). The Model PGM is a small plastic case with three normally open momentary pushbuttons and 10 feet (3 M) of shielded cable, and is well suited for programming the Intelligent Meter module. Although, any normally open, momentary pushbutton switches can be used. (SEE APPROPRIATE MODULE LITERATURE FOR SET-UP AND OTHER CONNECTIONS.)

To remove module from the LDD, disconnect the display and power cables, then remove the carrier from the standoffs by disengaging the tabs and simultaneously lifting the carrier. Repeat this until the module has cleared all 4 standoffs.

INSTALLATION ENVIRONMENT

The unit should be installed in a location that does not exceed the maximum operating temperature and provides good air circulation. Placing the unit near devices that generate excessive heat should be avoided.

The LDD may be cleaned using alcohol compounds such as Isopropanol or methanol. Also, liquid glass cleaners may be used if they do **NOT** contain ammonia.

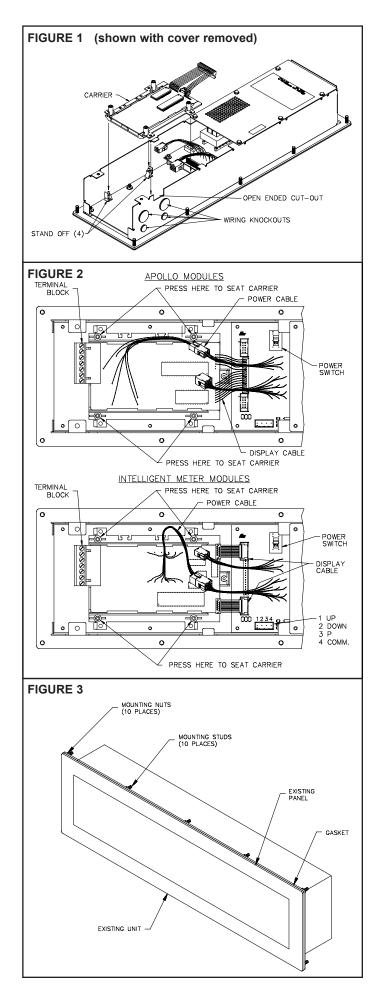
NOTE: MINIMAL EXPOSURE OF KETONE SOLVENTS TO THE LDD IS GOING TO CAUSE A WHITENING OF THE DISPLAY OVERLAY.

Continuous exposure to direct sunlight may accelerate the aging process of the bezel.

The LDD is intended to be mounted into an enclosed panel with a gasket to provide a water-tight seal. A gasket and ten 10 to 32 kep nuts are provided for easy installation. The recommended minimum panel thickness for NEMA 4/IP65 applications is 0.125" (3.2 mm). Thinner panels may be used but may distort and not provide a water-tight seal.

For ease of installation, the cardboard template (*supplied with the LDD*) may be used to mark the holes and cut-out locations on the panel. After the panel cut-out has been completed and deburred, insert the unit with the panel gasket, into the panel as depicted in the drawing (*see figure 3*). Install the ten kep nuts and tighten evenly for uniform gasket compression.

By using additional hardware, the LDD can be surface-wall mounted, suspended, or bottom mounted. To surface-wall mount the unit, two sets of MB6 brackets are required. To suspend or bottom mount the unit, one set of MB6 brackets is required.



PERSONALITY MODULES

The following Apollo and IM capabilities are available as modules for the Large Digit Display (*LDD*). These modules are ordered separately from the LDD (see ordering information), and can quickly be installed by the user (see "Set-up" for further details).

Application	Model Number	Digit Display Required	
Counting (Totalization)	PBLT0600	4/6-digit	
Tachometer/Rate (Time Base)	PBLR0600	4/6-digit	
Tachometer/Rate (Time Interval)	PBLRI600	4/6-digit	
Process Time (Decimal Point)	PBLPT400	4-digit	
Process Time (Chronometer)	PBLPT500	6-digit	
Real Time Clock/Elapsed Time	PBLCK000	6-digit	
Intelligent Decade Voltmeter (IMD1)	PBD1xxxx	6-digit	
Intelligent Decade Current Meter (IMD2)	PBD2xxxx	6-digit	
Intelligent Rate Meter (IMI)	PBIxxxxx	6-digit	
Intelligent Slave Display (IMA)	PBAxxxxx	6-digit	
Apollo Slave Display (ÁPLSP)	PBLSP600	4/6-digit	

ORDERING INFORMATION FOR LARGE DIGIT DISPLAY

MODEL NO.	DESCRIPTION	PART NUMBER	
	4-digit, Red Large Digit Display	LDD00400	
LDD	4-digit, Green Large Digit Display	LDD0G400	
	6-digit, Red Large Digit Display	LDD00600	
	6-digit, Green Large Digit Display	LDD0G600	
MB6	Mounting Brackets	MB600000	
ENC7	LDD NEMA 4/IP65 Enclosure	ENC70000	
SHR Shroud For LDD		SHR10000	

ORDERING INFORMATION FOR APOLLO PERSONALITY MODULES

MODEL NO.			
PBLCK	Apollo Real Time Clock Module for use with the 6-digit Large Digit Display ⁽¹⁾	PBLCK000	
PBLPT	Apollo 4-digit Process Time Module for use with the 4-digit Large Digit Display	PBLPT400	
	Apollo 5-digit Process Time Module for use with the 6-digit Large Digit Display ⁽²⁾	PBLPT500	
PBLR Apollo Time Base Rate Module for use with the 4 or 6-digit Large Digit Display ⁽³⁾		PBLR0600	
PBLRI	PBLRI Apollo Time Interval Rate Module for use with the 4 or 6-digit Large Digit Display ⁽⁴⁾		
PBLT	PBLT Apollo 6-digit Totalizer Module for use with the 4 or 6-digit Large Digit Display ⁽⁵⁾		
(2) See APLPT (3) See APLR (4) See APLR	K Bulletin for operating specifications. T Bulletin for operating specifications. Bulletin for operating specifications. I Bulletin for operating specifications. Bulletin for operating specifications.		

ORDERING INFORMATION FOR APOLLO BCD SLAVE MODULE

MODEL NO.	DESCRIPTION	PART NUMBER
PBLSP	Apollo BCD Slave Display Module for use with 4 or 6-digit Large Digit Display (See APLSP Bulletin for operating specifications.)	PBLSP600

ORDERING INFORMATION FOR APOLLO INTELLIGENT METER MODULES

MODEL NO.	DESCRIPTION	+18 VDC EXCITATION	2. LINEARIZER 3. PEAK/VALLEY 4. TARE 5. E2-CON 6. EFFICIENCY	DUAL ALARM	SERIAL OUTPUT	4-20 mA ANALOG OUTPUT	PART NUMBER
	Intelligent Meter Modules	NO	NO	NO	NO	NO	PBD10000
	For Decade Voltage Inputs*	YES	NO	NO	NO	NO	PBD10100
PBD1		YES	NO	YES	NO	NO	PBD10102
	(See IMD1 Bulletin for operating	YES	1, 2, 3, 4, 5	NO	NO	NO	PBD13100
	Specifications.)	YES	1, 2, 3, 4, 5	YES	YES	YES	PBD13107
PBD2	Intelligent Meter Modules	NO	NO	NO	NO	NO	PBD20000
	For Decade Current Input*	YES	NO	NO	NO	NO	PBD20100
		YES	NO	YES	NO	NO	PBD20102
	(See IMD2 Bulletin for operating	YES	1, 2, 3, 4, 5	NO	NO	NO	PBD23100
	Specifications.)	YES	1, 2, 3, 4, 5	YES	YES	YES	PBD23107
PBA	Intelligent Serial Slave Display Module*	20 mA SRC	3, 5	NO	YES	NO	PBA04101
	(See IMA Bulletin for operating	20 mA SRC	3, 5	YES	YES	NO	PBA04104
	Specifications.)	20 mA SRC	3, 5	YES	YES	YES	PBA04107
PBI		+12 VDC	1, 2, 3, 5, 6	NO	NO	NO	PBI04100
	Intelligent Digital Rate Meter*	+12 VDC	1, 2, 3, 5, 6	NO	YES	NO	PBI04101
	(See IMI Bulletin for operating	+12 VDC	1, 2, 3, 5, 6	YES	NO	NO	PBI04102
	Specifications.)	+12 VDC	1, 2, 3, 5, 6	NO	NO	YES	PBI04103
		+12 VDC	1, 2, 3, 5, 6	YES	YES	YES	PBI04107
PGM	Programming Box						PGM00000

TROUBLESHOOTING

For further technical assistance, contact technical support at the appropriate company numbers listed.

LIMITED WARRANTY

The Company warrants the products it manufactures against defects in materials and workmanship for a period limited to two years from the date of shipment, provided the products have been stored, handled, installed, and used under proper conditions. The Company's liability under this limited warranty shall extend only to the repair or replacement of a defective product, at The Company's option. The Company disclaims all liability for any affirmation, promise or representation with respect to the products.

The customer agrees to hold Red Lion Controls harmless from, defend, and indemnify RLC against damages, claims, and expenses arising out of subsequent sales of RLC products or products containing components manufactured by RLC and based upon personal injuries, deaths, property damage, lost profits, and other matters which Buyer, its employees, or sub-contractors are or may be to any extent liable, including without limitation penalties imposed by the Consumer Product Safety Act (PL. 92-573) and liability imposed upon any person pursuant to the Magnuson-Moss Warranty Act (PL. 93-637), as now in effect or as amended hereafter.

No warranties expressed or implied are created with respect to The Company's products except those expressly contained herein. The Customer acknowledges the disclaimers and limitations contained herein and relies on no other warranties or affirmations.

Red Lion Controls 20 Willow Springs Circle York PA 17402 Tel +1 (717) 767-6511 Fax +1 (717) 764-0839 Red Lion Controls BV Basicweg 11b NL - 3821 BR Amersfoort Tel +31 (0) 334 723 225 Fax +31 (0) 334 893 793 Red Lion Controls AP 31, Kaki Bukit Road 3, #06-04/05 TechLink Singapore 417818 Tel +65 6744-6613 Fax +65 6743-3360