

Chipsmall Limited consists of a professional team with an average of over 10 year of expertise in the distribution of electronic components. Based in Hongkong, we have already established firm and mutual-benefit business relationships with customers from, Europe, America and south Asia, supplying obsolete and hard-to-find components to meet their specific needs.

With the principle of "Quality Parts, Customers Priority, Honest Operation, and Considerate Service", our business mainly focus on the distribution of electronic components. Line cards we deal with include Microchip, ALPS, ROHM, Xilinx, Pulse, ON, Everlight and Freescale. Main products comprise IC, Modules, Potentiometer, IC Socket, Relay, Connector. Our parts cover such applications as commercial, industrial, and automotives areas.

We are looking forward to setting up business relationship with you and hope to provide you with the best service and solution. Let us make a better world for our industry!



## Contact us

Tel: +86-755-8981 8866 Fax: +86-755-8427 6832

Email & Skype: info@chipsmall.com Web: www.chipsmall.com

Address: A1208, Overseas Decoration Building, #122 Zhenhua RD., Futian, Shenzhen, China







## **FIBER-DUCT**<sup>™</sup> Routing System

**NEC Compliant/UL Listed** 

The **FIBER-DUCT** Routing System provides a complete solution for routing and protecting your fiber optic cables. This system can also be used for Category 5, UTP, ScTP, and Coax cabling applications as well. The fittings are designed to maintain a minimum 2" cable bend radius which protects against signal loss due to excessive bending of cables. A full selection of fittings is available to speed the installation.

# Additional features include: UL Listed for general use

- UL94V-0 Flammability rating on all PVC fittings and PVC duct
- Snap on non-slip covers
- Two sizes: 2" X 2" and 4" X 4"
- Minimum 2" bend radius fittings
- Available in Orange, Light Gray, Black and Yellow (Duct—PVC; Fittings—ABS material)
- Available in clear (Polycarbonate material)
- Manufactured in an ISO 9001 registered facility

#### Excellent for use in:

- Telecommunications Closets
- · Central Offices
- Equipment rooms
- · Entrance facilities
- Appropriate floor and ceiling spaces



# Panduit *FIBER-DUCT*™ Routing System provides the following key benefits: Compliant with NEC Articles 770 & 800

- Protects against signal loss due to excessive bending
- Easy and secure installation—completely enclosed to protect cables
- Allows for distribution of large amounts of fiber cable
- Identifies Fiber Optic Cable (Orange = Multi-mode; Yellow = Single-Mode)
- Provides a totally integrated cabling solution
- ISO 9001 assures highest quality and reliability


## **Table of Contents**



FIBER-DUCT™	Routing System

Fittings	 	 		 		 				 J3-J4
Mounting Brackets	 		 	 						 J4-J5

Page



## **PANDUCT®** Types E and S

	 10
HIDDER I DILICT	1.4
I IDEI DUCL.	 

## **FIBER-DUCT** Routing System Applications



FIBER-DUCT Routing System can be used with a cable management system when routing fiber optic or category 5 cables to telecommunications racks or enclosures.



Both duct and fittings are available in clear for low smoke applications. The clear polycarbonate material allows cable color to show through for easy identification.



Both duct and fittings are available in orange (multi-mode) and yellow (single-mode) to clearly identify fiber optic cable.




All fittings in this system are designed with a minimum 2" bend radius to protect fiber optic cables. **FIBER-DUCT** System includes a complete line of mounting hardware for a variety of applications.

## FIBER-DUCT™ ROUTING SYSTEM



### **PANDUCT**® Solid and Slotted Wall Wiring Duct



	Nominal	Duct Size					Duct	Cover
Duct Part Number	Width (in)	Height (in)	Cover Part Number	Color •	Material	Std. Length	Std. Ctn. Qty.	Std. Ctn. Qty.
Types S and PS	Solid Wa	ll Wiring	Duct					
S2X2OR6NM PS2X2CL6NM	2.00 (50.8mm)	2.00 (50.8mm)	C2OR6 PC2CL6	Orange Clear	PVC Polycarbonate	6 ft 6 ft	120 ft 120 ft	120 ft 120 ft
S4X4OR6NM PS4X4CL6NM	4.00 (101.6mm)	4.00 (101.6mm)	C4OR6 PC4CL6	Orange Clear	PVC Polycarbonate	6 ft 6 ft	120 ft 120 ft	120 ft 120 ft

NOTE: Available with mounting holes. To order delete NM from the Part Number.



#### Types E and PE Slotted Wall Wiring Duct

E2X2OR6	2.00	2.00	C2OR6	Orange	PVC	6 ft	120 ft	120 ft
PE2X2CL6	(50.8mm)	(50.8mm)	PC2CL6	Clear	Polycarbonate	6 ft	120 ft	120 ft
E4X4OR6	4.00	4.00	C4OR6	Orange	PVC	6 ft	120 ft	120 ft
PE4X4CL6	(101.6mm)	(101.6mm)	PC4CL6	Clear	Polycarbonate	6 ft	120 ft	120 ft

NOTE: Available without mounting holes. To order add NM to the end of the Part Number.

◆ PVC material parts listed in Orange (OR) color. To order other colors in PVC material substitute Yellow (YL), BL (Black), and Light Gray (LG). Contact Factory for details.

#### ORDERING INFORMATION:

Order number of feet required, in multiples of Standard Length Increment.

## FIBER-DUCT ™ System Fittings



FOV452X2 FOV454X4

Part Number	Description	Material	Color+	Std. Pkg. Qty.	Std. Ctn. Qty.
FCF2X2OR	Coupler Fitting — 2 x 2 Size Used to join two sections of duct together	ABS	Orange	1 pc.	5 pcs.
PFCF2X2CL		Polycarbonate	Clear	1 pc.	5 pcs.
FCF4X4OR	Coupler Fitting – 4 x 4 Size Used to join two sections of duct together	ABS	Orange	1 pc.	5 pcs.
PFCF4X4CL		Polycarbonate	Clear	1 pc.	5 pcs.
FEC2X2OR	End Cap Fitting — 2 x 2 Size	ABS	Orange	1 pc.	5 pcs.
PFEC2X2CL	Closes the end of the duct	Polycarbonate	Clear	1 pc.	5 pcs.
FEC4X4OR	End Cap Fitting — 4 x 4 Size	ABS	Orange	1 pc.	5 pcs.
PFEC4X4CL	Closes the end of the duct	Polycarbonate	Clear	1 pc.	5 pcs.
FFWC2X2OR	Four Way Cross Fitting — 2 x 2 Size Used to join duct at four way cross intersections	ABS	Orange	1 pc.	5 pcs.
PFFWC2X2CL		Polycarbonate	Clear	1 pc.	5 pcs.
FFWC4X4OR	Four Way Cross Fitting — 4 x 4 Size Used to join duct at four way cross intersections	ABS	Orange	1 pc.	5 pcs.
PFFWC4X4CL		Polycarbonate	Clear	1 pc.	5 pcs.
FIVRA2X2OR	Inside Vertical Right Angle Fitting — 2 x 2 Size Used to join duct at 90° inside corners	ABS	Orange	1 pc.	5 pcs.
PFIVRA2X2CL		Polycarbonate	Clear	1 pc.	5 pcs.
FIVRA4X4OR	Inside Vertical Right Angle Fitting — 4 x 4 Size Used to join duct at 90° inside corners	ABS	Orange	1 pc.	5 pcs.
PFIVRA4X4CL		Polycarbonate	Clear	1 pc.	5 pcs.
FOVRA2X2OR	Outside Vertical Right Angle Fitting — 2 x 2 Size Used to join duct at 90° outside corners	ABS	Orange	1 pc.	5 pcs.
PFOVRA2X2CL		Polycarbonate	Clear	1 pc.	5 pcs.
FOVRA4X4OR	Outside Vertical Right Angle Fitting — 4 x 4 Size Used to join duct at 90° outside corners	ABS	Orange	1 pc.	5 pcs.
PFOVRA4X4CL		Polycarbonate	Clear	1 pc.	5 pcs.
FIV452X2OR	Inside Vertical 45° Fitting — 2 x 2 Size Used to join duct at 45° inside corners	ABS	Orange	1 pc.	5 pcs.
PFIV452X2CL		Polycarbonate	Clear	1 pc.	5 pcs.
FIV454X4OR	Inside Vertical 45° Fitting — 4 x 4 Size Used to join duct at 45° inside corners	ABS	Orange	1 pc.	5 pcs.
PFIV454X4CL		Polycarbonate	Clear	1 pc.	5 pcs.
FOV 45 2X2 OR	Outside Vertical 45° Fitting — 2 x 2 Size	ABS	Orange	1 pc.	5 pcs.
PFOV 452X2CL	Used to join duct at 45° outside corners	Polycarbonate	Clear	1 pc.	5 pcs.
FOV 45 4X4 OR	Outside Vertical 45° Fitting — 4 x 4 Size Used to join duct at 45° outside corners	ABS	Orange	1 pc.	5 pcs.
PFOV 45 4X 4CL		Polycarbonate	Clear	1 pc.	5 pcs.

<sup>•</sup> ABS material parts listed in Orange (OR) color. To order other colors in ABS material substitute Yellow (YL), BL (Black), and Light Gray (LG). Contact Factory for details.

#### ORDERING INFORMATION:

Order number of pieces required, in multiples of Standard Package.

## FIBER-DUCT™ ROUTING SYSTEM

### FIBER-DUCT™ System Fittings (cont.)



Part Number	<b>Description</b>	Material	Color•	Std. Pkg. Qty.	Std. Ctn. Qty.
FVT2X2OR PFVT2X2CL	Vertical Tee Fitting — 2 x 2 Size Used to join vertical and horizontal sections of duct	ABS Polycarbonate	Orange Clear	1 pc. 1 pc.	5 pcs. 5 pcs.
FVT4X4OR	Vertical Tee Fitting — 4 x 4 Size Used to join vertical and horizontal sections of duct	ABS	Orange	1 pc.	5 pcs.
PFVT4X4CL		Polycarbonate	Clear	1 pc.	5 pcs.
FRA2X2OR	Right Angle Fitting — 2 x 2 Size	ABS	Orange	1 pc.	5 pcs.
PFRA2X2CL	Used to join duct at 90° flat junctions	Polycarbonate	Clear	1 pc.	5 pcs.
FRA4X4OR	Right Angle Fitting — 4 x 4 Size Used to join duct at 90° flat junctions	ABS	Orange	1 pc.	5 pcs.
PFRA4X4CL		Polycarbonate	Clear	1 pc.	5 pcs.
FT2X2OR	Tee Fitting — 2 x 2 Size Used to join duct at tee intersections	ABS	Orange	1 pc.	5 pcs.
PFT2X2CL		Polycarbonate	Clear	1 pc.	5 pcs.
FT4X4OR	Tee Fitting — 4 x 4 size Used to join duct at tee intersections	ABS	Orange	1 pc.	5 pcs.
PFT4X4CL		Polycarbonate	Clear	1 pc.	5 pcs.
FRF42OR	Reduces 4 x 4 size duct to 2 x 2 size.	ABS	Orange	1 pc.	5 pcs.
PFRF42CL		Polycarbonate	Clear	1 pc.	5 pcs.

<sup>◆</sup> ABS material parts listed in Orange (OR) color. To order other colors in ABS material substitute Yellow (YL), BL(Black), and Light Gray (LG). Contact Factory for details.


#### ORDERING INFORMATION:

Order number of pieces required, in multiples of Standard Package.

#### **FIBER-DUCT** <sup>™</sup> Innerduct Transition Fittings



FITF2X2M



FITF4X4BM



FITF4X4AM

Attaches to the end of **PANDUCT** Type E and Type S Duct. It can also be attached anywhere along the side walls of the duct provided the duct fingers or side walls are removed.


Part Number	Description	Material	Std. Pkg. Qty.	Std. Ctn. Qty.
Innerduct Tra	nsition Fitting – 2 x 2 Size			
FITF2X2	Provides transition from 2 x 2 duct to 3/4" to 1" innerduct.	Metal**	1 pc.	10 pcs.
Innerduct Tra	nsition Fitting – 4 x 4 Size			•
FITF4X4A	Transition from 4 x 4 duct to 1-2 pcs. 1" innerduct.	Metal**	1 pc.	10 pcs.
FITF4X4B	Transition from 4 x 4 duct to 1-2 pcs. 1 1/4" innerduct.	Metal**	1 pc.	10 pcs.

<sup>\*\*</sup> Commercial grade cold rolled steel with zinc chromate finish.

#### OR DERING INFORMATION:

Order number of pieces required, in multiples of Standard Package.

## **FIBER-DUCT** ™ Mounting Brackets



FTRB12



FTRBE12 FTRBE58



FTRBN12 FTRBN58



**FLRB** 

Part Number	Description	Std. Pkg. Qty.	Std. Ctn. Qty.
FTRB12	Bracket attaches to UNISTRUT® Metal Framing. Accepts 1/2" threaded rod (not included). Contains bracket and hardware for attaching to metal framing.	1 pc.	10 pcs.
FTRBE12	Bracket attaches to existing 1/2" threaded rod (not included). Contains bracket and hardware for attaching to threaded rods.	1 pc.	10 pcs.
FTRBE58	Bracket attaches to existing 5/8" threaded rod (not included). Contains bracket and hardware for attaching to threaded rods.	1 pc.	10 pcs.
FTRBN12	Bracket attaches to new 1/2" threaded rod (not included). Contains bracket and hardware for attaching to threaded rods.	1 pc.	10 pcs.
FTRBN58	Bracket attaches to new 5/8" threaded rod (not included). Contains bracket and hardware for attaching to threaded rods.	1 pc.	10 pcs.
FLRB	Bracket attaches to 3/8" X 1-1/2" or 3/8" X 2" ladder rack rails. Contains hardware for attaching bracket to ladder rack. Also contains hardware for attaching duct/fittings to bracket.	1 pc.	10 pcs.

UNISTRUT® is a registered trademark of UNISTRUT Corporation

#### ORDERING INFORMATION:

Order number of pieces required, in multiples of Standard Package.

For Technical Assistance, call: 888-506-5400, Ext. 8287 (outside the U.S., see inside back cover for International Directory)

## FIBER-DUCT™ ROUTING SYSTEM



## FIBER-DUCT™ Mounting Brackets (cont.)








FLB12X15 FLB12X20 FLB58X15 FLB58X20



FUSB



FLB



**FMRB** 

Part Number	Description	Std. Pkg. Qty.	Std. Ctn. Qty.
FZBA1.5X4	Aluminum bracket used to offset duct from mounting surface, adjustable from 1½" to 4".	1 pc.	10 pcs.
FLB1 2X 15	Bracket attaches to 1-1/2" ladder rack rail. Bracket accepts 1/2" threaded rod (not included). Contains bracket and hardware for attaching bracket to ladder rack.	1 pc.	10 pcs.
FLB12X20	Bracket attaches to 2" ladder rack rail. Bracket accepts 1/2" threaded rod (not included). Contains bracket and hardware for attaching bracket to ladder rack.	1 pc.	10 pcs.
FLB58X15	Bracket attaches to 1-1/2" ladder rack rail. Bracket accepts 5/8" threaded rod (not included). Contains bracket and hardware for attaching bracket to ladder rack.	1 pc.	10 pcs.
FLB58X20	Bracket attaches to 2" ladder rack rail. Bracket accepts 5/8" threaded rod (not included). Contains bracket and hardware for attaching bracket to ladder rack.	1 pc.	10 pcs.
FUSB	Bracket attaches to under-floor support pedestal (not included). Contains bracket and hardware for attaching bracket to pedestal. Also contains hardware for attaching duct/fittings to "L" Bracket.	1 pc.	10 pcs.
FLB	"L" Bracket attaches to walls. User supplies appropriate mounting hardware for attaching "L" Bracket to walls. Contains bracket and hardware for attaching duct/fittings to "L" Bracket.	1 pc.	10 pcs.
FMRB	"L" Bracket attaches to top rail of rack for added support. Contains bracket and hardware for attaching "L" Bracket to rack and bracket to duct.	1 pc.	10 pcs.

#### ORDERING INFORMATION:

Order number of pieces required, in multiples of Standard Package.

#### FIBER-DUCT ™ Accessories




Part Number	Description	Std. Pkg. Qty.	Std. Ctn. Qty.
NR2WH-L	Optional snap rivet fastens duct and fittings together for added strength and rigidity. Fastener mounts flush to duct surfaces. 2" X 2" rivet white color.	50 pcs.	500 pcs.
NR4BL-L	Optional snap rivet fastens duct and fitting together for added strength and rigidity. Fastener mounts flush to duct surfaces. 4" X 4" rivet black color.	50 pcs.	500 pcs.

OR DERING INFORMATION:

Order number of pieces required, in multiples of Standard Package.

### **Fiber Optic Adhesive Markers**



- Durable markers available in pressure sensitive card
- Legend: BlackBackground: Orange

Part Number	Legend	Part Number	Legend	
			•	

#### **Adhesive Marker Cards**

PCV-FOA	Fiber Optic	PCV-FOCA	Fiber Optic Cable	9.00 X 2.25 (228.6 X 57.2)	1	
PCV-FOB	Fiber Optic	PCV-FOCB	Fiber Optic Cable	4.50 X 1.19 (114.3 X 28.6)	4	5 Cards
PCV-FOC	Fiber Optic	PCV-FOCC	Fiber Optic Cable	2.25 X 0.50 (57.1 X 12.7)	18	

Marker Size

WXL

In. (mm)

Markers

Per

Card

Std.

Pkg.

Qty.

#### ORDERING INFORMATION:

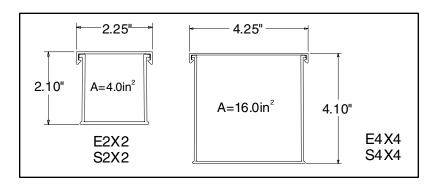
Order number of pieces required, in multiples of Standard Package.

## Fill Capacities for **PANDUCT®** Type E or Type S

This information is to be used as a guide in selecting the proper size duct. The maximum amounts may vary according to the wire installation methods, straightness of wires, etc.

**SPEC=40% wirefill**—the recommended design in cable capacity. Leaves room for future moves, adds and changes

MAX=60% wirefill—the maximum cable quantity based on cable interweaving and packing factors or UL temperature rise test for electrical



# Fill Capacity Table for: •Fiber Optic Cable (62.5/125mm) •Data Grade 24 AWG UTP

Duct Type		Fiber Optic Cables (62.5/125mm)												Data Grade Cables						
		2 Strand		4 St	Strand 6 Strand		rand	12 Strand		24 Strand		36 Strand		72 Strand		24 AWG UTP CM			CM	
	Size	DI A.=0.24 DI		DIA	=0.26 DIA.=0.27		DIA 0.24		DI A.=0.55		DIA 0.67		DIA 000		25 pr.		<b>Cat.5</b> 4 pr.			
	3126			DIA.=	=0.26	DIA.=0.27		DIA.=0.34		DIA.=0.55		DIA.=0.67		DI A.=0.89		DIA=0.422		DIA=0.217		
		FILL F		FI	LL	FILL		FILL		FI	FILL		FILL		FILL		FILL		FILL	
		SPEC	MAX	SPEC	MAX	SPEC	MAX	SPEC	MAX	SPEC	MAX	SPEC	MAX	SPEC	MAX	SPEC	MAX	SPEC	MAX	
<b>PANDUCT</b> Type E or S	2"X2"	35	53	30	45	28	42	18	26	7	10	5	7	3	4	11	17	43	65	
<b>PANDUCT</b> Type E or S	4"X4"	142	212	121	181	112	168	71	106	27	40	18	27	10	15	46	69	173	260	

NOTE: See page xiv-XV for further explanation of the wirefill data