# imall

Chipsmall Limited consists of a professional team with an average of over 10 year of expertise in the distribution of electronic components. Based in Hongkong, we have already established firm and mutual-benefit business relationships with customers from, Europe, America and south Asia, supplying obsolete and hard-to-find components to meet their specific needs.

With the principle of "Quality Parts, Customers Priority, Honest Operation, and Considerate Service", our business mainly focus on the distribution of electronic components. Line cards we deal with include Microchip, ALPS, ROHM, Xilinx, Pulse, ON, Everlight and Freescale. Main products comprise IC, Modules, Potentiometer, IC Socket, Relay, Connector. Our parts cover such applications as commercial, industrial, and automotives areas.

We are looking forward to setting up business relationship with you and hope to provide you with the best service and solution. Let us make a better world for our industry!



## Contact us

Tel: +86-755-8981 8866 Fax: +86-755-8427 6832 Email & Skype: info@chipsmall.com Web: www.chipsmall.com Address: A1208, Overseas Decoration Building, #122 Zhenhua RD., Futian, Shenzhen, China





#### Highlights

#### PEX8718 General Features

- o 16-lane, 5-port PCIe Gen3 switch
- Integrated 8.0 GT/s SerDes
- 19 x 19mm<sup>2</sup>, 324-ball FCBGA package
- Typical Power: 2.9 Watts

#### PEX8718 Key Features

- Standards Compliant
  - PCI Express Base Specification, r3.0
  - (compatible w/ PCIe r1.0a/1.1 & 2.0)
  - PCI Power Management Spec, r1.2
  - Microsoft Windows Logo Compliant
  - Supports Access Control Services
  - Dynamic link-width control
- Dynamic SerDes speed control

#### • High Performance

#### ♦ performancePAK

- ✓ Multicast
- ✓ Dynamic Buffer/FC Credit Pool
- Non-blocking switch fabric
- Full line rate on all ports
- Cut-Thru with 154ns max packet latency
- 2KB Max Payload Size

#### • Multi-Host & Fail-Over Support

1 Configurable Non-Transparent ports Failover with Non-Transparent port

#### $\circ~$ Quality of Service (QoS)

- Traffic Class Queuing
- Eight traffic classes per port
- Weighted round-robin source port arbitration

#### • Reliability, Availability, Serviceability

- ♦ visionPAK
  - ✓ Per Port Performance Monitoring
  - ✓ SerDes Eye Capture
  - ✓ PCIe Packet Generator
- ✓ Error Injection and Loopback
- 1 Hot-Plug port with native HP Signals
- All ports Hot-Plug capable thru I<sup>2</sup>C
- SSC Isolation on up to 4 ports
- ECRC and Poison bit support
- Data Path parity
- Memory (RAM) Error Correction
- Advanced Error Reporting
- Port Status bits and GPIO available
- JTAG AC/DC boundary scan

### PEX8718, PCI Express Gen3 Switch, 16 Lanes, 5 Ports

The ExpressLane<sup>TM</sup> PEX8718 device offers Multi-Host PCI Express switching capability enabling users to connect multiple hosts to their respective endpoints via scalable, high bandwidth, non-blocking interconnection to a wide variety of applications including **servers**, **storage systems**, and communications platforms. The PEX8718 is well suited for fan-out, aggregation, and peer-to-peer applications.

#### **Multi-Host Architecture**

The PEX8718 employs an enhanced architecture, which allows users to configure the device in legacy single-host mode or multi-host mode with up to two host ports by using NT capability. This powerful architectural enhancement enables users to build PCIe based systems to support high-availability, failover, redundant and clustered systems.

#### **High Performance & Low Packet Latency**

The PEX8718 architecture supports packet **cut-thru with a maximum latency of 154ns (x8 to x8).** This, combined with large packet memory, flexible common buffer/FC credit pool and non-blocking internal switch architecture, provides full line rate on all ports for performance-hungry applications such as **servers** and **switch fabrics**. The low latency enables applications to achieve high throughput and performance. In addition to low latency, the device supports a packet payload size of up to 2048 bytes, enabling the user to achieve even higher throughput.

#### Data Integrity

The PEX8718 provides **end-to-end CRC** (ECRC) protection and **Poison bit** support to enable designs that require **end-to-end data integrity**. PLX also supports data path parity and memory (RAM) error correction circuitry throughout the internal data paths as packets pass through the switch.

#### **Flexible Configuration**

The PEX8718's 5 ports can be configured to lane widths of x2, x4, or x8. Flexible buffer allocation, along with the device's **flexible packet flow control**, maximizes throughput for applications where more traffic flows in the downstream, rather than upstream, direction. Any port can be designated as the upstream port, which can be changed dynamically. Figure 1 shows some of the PEX8718's common port configurations in legacy <u>Single-Host mode</u>.

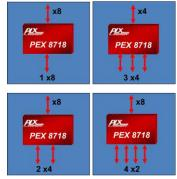


Figure 1. Common Port Configurations

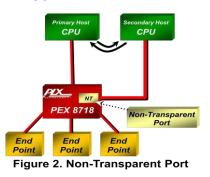


## PEX8718, PCI Express Gen3 Switch, 16 Lanes, 5 Ports

The PEX8718 also provides several ways to configure its registers. The device can be configured through strapping pins,  $I^2C$  interface, host software, or an optional serial EEPROM. This allows for easy debug during the development phase, performance monitoring during the operation phase, and driver or software upgrade.

#### **Dual-Host & Failover Support**

In Single-Host mode, the PEX8718 supports a **Non-Transparent (NT) Port,** which enables the implementation of **dual-host systems** for redundancy and host failover capability. The NT port allows



systems to isolate host memory domains by presenting the processor subsystem as an endpoint rather than another memory system. Base address registers are used to translate addresses; doorbell registers are used to send interrupts between the address domains; and scratchpad registers (accessible by both CPUs) allow interprocessor communication (see Figure 3).

#### Hot-Plug for High Availability

Hot plug capability allows users to replace hardware modules and perform maintenance without powering down the system. The PEX8718 Hot-Plug capability feature makes it suitable for **High Availability (HA) applications**. One downstream ports include a Standard Hot Plug Controller. If the PEX8718 is used in an application where one or more of its downstream ports connect to PCI Express slots, each port's Hot-Plug Controller can be used to manage the Hot-Plug event of its associated slot. Every port on the PEX8718 is equipped with a Hot-Plug control/status register to support Hot-Plug capability through external logic via the I<sup>2</sup>C interface.

#### SerDes Power and Signal Management

The PEX8718 supports software control of the SerDes outputs to allow optimization of power and signal strength in a system. The PLX SerDes implementation supports four levels of power – off, low, typical, and high. The SerDes block also supports **loop-back modes**  and **advanced reporting of error conditions**, which enables efficient management of the entire system.

#### Interoperability

The PEX8718 is designed to be fully compliant with the PCI Express Base Specification r3.0, and is backwards compatible to PCI Express Base Specification r1.1 and r1.0a. Additionally, it supports **auto-negotiation**, **lane reversal**, and **polarity reversal**. Furthermore, the PEX8718 is tested for Microsoft Windows Logo compliance. All PLX switches undergo thorough interoperability testing in PLX's **Interoperability Lab** and **compliance testing at the PCI-SIG plug-fest**.



### PEX8718, PCI Express Gen3 Switch, 16 Lanes, 5 Ports

#### *performance*PAK<sup>™</sup>

Exclusive to PLX, *performance*PAK is a suite of unique and innovative performance features which allows PLX's Gen 3 switches to be the highest performing Gen 3 switches in the market today. The *performance*PAK features consists of Multicast, and Dynamic Buffer Pool.

#### SSC Isolation

The PEX8718 employs a multi-clock domain which allows the user to terminate Spread Spectrum Clock enabled domains. Terminating the SSC clock removes the need to pass a common clock across a backplane. The PEX8718 supports SSC isolation on four of its ports.

#### visionPAK<sup>™</sup>

Another PLX exclusive, *vision*PAK is a debug diagnostics suite of integrated hardware and software instruments that users can use to help bring their systems to market faster. *vision*PAK features consist of Performance Monitoring, SerDes Eye Capture, Error Injection, SerDes Loopback, and more.

#### **Performance Monitoring**

The PEX8718's real time performance monitoring allows users to literally "see" ingress and egress performance on each port as traffic passes through the switch using PLX's Software Development Kit (SDK). The monitoring is completely passive and therefore has no affect on overall system performance. Internal counters provide extensive granularity down to traffic & packet type and even allows for the filtering of traffic (i.e. count only Memory Writes).

#### SerDes Eye Capture

Users can evaluate their system's signal integrity at the physical layer using the PEX8718's SerDes Eye Capture feature. Using PLX's SDK, users can view the receiver eye of any lane on the switch. Users can then modify SerDes settings and see the impact on the receiver eye. Figure 5 shows a screenshot of the SerDes Eye Capture feature in the SDK.

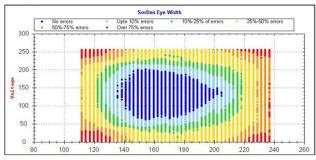


Figure 3. SerDes Eye Capture

#### Error Injection & SerDes Loopback

Using the PEX8718's Error Injection feature, users can inject malformed packets and/or fatal errors into their system and evaluate a system's ability to detect and recover from such errors. The PEX8718 also supports Internal Tx, External Tx, Recovered Clock, and Recovered Data Loopback modes.

### Applications

Suitable for **host-centric** as well as **peer-to-peer traffic patterns**, the PEX8718 can be configured for a wide variety of form factors and applications.

#### **Host Failover**

The PEX8718 can also be utilized in applications where host failover is required. In the below application (Figure 8), two hosts may be active simultaneously and controlling their own domains while exchange status information through doorbell registers or  $I^2C$  interface. The devices can be programmed to trigger fail-over if the heartbeat information is not provided. In the event of a failure, the surviving device will reset the endpoints connected to the failing CPU and enumerate them in its own domain without impacting the operation of endpoints already in its domain.

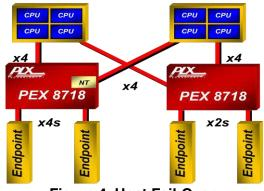


Figure 4. Host Fail-Over



## PEX8718, PCI Express Gen3 Switch, 16 Lanes, 5 Ports

### **Software Usage Model**

From a system model viewpoint, each PCI Express port is a virtual PCI to PCI bridge device and has its own set of PCI Express configuration registers. It is through the upstream port that the BIOS or host can configure the other ports using standard PCI enumeration. The virtual PCI to PCI bridges within the PEX8718 are compliant to the PCI and PCI Express system models. The Configuration Space Registers (CSRs) in a virtual primary/secondary PCI to PCI bridge are accessible by type 0 configuration cycles through the virtual primary bus interface (matching bus number, device number, and function number).

#### **Interrupt Sources/Events**

The PEX8718 switch supports the INTx interrupt message type (compatible with PCI 2.3 Interrupt signals) or Message Signaled Interrupts (MSI) when enabled. Interrupts/messages are generated by PEX8718 for hot plug events, doorbell interrupts, baseline error reporting, and advanced error reporting.

### **Development Tools**

PLX offers hardware and software tools to enable rapid customer design activity. These tools consist of a hardware module (PEX8718 RDK), hardware documentation (available at <u>www.plxtech.com</u>), and a Software Development Kit (also available at <u>www.plxtech.com</u>).

#### ExpressLane PEX8718 RDK

The PEX8718 RDK is a baseboard RDK containing the PEX8718 and multiple PCIe slots for connecting endpoints. The PEX8718 RDK can be used to test and

validate customer software, or used as an evaluation vehicle for PEX8718 features and benefits. The PEX8718 RDK provides everything that a user needs to get their hardware and software development started.

#### Software Development Kit (SDK)

PLX's Software Development Kit is available for download at <u>www.plxtech.com/sdk</u>. The software development kit includes drivers, source code, and GUI interfaces to aid in configuring and debugging the PEX8718.

Both *performance*PAK and *vision*PAK are supported by PLX's RDK and SDK, the industry's most advanced hardware- and software-development kits.

#### **Product Ordering Information**

Part Number	Description
PEX8718-AA80BI G	16-Lane, 5-Port PCI Express Gen 3 Switch, Pb-Free (19x19mm <sup>2</sup> )
PEX8718-AA RDK	PEX8718 Rapid Development Kit

PLX Technology, Inc. All rights reserved. PLX, the PLX logo, ExpressLane, Read Pacing and Dual Cast are trademarks of PLX Technology, Inc. All other product names that appear in this material are for identification purposes only and are acknowledged to be trademarks or registered trademarks of their respective companies. Information supplied by PLX is believed to be accurate and reliable, but PLX assumes no responsibility for any errors that may appear in this material. PLX reserves the right, without notice, to make changes in product design or specification.

Visit <u>www.plxtech.com</u> for more information.