imall

Chipsmall Limited consists of a professional team with an average of over 10 year of expertise in the distribution of electronic components. Based in Hongkong, we have already established firm and mutual-benefit business relationships with customers from, Europe, America and south Asia, supplying obsolete and hard-to-find components to meet their specific needs.

With the principle of "Quality Parts, Customers Priority, Honest Operation, and Considerate Service", our business mainly focus on the distribution of electronic components. Line cards we deal with include Microchip, ALPS, ROHM, Xilinx, Pulse, ON, Everlight and Freescale. Main products comprise IC, Modules, Potentiometer, IC Socket, Relay, Connector. Our parts cover such applications as commercial, industrial, and automotives areas.

We are looking forward to setting up business relationship with you and hope to provide you with the best service and solution. Let us make a better world for our industry!



Contact us

Tel: +86-755-8981 8866 Fax: +86-755-8427 6832 Email & Skype: info@chipsmall.com Web: www.chipsmall.com Address: A1208, Overseas Decoration Building, #122 Zhenhua RD., Futian, Shenzhen, China




PFC Series

Thick Film Power SMD Resistors







- TO-126 Pad Dimensions
- Extremely Low Profile
- Resistances from 0.1 Ohm to 51kOhms
- Power Rating to 25 Watts
- Resistance Tolerances to ±1%
- TCR to ±100ppm/K
- Isolated Back Plate

SPECIFICATIONS

Туре	PFC10 (TO-126)			
Power Rating with heatsink	25W (2.5W on Simple Solder Pad)			
Thermal Resistance Rthj-c	3.6 K/W			
Resistance Range	0.1 - 51K Ohms E12+ (includes 2.5, 4.0, 5.0, 8.0, and 16)			
Tolerances (others upon request)	1% / 5%			
Temperature Coefficient	100 ppm/K			
Operating Temperature	-55°C to 155°C			
Max Operating Voltage	√(P * R)			
Capacitance	1.44 pF			
Inductance	8.38 nH			
Withstanding Voltage	1500 VAC			
Insulation Resistance	Over 1,000 Megohm			
Resistor Material	Thick Film			
Test Conditions	Results			
Load Life	±1%	90 min ON, 30 min OFF, 1000 hrs @ 25C		
Humidity	±1%	90-95% RH, 0.1W, 1000 hrs @ 40C		
Temperature Cycle	±0.25%	-55C for 30 min, +155C for 30 min, 5 cycles		
Solder Heat	±0.1%	350C ±5C for 3 seconds		
Vibration	±0.25%	±0.25% IEC60068-2-6		

Ordering Information

Part Number - Resistance - Tolerance PFC10 10 Ohms 1%

Alhambra CA 91801 www.riedon.com 🖀 (626) 284-9901

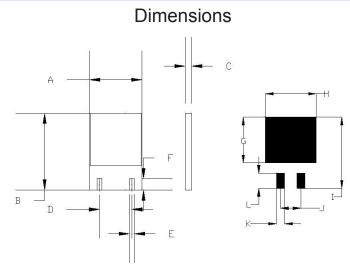
🗏 (626) 284-1704

PFC Series

Thick Film Power SMD Resistors



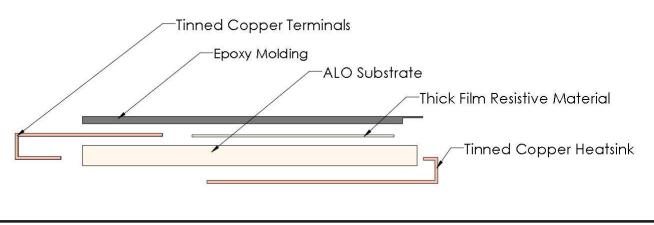
SPECIFICATIONS (continued)



Note: Back plate is isolated from both pins.

	PFC10 (TO-126)				
Dimension	mm	tol. (±mm)	inches	tol. (±inches)	
A	8.2	0.2	0.323	0.008	
В	12.0	0.2	0.472	0.008	
С	1.0	0.05	0.039	0.002	
D	5.08	0.1	0.2	0.004	
E	0.75	0.05	0.030	0.002	
F	1.78	0.05	0.070	0.002	
G	8.51	-	0.335	-	
н	8.80	-	0.346	-	
I	14.10	-	0.555	-	
J	5.08	-	0.2	-	
к	2.00	-	0.079	-	
L	3.8	-	0.150	-	

CHIP CONSTRUCTION (EXPLODED VIEW)



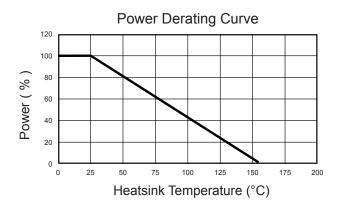
PFC Series

Thick Film Power SMD Resistors



SPECIFICATIONS (continued)

Derating

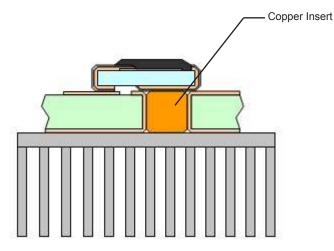


Power Rating Notes -

The PFC Series Resistors must be attached to a suitable heatsink. The maximum internal resistor temperature is 155°C. To specify an appropriate heatsink use the following formula :

$$\mathsf{R}_{_{\theta\mathsf{H}}} = \frac{\mathsf{T}_{_{\mathsf{MAX}}} - (\mathsf{P} \times \mathsf{R}_{_{\theta\mathsf{R}}}) - \mathsf{T}_{_{\mathsf{A}}}}{\mathsf{P}}$$

 $\begin{array}{ll} \mbox{Where:} & {\sf R}_{_{\theta H}} = \mbox{Thermal Resistance of Heatsink (K/W)} \\ & {\sf R}_{_{\theta R}} = \mbox{Thermal Resistance of Resistor (K/W)} \\ & {\sf T}_{_{MAX}} = \mbox{Maximum Temperature of Resistor} \\ & {\sf T}_{_{A}} = \mbox{Ambient Temperature of Heatsink (°C)} \\ & {\sf P} = \mbox{Power Through Resistor (W)} \end{array}$



Copper insert improves thermal conductivity to heatsink. Power ratings of 25W can be achieved through active cooling of the heatsink. For more general information on heatsinking please see our training module on heatsinking by clicking here.

