

Chipsmall Limited consists of a professional team with an average of over 10 year of expertise in the distribution of electronic components. Based in Hongkong, we have already established firm and mutual-benefit business relationships with customers from, Europe, America and south Asia, supplying obsolete and hard-to-find components to meet their specific needs.

With the principle of "Quality Parts, Customers Priority, Honest Operation, and Considerate Service", our business mainly focus on the distribution of electronic components. Line cards we deal with include Microchip, ALPS, ROHM, Xilinx, Pulse, ON, Everlight and Freescale. Main products comprise IC, Modules, Potentiometer, IC Socket, Relay, Connector. Our parts cover such applications as commercial, industrial, and automotives areas.

We are looking forward to setting up business relationship with you and hope to provide you with the best service and solution. Let us make a better world for our industry!



## Contact us

Tel: +86-755-8981 8866 Fax: +86-755-8427 6832

Email & Skype: info@chipsmall.com Web: www.chipsmall.com

Address: A1208, Overseas Decoration Building, #122 Zhenhua RD., Futian, Shenzhen, China







## **SMT Power Inductors**

Round wire Coils- PG1096NL series

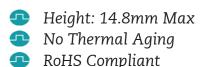




Inductance Range: 1.5uH to 82uH

Current Rating: up to 65Apk

Footprint: 26mm x 26mm Max



Electrical Specifications @ 25°C − Operating Temperature −40°C to 130°C¹									
Part Number	Inductance @ Irated² µH TYPICAL	Irated <sup>3</sup> (A)	Controlled Electrical Specs.		Saturation <sup>5</sup> Current Isat (A TYP)		Heating Current <sup>6</sup>	Core Loss Factor <sup>7</sup> (K2)	
			DCR <sup>4</sup> (mΩ) MAX	Inductance @ OAdc (µH ± 20%)	25°C	100°C	(A TYP)	(. <u>-</u> )	
PG1096.152NL	1.35	50	0.85	1.5	65	50.5	50	27.9	
PG1096.252NL	2.25	45	1.2	2.5	55	43	45	31	
PG1096.472NL	4.2	35	1.8	4.7	40	31	35	43.7	
PG1096.682NL	6	30	2	6.8	35	27.5	30	50.6	
PG1096.103NL	9	24.5	3.15	10	28	21.8	24.5	62	
PG1096.183NL	16	18.5	5	18	21	16.5	18.5	83.6	
PG1096.223NL	19.5	17	5.5	22	19	14.8	17	90.9	
PG1096.333NL	29.5	13.5	10.5	33	15.5	12	13.5	111.5	
PG1096.473NL	42.3	11	12.5	47	13	10	11	134.4	
PG1096.683NL	61	9.5	15	68	11	8.6	9.5	168.5	
PG1096.823NL	73.5	8.5	22	82	10	7.8	8.5	179.3	

#### Notes:

- Actual temperature of the component during system operation (ambient plus temperature rise) must be within the standard operating range.
- Inductance at Irated is a typical inductance value for the component taken at rated current.
- 3. The rated current as listed is either the saturation current (@ 25°C) or the heating current depending on which value is lower.
- 4. The DCR of the part is measured at an ambient temperature of 20°C±3°C from point a to b as shown below on the mechanical drawing.
- 5. The saturation current, Isat, is the current at which the component inductance drop by 20% (typical) at an ambient temperature. This current is determined by placing the component in the specified ambient environment and applying a short duration pulse current (to eliminate self-heating effect) to the component.
- 6. The heating current, Idc, is the DC current required to raise the component temperature by approximately 40°C. The heating current is determined by mounting the component on a typical PCB and applying current for 30 minutes. The temperature is measured by placing the thermocouple on top of the unit under test. Take note that the components' performance varies depending on the system condition. It is suggested that the component be tested at the system level, to verify the temperature rise of the component during system operation.

- 7. Core loss approximation is based on published core data:
  - Core Loss = K1 \*  $(f)^{1.42}$  \*  $(K2\Delta I)^{2.57}$  in mW
  - K1=2.86E-09 (2.50E-09 FOR PG1096.152NL)
  - f = switching frequency in KHz
  - K1 & K2 = core loss factors
  - $\Delta$ I= delta I across the component in Ampere
  - $K2\Delta I$ =one half of the peak to peak flux density across the component in Gauss
- 8. Unless otherwise specified, all testing is made at 100kHz, 0.1Vac
- Optional Tape & Reel packaging can be ordered by adding a "T" suffix to the part number (i.e. PG1096.223NL becomes PG1096.223NLT). Pulse complies with industry standard tape and reel specification EIA481. The tape and reel for this product has a width (W=44.0mm), pitch (Po=36.0mm) and depth (Ko=15.6mm).
- 10. The core is a conductive material so care should be taken when mounting this component over an exposed via or if the voltage across the terminals exceeds 24V. Trickle current through the core material may generate additional losses and potential overheating. Please contact Pulse to discuss an alternative solution if required.

pulseelectronics.com P745.D (08/16)

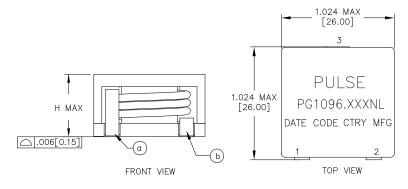
## **SMT Power Inductors**

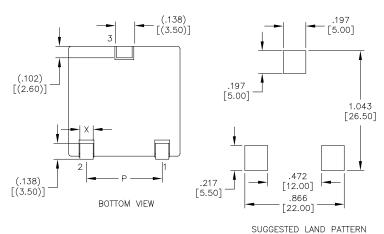
Round wire Coils- PG1096NL series



### Mechanicals Schematic

## PG1096.XXXNL







# \*PIN 3 IS FOR MECHANICAL SUPPORT ONLY AND HAS NO INTERNAL ELECTRICAL CONNECTION

Part Number	Lead Width (X) Ref	H (Height)	P (Pin Pitch)		
PG1096.152NL	3.0mm	13mm			
PG1096.252NL	3.0mm				
PG1096.472NL	3.0mm		17.00±1.00mm		
PG1096.682NL	3.0mm				
PG1096.103NL	3.0mm	14 0 00000			
PG1096.183NL	3.0mm				
PG1096.223NL	3.0mm	14.8mm			
PG1096.333NL	3.0mm				
PG1096.473NL	3.0mm				
PG1096.683NL	3.0mm				
PG1096.823NL	2.3mm		17.00±1.70mm		

Dimensions: Inches mm

Unless otherwise specified, all tolerences are  $\pm \frac{0.01}{0.25}$ 

2 pulseelectronics.com P745.D (08/16)

# **SMT Power Inductors**

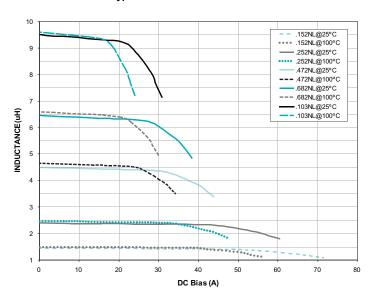
Round wire Coils- PG1096NL series



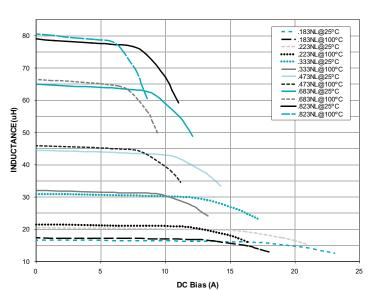
### **Inductance Charts**

### PG1096.XXXNL

#### Typical Inductance vs DC Bias



#### Typical Inductance vs DC Bias



#### For More Information

**Pulse Worldwide Pulse Europe Pulse China Headquarters Pulse North China Pulse South Asia Pulse North Asia** Pulse Electronics GmbH 135 Joo Seng Road Headquarters B402, Shenzhen Academy of Room 2704/2705 3F, No. 198 Aerospace Technology Bldg. 12220 World Trade Drive Am Rottland 12 Super Ocean Finance Ctr. #03-02 Zhongyuan Road 58540 Meinerzhagen 10th Kejinan Road 2067 Yan An Road West PM Industrial Bldg. San Diego, CA 92128 Zhongli City U.S.A. Germany High-Tech Zone Shanghai 200336 Singapore 368363 Taoyuan County 320 Nanshan District Taiwan R. O. C. China Shenzhen, PR China 518057 Tel: 886 3 4356768 Tel: 858 674 8100 Tel: 49 2354 777 100 Fax: 886 3 4356823 (Pulse) Tel: 86 755 33966678 Tel: 86 21 62787060 Tel: 65 6287 8998 Fax: 858 674 8262 Fax: 49 2354 777 168 Fax: 86 755 33966700 Fax: 86 2162786973 Fax: 65 6287 8998 Fax: 886 3 4356820 (FRE)

Performance warranty of products offered on this data sheet is limited to the parameters specified. Data is subject to change without notice. Other brand and product names mentioned herein may be trademarks or registered trademarks of their respective owners. © Copyright, 2016. Pulse Electronics, Inc. All rights reserved.

3 pulseelectronics.com P745.D (08/16)