# imall

Chipsmall Limited consists of a professional team with an average of over 10 year of expertise in the distribution of electronic components. Based in Hongkong, we have already established firm and mutual-benefit business relationships with customers from, Europe, America and south Asia, supplying obsolete and hard-to-find components to meet their specific needs.

With the principle of "Quality Parts, Customers Priority, Honest Operation, and Considerate Service", our business mainly focus on the distribution of electronic components. Line cards we deal with include Microchip, ALPS, ROHM, Xilinx, Pulse, ON, Everlight and Freescale. Main products comprise IC, Modules, Potentiometer, IC Socket, Relay, Connector. Our parts cover such applications as commercial, industrial, and automotives areas.

We are looking forward to setting up business relationship with you and hope to provide you with the best service and solution. Let us make a better world for our industry!



## Contact us

Tel: +86-755-8981 8866 Fax: +86-755-8427 6832 Email & Skype: info@chipsmall.com Web: www.chipsmall.com Address: A1208, Overseas Decoration Building, #122 Zhenhua RD., Futian, Shenzhen, China



## KHATOD® Optical Solutions for LED Lighting


Via Monfalcone, 41 20092 Cinisello Balsamo - Milan - Italy technical@khatod.com Tel. (+39) 02-660-136-95, Fax. (+39) 02-660-135-00

## **Clean Rectangular Beam Lens**

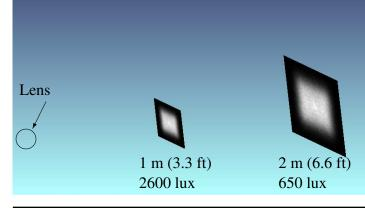
- Beam size at 1 m  $\approx$  A4 paper sheet ( $\approx 300 \times 200 \text{ mm}^2, 12 \times 8 \text{ inch}^2$ );
- Invariant performance for a wide range of LEDs;
- Excellent Uniformity > 85%;
- Clean Spot;
- Efficiency > 89%;
- 3 Pins provided for precise and robust mounting;
- Available in 35 mm, 46.8 mm, and 50 mm diameter;
- Optical Grade PMMA.


### Technical Department Product's Technical Brief






#### Illuminance values are computed for 200 lm LED







### **Typical Applications**

- Museum lighting;
- Desk lamps;
- Entertainment lighting;
- Architectural lighting;
- Stage lighting;
- Decorative lighting;
- Shop windows, halls & entrances;
- Inspection lines;
- Flashlights.

### **Part Number & Dimensions**

### **Beam Angle for Common LEDs**

- CREE XM-L, XP-E, XP-E2, XP-G, XP-G2, XT-E, XB-D, ...
- OSRAM OSLON SQUARE, BLACK, SSL 150, SSL 80, ...
- LUMILEDS LUXEON T, Z, H50-1, H50-2, Rebel, Rebel ES, ...
- LG Innotek 3535 2W/3W Ceramic PKG
- ... and more on http://www.khatod.com.

PL1672:  $\phi = 35.0$  mm, H = 21 mm PL1675:  $\phi = 50.0$  mm, H = 21 mm PL1738:  $\phi = 46.8$  mm, H = 21 mm