imall

Chipsmall Limited consists of a professional team with an average of over 10 year of expertise in the distribution of electronic components. Based in Hongkong, we have already established firm and mutual-benefit business relationships with customers from, Europe, America and south Asia, supplying obsolete and hard-to-find components to meet their specific needs.

With the principle of "Quality Parts, Customers Priority, Honest Operation, and Considerate Service", our business mainly focus on the distribution of electronic components. Line cards we deal with include Microchip, ALPS, ROHM, Xilinx, Pulse, ON, Everlight and Freescale. Main products comprise IC, Modules, Potentiometer, IC Socket, Relay, Connector. Our parts cover such applications as commercial, industrial, and automotives areas.

We are looking forward to setting up business relationship with you and hope to provide you with the best service and solution. Let us make a better world for our industry!



Contact us

Tel: +86-755-8981 8866 Fax: +86-755-8427 6832 Email & Skype: info@chipsmall.com Web: www.chipsmall.com Address: A1208, Overseas Decoration Building, #122 Zhenhua RD., Futian, Shenzhen, China





PM05S Series

SIP3, Single Output, Switching Regulator 0.5A, Package



FEATURES

- Efficiency up to 97%, Non-isolated
- SIP Package 11.5x7.5x10.2 mm
- Excellent Line/Loads Regulation
- Short Circuit Protection, Thermal Shutdown
- Low Ripple and Noise
- Operating Temperature range -40°C to +80°C
- Low Stand-by Current
- Wideinputrange (4.75V~32V)
- 3 Years Product Warranty



The PM05S series provides high efficiency switching regulators The high efficiency of these step-down converters allow an operating temperature up to 80°C at full-load without heatsink. The regulators come in a package which fits in the standard TO-220 footprint of linear regulators.

The high efficiency of up to 97% and low stand-by power consumption of these switching regulators offer a cost-efficient solution for different applications

These high efficiency DC/DC converters are the latest offering from a world leader in power systems technology and manufacturing — Delta Electronics, Inc..

Model List						
Model	Input	Output	Output Current	Max. capacitive	Efficiency	Efficiency
Number	Voltage	Voltage		Load	(typ.)	(typ.)
	(Range)		Max.		@Min. Vin	@Max. Vin
	VDC	VDC	mA	μF	%	%
PM05S015A		1.5	500	220	73	63
PM05S018A	4.75 ~ 32	1.8	500	220	82	71
PM05S025A	4.75 ~ 32	2.5	500	220	87	77
PM05S033A		3.3	500	220	91	81
PM05S050A	6.5 ~ 32	5	500	220	94	86
PM05S065A	8 ~ 32	6.5	500	220	95	88
PM05S090A	11 ~ 32	9	500	220	96	92
PM05S120A	15 ~ 32	12	500	220	97	94
PM05S150A	18 ~ 32	15	500	220	97	95

Input Characteristics

Parameter	Conditions	Min.	Тур.	Max.	Unit
Input Surge Voltage (1 sec. max.)		-0.3		34	VDC
Internal Filter Type		Capacitor			
Internal Power Dissipation				0.4	W
Short Circuit Input Power				1.5	W
Input Current	@No Load		5	7	mA



Output Characteristics

Parameter	(Conditions		Тур.	Max.	Unit	
Output Voltage Setting Accuracy				±2.0	±3.0	%Vnom.	
	Vin=Min. to Max.	1.5V to 6.5V		±0.2	±0.4	%	
Line Regulation	VITI=IVIITI. LO IVIAX.	9V to 15V	m Load Require	±0.1	±0.2	%	
Lood Doculation	lo=10% to 100%	1.5V to 6.5V		±0.4	±0.6	%	
Load Regulation	10=10% 10 100%	9V to 15V	±2 ±0 ±0 ±0 ±0 ±0 ±0 ±0 10 3 10 ± ± ± ± ± ± ±	±0.25	±0.4	%	
Min.Load		No minimum Load Requirement					
	1.5V to 6.5V			20	30	mV _{P-P}	
Ripple & Noise (20MHz)	ę	9V to 15V	m Load Require	30	40	mV _{P-P}	
Transient Recovery Time	500/ 1 -			100		µsec	
Transient Response Deviation	50% L0	ad Step Change		±2		%	
Temperature Coefficient					±0.015	%/°C	
Output Current Limit					1	Α	
Short Circuit Protection		Continuous					

General Characteristics							
Parameter	Conditions	Min.	Тур.	Max.	Unit		
I/O Isolation Voltage	none						
Switching Frequency		280	330	380	KHz		
MTBF(calculated)	MIL-HDBK-217F@25°C, Ground Benign	2,000,000			Hours		

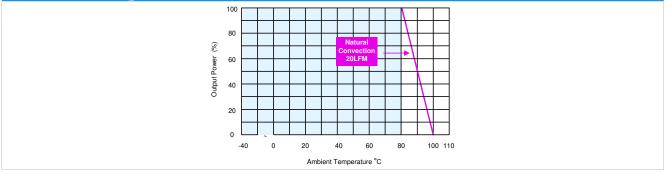
Environmental Characteristics							
Parameter	Conditions	Min.	Тур.	Max.	Unit		
Operating Ambient Temperature Range (See Power Derating	Natural Convection	-40		+90	°C		
Curve)							
Case Temperature				+100	°C		
Storage Temperature		-55		+125	°C		
Thermal Shutdown	Internal IC junction		160		°C		
Humidity (non condensing)				95	% rel. H		
Lead Temperature (1.5mm from case for 10Sec.)				260	°C		

EMC Characteristics

Parameter	Standards & Level	Performance				
Conducted EMI	Compliance to EN55022 and FCC part 15	Class B (See Page 3)				
Radiated Emissions	EN55022	Class B				
ESD	EN61000-4-2	Class A				
Radiated immunity	EN61000-4-3	Class A				
Fast transient (See Note 5)	EN61000-4-4	Class A				
Conducted immunity	EN61000-4-6	Class A				
Magnetic Field Immunity	EN61000-4-8	Class A				



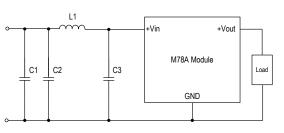
Power Derating Curve



Notes

- 1 Specifications typical at Ta=+25°C, resistive load, nominal input voltage, rated output current unless otherwise noted.
- 2 Ripple & Noise measurement bandwidth is 0-20 MHz.
- 3 All DC/DC converters should be externally fused at the front end for protection.
- 4 Other input and output voltage may be available, please contact factory.
- 5 The PM05S series can meet EN61000-4-4 by adding a capacitor across the input pins. Suggested capacitor CHEMI-CON KY 330µF/100V.
- 6 That "natural convection" is about 20LFM but is not equal to still air (0 LFM).
- 7 It needs to increase 1V for Vin(min) under high and low temperature.
- 8 Specifications are subject to change without notice.

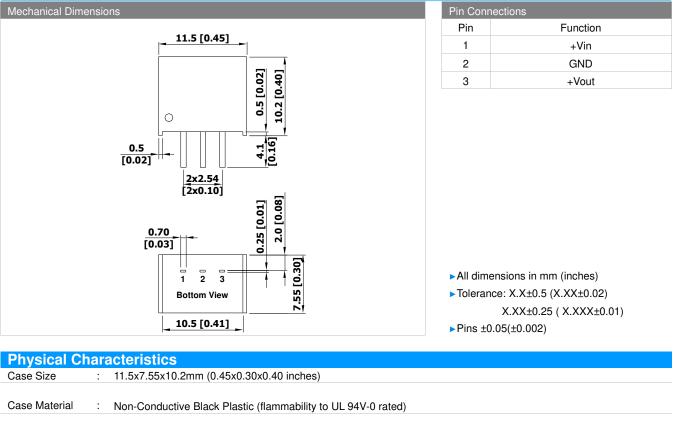
EMI-Filter to meet EN 55022, class A, class B; FCC part 15 , level A



Class	Model	C1	C2	C3	L1
Class A	PM05S series		4.7μF/50V 1206 MLCC	4.7µF/50V 1206 MLCC	Wurth Elektronik NO. 744774033
Class B	PM05S series	4.7µF/50V 1206 MLCC	4.7μF/50V 1206 MLCC	4.7µF/50V 1206 MLCC	Wurth Elektronik NO. 74477410



Mechanical Drawing



Part Numbering System

Р	М	05	S	033	Α		
Form factor	Family series	Watt	Number of Outputs	Output Voltage	Option Code		
P-SIP	M-Regulator	05:0.5AMP	S - Single	033:3.3VDC	A - Std. Functions		

WARRANTY

Delta offers a three(3) years limited warranty. Complete warranty information is listed on our web site or is available upon request from Delta.

Information furnished by Delta is believed to be accurate and reliable. However, no responsibility is assumed by Delta for its use, nor for any infringements of patents or other rights of third parties, which may result from its use. No license is granted by implication or otherwise under any patent or patent rights of Delta. Delta reserves the right to revise these specifications at any time, without notice.