

Chipsmall Limited consists of a professional team with an average of over 10 year of expertise in the distribution of electronic components. Based in Hongkong, we have already established firm and mutual-benefit business relationships with customers from, Europe, America and south Asia, supplying obsolete and hard-to-find components to meet their specific needs.

With the principle of "Quality Parts, Customers Priority, Honest Operation, and Considerate Service", our business mainly focus on the distribution of electronic components. Line cards we deal with include Microchip, ALPS, ROHM, Xilinx, Pulse, ON, Everlight and Freescale. Main products comprise IC, Modules, Potentiometer, IC Socket, Relay, Connector. Our parts cover such applications as commercial, industrial, and automotives areas.

We are looking forward to setting up business relationship with you and hope to provide you with the best service and solution. Let us make a better world for our industry!



Contact us

Tel: +86-755-8981 8866 Fax: +86-755-8427 6832

Email & Skype: info@chipsmall.com Web: www.chipsmall.com

Address: A1208, Overseas Decoration Building, #122 Zhenhua RD., Futian, Shenzhen, China








PatchRunner™ 7 Foot **Vertical Cable Managers**

specifications

The 7 foot vertical cable manager shall consist of a metal backbone with cable management fingers that align with EIA rack spacing. The fingers shall be molded out of plastic and provide integral bend radius control throughout the entire length. Individual fingers shall be able to be removed without the aid of a tool. The backbone shall have pass through holes with rolled edges that provide bend radius control. The manager shall accept a metal, hinged door that can open to the right or left. The manager shall accept plastic slack management spools that can be repositioned as required. The vertical panel shall be able to manage all the cable on the rack without the aid of horizontal cable managers.



technical information

Dual-sided vertical managers PRV6: PRV8: PRV10: PRV12: PRV15:	Dimensions: 83.9"H x 6.0"W x 16.4"D (2131mm x 152mm x 417mm) Dimensions: 83.9"H x 8.0"W x 16.4"D (2131mm x 203mm x 417mm) Dimensions: 83.9"H x 10.0"W x 16.4"D (2131mm x 253mm x 417mm) Dimensions: 83.9"H x 12.0"W x 16.4"D (2131mm x 305mm x 417mm) Dimensions: 83.9"H x 15.0"W x 16.4"D (2131mm x 381mm x 417mm)
Single-sided vertical managers PRVF6: PRVF8: PRVF10: PRVF12: PRVF15:	Dimensions: 83.9"H x 6.0"W x 9.7"D (2131mm x 152mm x 246mm) Dimensions: 83.9"H x 8.0"W x 9.7"D (2131mm x 203mm x 246mm) Dimensions: 83.9"H x 10.0"W x 9.7"D (2131mm x 253mm x 246mm) Dimensions: 83.9"H x 12.0"W x 9.7"D (2131mm x 305mm x 246mm) Dimensions: 83.9"H x 15.0"W x 9.7"D (2131mm x 381mm x 246mm)
Mounting options:	Mounts to all Panduit EIA racks
Packaging:	One vertical cable manager with assembly hardware and installation instructions: PRV8, 10, 12, and 15 series includes four each PRSP7 spools

key features and benefits

High-density	Minimizes area required for network layout, freeing up valuable floor space			
Curved fingers	Support cables as they transition to the vertical pathway eliminating the need for horizontal managers			
Individual fingers	Individual fingers can be removed (without the use of a tool) to provide a large open area when creating cable pathways			
	Aligns with rack spaces to simplify cable routing for moves, adds, and changes			
Integral bend radius control	Maintains cable bend radius ensuring network performance and system reliability			
Slack management spools	Organize and manage patch cord slack allowing for standardization of patch cord lengths			
Dual hinged door	Opens to the left or right to allow easy access to vertical pathway without having to completely remove door			
Snap-on vertical retainers	Can be placed on fingers to help retain cables in channel for improved cable management and appearance			

applications

PatchRunner™ 7 Foot Vertical Cable Managers are designed to manage high-density networking equipment in, up to, half the area required by traditional cable management systems. Molded cable management fingers, with integral bend radius control, combine with Panduit angled patch panels to eliminate the need for horizontal cable managers. This frees up rack space for additional patch panels, active equipment, or cable pathways reducing the

number of racks that may be required for the network layout. The reduction in square footage combined with fewer components ordered, inventoried and installed results in significant cost savings for the network infrastructure. When used with Panduit connectivity, patch cords, and racks, the user receives a complete cable management solution that maximizes density while minimizing the area required for their network.



Vartical	Cable M		7 Fact
vei ucai	Capie IVI	anagers -	· / Γυυι

Dual-sided

6" wide: PRV6 8" wide: PRV8 10" wide: PRV10 12" wide: PRV12 PRV15 15" wide:

Single-sided

6" wide: PRVF6 8" wide: PRVF8 10" wide: PRVF10 12" wide: PRVF12 15" wide: PRVF15

Dual Hinged Doors - 7 Foot

6" wide: PRD6BI 8" wide: PRD8BL 10" wide: PRD10BL 12" wide: PRD12BL 15" wide: PRD15BL

Optional Dual Hinged Doors - 7 Foot

6" wide: PFD6BI 8" wide: PED8BL 10" wide: PED10BL 12" wide: PED12BL

Standard EIA Racks – 7 Foot

19" wide #12-24

threaded rail: R₂P

23" wide #12-24 threaded rail:

R2PW

19" wide #12-24 threaded rail:

Mini-Com ® Angled Modular Patch Panels

24-port, 1 RU: CPPLA24WBLY 48-port, 1 RU: CPPA48HDWBLY 48-port, 2 RU: CPPLA48WBLY

R2P6S*

PatchRunner ™ High Capacity Horizontal Cable Managers

2 RU manager

front only:

PEHF2

3 RU manager front only: 4 RU manager

PEHF3

front only: PEHF4

Horizontal Managers for Pathways

2 RU: NCMHAEF2

NMF2 4 RU:

NCMHAEF4 NMF4

Cable routing

trough: CMT4

CMLT19 CMUT19

Accessories

7" front slack

management spool: PRSP7

5" rear slack

management spool: PRSP5 End panel: **PREP**

4 post rack

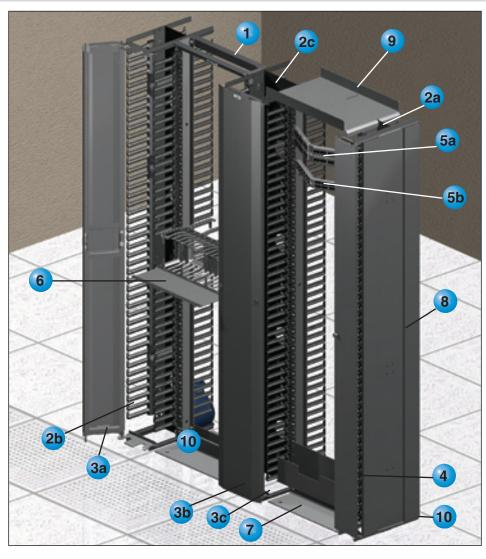
R4PWF top trough:

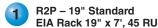
2 post rack

R2PPRVWF top trough: WR5E-X Cable retainer:

*Suitable for single sided managers. For information about 8' Vertical Cable Managers, please refer to: WW-RKSP24. Addtl' color also avail.: White (WH)

PatchRunner™ 7 Foot Vertical Cable Managers





PATCHRUNNER™ VERTICAL MANAGERS

- PRV6 6" wide
- PRV8 8" wide
- PRV12 12" wide

HINGED DOORS

- 3a PRD8 Dual Hinge, 8" wide
- PED12 Dual Hinge, 12" wide
- PRSHD6 Single Hinge, 6" wide (shown)

ANGLED MODULAR PATCH PANELS

- CPPLA48WBLY 2 RU, 48-Port
- CPPA48HDWBLY 1 RU, High **Density 48-Port**
- NM4 Cable Pathway, 4 RU
- CMT4 Trough, 4 RU
- PREP End Panel
- **CRTW Rack Top Trough**
- RFG6X8 Cool Boot™Raised Floor Air Sealing Grommet

cable capacity chart

Front Channel w/ Spool					Front Channel No Spool					Rear Channel					
Part Number	Channel Area (In²)	Cable Capacity				Cable Capacity				Cable Capacity					
		Cat. 6A-SD (0.240)	Cat. 6A (0.300)	Cat. 6 (0.240)	Cat. 5e (0.225)	Channel Area (In²)	Cat. 6A-SD (0.240)	Cat. 6A (0.300)	Cat. 6 (0.240)	Cat. 5e (0.225)	Channel Area (In²)	Cat. 6A-SD (0.240)	Cat. 6A (0.300)	Cat. 6 (0.240)	Cat. 5e (0.225)
PRV6* (Dual-Sided)	28.22	_	_	_	_	37.8	292	187	292	332	27.6	213	136	213	243
PRVF6* (Single-Sided)	28.22	_	_	_	_	37.8	292	187	292	332	_	_	_	_	_
PRV8* (Dual-Sided)	44.68	345	221	345	393	54.3	419	268	419	477	39.0	301	193	301	343
PRVF8* (Single-Sided)	44.68	345	221	345	393	54.3	419	268	419	477	_	_	_	_	_
PRV10* (Dual-Sided)	61.14	473	302	473	538	70.7	547	350	547	622	50.3	389	249	389	443
PRVF10* (Single-Sided)	61.14	473	302	473	538	70.7	547	350	547	622	_	_	_	_	_
PRV12* (Dual-Sided)	77.6	600	384	600	683	87.2	674	431	674	767	61.7	477	305	477	543
PRVF12* (Single-Sided)	77.6	600	384	600	683	87.2	674	431	674	767	_	_	_	_	_
PRV15* (Dual-Sided)	102.3	791	506	791	900	111.9	865	554	865	984	78.7	609	389	609	693
PRVF15* (Single-Sided)	102.3	791	506	791	900	111.9	865	554	865	984	_	_	_	_	_

Capacities are based on a fill rate of 35% to accommodate proper cable routing techniques.

For comparison, multiply by 1.5 for a fill rate of 50%. The above cable diameters represent the nominal Panduit cable diameter per performance level.

*For part numbers that are 8 foot tall, add "96" to the end of the part number.

WORLDWIDE SUBSIDIARIES AND SALES OFFICES

PANDUIT CANADA Markham, Ontario cs-cdn@panduit.com Phone: 800.777.3300

PANDUIT EUROPE LTD. London, UK cs-emea@panduit.com Phone: 44.20.8601.7200 PANDUIT SINGAPORE PTE. LTD. Republic of Singapore cs-ap@panduit.com Phone: 65.6305.7575

PANDUIT JAPAN Tokyo, Japan cs-japan@panduit.com Phone: 81.3.6863.6000 PANDUIT LATIN AMERICA Guadalajara, Mexico cs-la@panduit.com Phone: 52.33.3777.6000

PANDUIT AUSTRALIA PTY. LTD. Victoria, Australia cs-aus@panduit.com Phone: 61.3.9794.9020

For a copy of Panduit product warranties, log on to www.panduit.com/warranty



Visit us at www.panduit.com

Contact Customer Service by email: cs@panduit.com or by phone: 800.777.3300



