imall

Chipsmall Limited consists of a professional team with an average of over 10 year of expertise in the distribution of electronic components. Based in Hongkong, we have already established firm and mutual-benefit business relationships with customers from, Europe, America and south Asia, supplying obsolete and hard-to-find components to meet their specific needs.

With the principle of "Quality Parts, Customers Priority, Honest Operation, and Considerate Service", our business mainly focus on the distribution of electronic components. Line cards we deal with include Microchip, ALPS, ROHM, Xilinx, Pulse, ON, Everlight and Freescale. Main products comprise IC, Modules, Potentiometer, IC Socket, Relay, Connector. Our parts cover such applications as commercial, industrial, and automotives areas.

We are looking forward to setting up business relationship with you and hope to provide you with the best service and solution. Let us make a better world for our industry!



Contact us

Tel: +86-755-8981 8866 Fax: +86-755-8427 6832 Email & Skype: info@chipsmall.com Web: www.chipsmall.com Address: A1208, Overseas Decoration Building, #122 Zhenhua RD., Futian, Shenzhen, China





SERIES: PSK-10B | DESCRIPTION: AC-DC POWER SUPPLY

FEATURES

- up to 10 W continuous power
- universal input: 85~264 Vac
- compact encapsulated design
- \bullet single output from 5 Vdc \sim 24 Vdc
- short circuit, over voltage protection, over current protection
- 4000 Vac isolation
- no load power consumption <100 mW



ROHS CAN US CEFC

MODEL	output voltage	output current	output power	ripple and noise ¹	efficiency	
	(Vdc)	max (A)	max (W)	typ (mVp-p)	typ (%)	
PSK-10B-S5	5	2	10	100	79	
PSK-10B-S9	9	1.1	10	100	82.14	
PSK-10B-S12	12	0.85	10.2	120	82.32	
PSK-10B-S15	15	0.7	10.5	150	82.49	
PSK-10B-S24	24	0.45	10.8	240	82.49	

Notes: 1. At full load, nominal input, 20 MHz bandwidth oscilloscope, output terminated with 10 µF electrolytic and 0.1 µF ceramic capacitors. 2. All specifications are measured at Ta=25°C, nominal input voltage, and 75% rated output load unless otherwise specified.

PART NUMBER KEY

.....



INPUT

parameter	conditions/description	min	typ	max	units
voltage		85 120		264 370	Vac Vdc
frequency		47		63	Hz
current				0.3	А
inrush current	at 240 Vac, 25°C, cold start			50	А
leakage current				0.25	mA
no load power consumption	on			0.10	W

OUTPUT

parameter	conditions/description	min	typ	max	units
	5 Vdc output model			2,000	μF
	9 Vdc output model			1,100	μF
capacitive load	12 Vdc output model			850	μF
	15 Vdc output model			700	μF
	24 Vdc output model			450	μF
initial set point accuracy	at full load, 25°C		±2		%
line regulation	high line to low line at full load		±0.5		%
load regulation	10%~100% load		±3		%
hold-up time	at 115 Vac		12		ms
awitching frequency	at 115 Vac, full load	·	85		kHz
switching frequency	at 230 Vac, full load		2,000 1,100 850 700 450 ±2 ±0.5 ±3 12 85 65	kHz	
temperature coefficient			±0.05		%/°C

PROTECTIONS

parameter	conditions/description	min	typ	max	units
over voltage protection	hiccup, auto recovery				
over current protection		110			%
short circuit protection	hiccup, auto recovery				

SAFETY & COMPLIANCE

parameter	conditions/description	min	typ	max	units
isolation voltage	input to output		4,000		Vac
safety approvals	IEC62368-1/60950-1, EN62368-1/60950-1, UL6	IEC62368-1/60950-1, EN62368-1/60950-1, UL62368-1/60950-1			
safety class	class II				
EMI/EMC	EN 55032 Class B, FCC Part 15 Class B, EN 6100 6-3, EN 61000-3-2, EN 61000-3-3, EN 55024, EN 61204-3, EN 61000-6-1	0-			
MTBF	as per MIL-STD-217F, at 115 Vac, 25°C, GB	300,000			hours
life time	at 40°C, 75% load	3			years
RoHS	2011/65/EU				

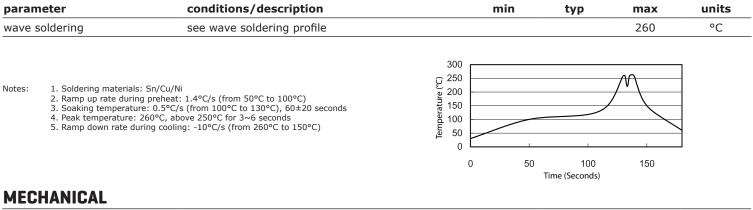
ENVIRONMENTAL

.....

parameter	conditions/description	min	typ	max	units
operating temperature	see derating curve	-25		70	°C
storage temperature		-40		85	°C
operating humidity	non-condensing			93	%
operating altitude			3000		m

.....

SOLDERABILITY



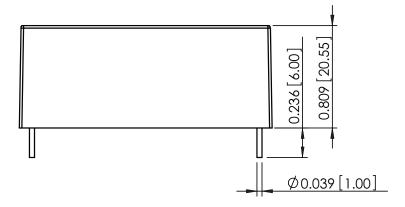
parameter	conditions/description	min	typ	max	units
dimensions	2.000 x 1.000 x 0.809 (50.80 x 25.40 x 20.55 mm)				inch
weight			45		g
cooling	natural convection				

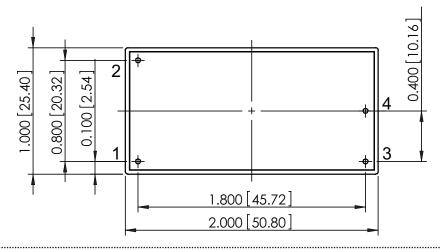
MECHANICAL DRAWING

units: inch [mm] tolerance: X.XXX = ± 0.020 [± 0.50]

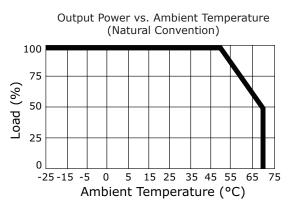
PIN CONNECTIONS				
PIN Function				
1	ACN			
2	ACL			
3	+Vout			
4	-Vout			

.....

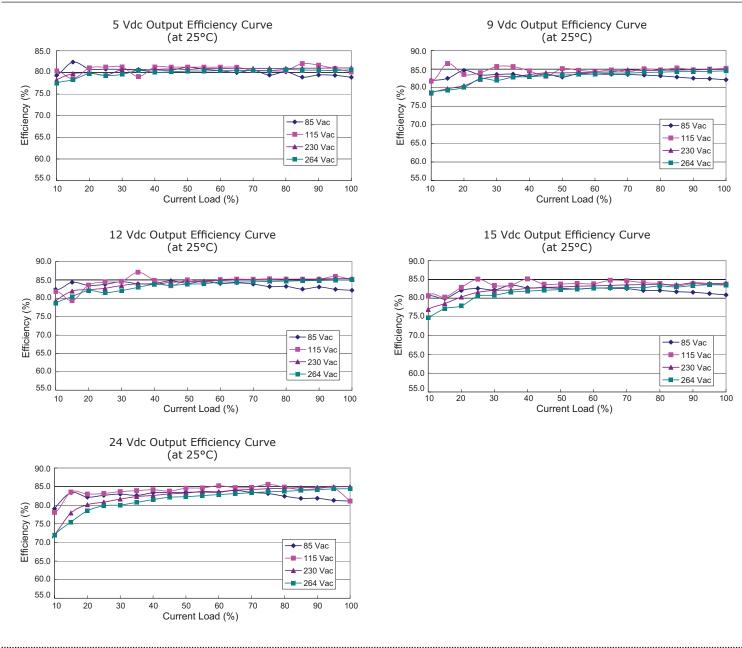




DERATING CURVE



EFFICIENCY CURVES



REVISION HISTORY

rev.	description	date
1.0	initial release	02/23/2017

The revision history provided is for informational purposes only and is believed to be accurate.



Headquarters 20050 SW 112th Ave. Tualatin, OR 97062 800.275.4899

Fax 503.612.2383 **cui**.com techsupport@cui.com

CUI offers a two (2) year limited warranty. Complete warranty information is listed on our website.

.....

CUI reserves the right to make changes to the product at any time without notice. Information provided by CUI is believed to be accurate and reliable. However, no responsibility is assumed by CUI for its use, nor for any infringements of patents or other rights of third parties which may result from its use.

.....

CUI products are not authorized or warranted for use as critical components in equipment that requires an extremely high level of reliability. A critical component is any component of a life support device or system whose failure to perform can be reasonably expected to cause the failure of the life support device or system, or to affect its safety or effectiveness.