

Chipsmall Limited consists of a professional team with an average of over 10 year of expertise in the distribution of electronic components. Based in Hongkong, we have already established firm and mutual-benefit business relationships with customers from, Europe, America and south Asia, supplying obsolete and hard-to-find components to meet their specific needs.

With the principle of "Quality Parts, Customers Priority, Honest Operation, and Considerate Service", our business mainly focus on the distribution of electronic components. Line cards we deal with include Microchip, ALPS, ROHM, Xilinx, Pulse, ON, Everlight and Freescale. Main products comprise IC, Modules, Potentiometer, IC Socket, Relay, Connector. Our parts cover such applications as commercial, industrial, and automotives areas.

We are looking forward to setting up business relationship with you and hope to provide you with the best service and solution. Let us make a better world for our industry!



Contact us

Tel: +86-755-8981 8866 Fax: +86-755-8427 6832

Email & Skype: info@chipsmall.com Web: www.chipsmall.com

Address: A1208, Overseas Decoration Building, #122 Zhenhua RD., Futian, Shenzhen, China










Data Sheet



PSL0102 series

Features

- · High Power White LEDs "SSML series"
- · Achieves operation temperature of 130°C
- · High reliability package due to anti-sulfur measures



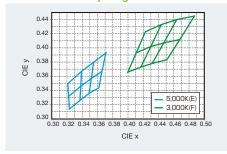


Specifications

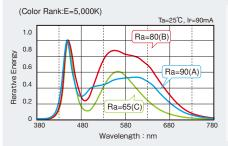
Part No.	Chip Structure	Emitting Color	Color Rending Index (Ra)	Ab	solute Max	imum Ratin	gs (Ta=25	Electrical and Optical Characteristics (Ta=25°C)										
				Power Dissipation P _D (mW)	Forward Current I _F (mA)	Peak Forward Current IFP(mA)	Operating Temperature Topr(°C)	Storage Temperature Tstg(°C)	Forward Voltage VF Typ.(V) IF(mA)		Chromaticity (x, y)	IF(mA)	Lumino Min. (cd)	Typ. (cd)	IF(mA)	Luminous Typ. (Im)	Flux Φν I _F (mA)	Luminous Efficiency (Im/W)
□PSL0102WBEA	InGaN		65	0.78									8.2	12	120	44		100
□PSL0102WBEB		White	80								(0.345, 0.352)	120	5.4	10.8		38		95
□PSL0102WBEC		(5,000K)	90					-40 to +130		120				8.2		30		75
□PSL0102WBED			74		200*1	400**2	-40 to +130						8.2	11.6		42	120	75
□PSL0102WBFA		White (3,000K)	65									120	5.4	10.6		37	120	93
□PSL0102WBFB			80								(0.437, 0.404)			8.5		31		78
□PSL0102WBFC			90											7		25		63
□PSL0102WBFD			75										8.2	10.6		37		93

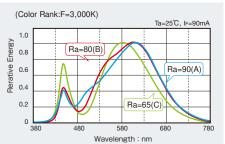
%1:Mounting condition must be carefully considered %2:Duty≦1/10, ≦10ms max.

White Chromaticity Diagram

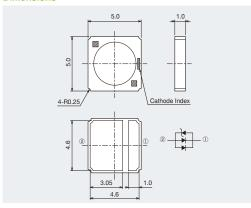


Spectram Data

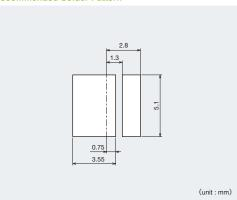




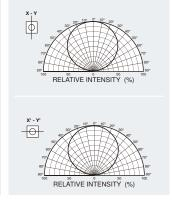
Dimensions



Recommended Solder Pattern

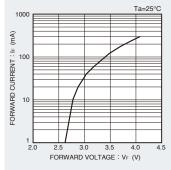


Viewing Angle



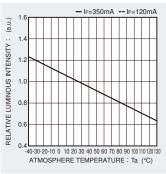
Electrical Characteristics Curves

Forward Current-Forward Voltage



PSL0101WBEA
PSL0101WBEB
PSL0101WBEC
PSL0101WBED
PSL0101WBFA
PSL0101WBFA
PSL0101WBFB
PSL0101WBFB
PSL0101WBFD

■ Luminous Intensity-Atmosphere Temperature ■ Derating



□PSL0101WBEA
□PSL0101WBEB
□PSL0101WBEC
□PSL0101WBEC
□PSL0101WBFA
□PSL0101WBFA
□PSL0101WBFB
□PSL0101WBFB
□PSL0101WBFD

WAXIMUM ADD COURSE TEMPERATURE : Ta (°C)

PSL0101WBEA
PSL0101WBEB
PSL0101WBEC
PSL0101WBED
PSL0101WBFA
PSL0101WBFA
PSL0101WBFC
PSL0101WBFD

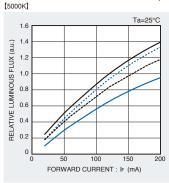
PSL0102WBEA

PSL0102WBEB

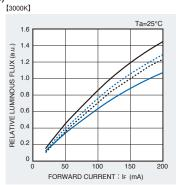
PSL0102WBEC

PSL0102WBED

Luminous Flux-Forward Current (PSL0102 series)



■ □PSL0102WBEA
□ □PSL0102WBEB
□ □PSL0102WBEC
□ □PSL0102WBED



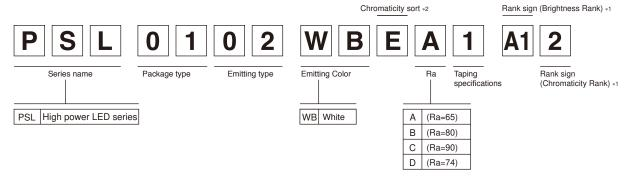
■ □PSL0102WBFA
■ □PSL0102WBFB
■ □PSL0102WBFC
■ □PSL0102WBFD

Rank Reference of Brightness

■White (WB)

Package structure	Package size	(mm)		91	92	A1	A2	B1	B2	C1	C2	D1	D2	E1	E2
				0 to 10	10 to 20	20 to 30	30 to 40	40 to 50	50 to 60	60 to 70	70 to 80	80 to 90	90 to 100	100 to 110	110~120
SSML	5050	1.0	120				PS	L0102WE	BEA						
						PSL0102WBEB									
						PSL0102WBEC									
						PSL			L0102WE	BED					
						PS	PSL0102WBFA								
						PSL0102WBFB									
					PS	L0102WE	.0102WBFC								
						PSL0102WBFD									

Part No. Construction



- *1 Concerning the Brightness rank
- Please refer to the rank chart above for luminous intensity classification.
- Please refer to the Specification sheet for color classification.
 Part name is individual for each rank.

- When shipped as sample, the part name will be a representative part name.
 General products are free of ranks. Please contact sales if rank appointment is needed.

 *2 Please refer to chromaticitydiagram.
- *Please refer to the Specification sheet about Taping specification.

Packing Specification

ROHM LED products are being shipped with desiccant (silica gel) concluded in moisture-proof bags.

Pasting the moisture sensitive label on the outer surface of the moisture-proof bags or enclosing the humidity indication card inside the bag is available upon request. Please contact the nearest sales office or distributer if necessary.

Notes

No copying or reproduction of this document, in part or in whole, is permitted without the consent of ROHM Co.,Ltd.

The content specified herein is subject to change for improvement without notice.

The content specified herein is for the purpose of introducing ROHM's products (hereinafter "Products"). If you wish to use any such Product, please be sure to refer to the specifications, which can be obtained from ROHM upon request.

Examples of application circuits, circuit constants and any other information contained herein illustrate the standard usage and operations of the Products. The peripheral conditions must be taken into account when designing circuits for mass production.

Great care was taken in ensuring the accuracy of the information specified in this document. However, should you incur any damage arising from any inaccuracy or misprint of such information, ROHM shall bear no responsibility for such damage.

The technical information specified herein is intended only to show the typical functions of and examples of application circuits for the Products. ROHM does not grant you, explicitly or implicitly, any license to use or exercise intellectual property or other rights held by ROHM and other parties. ROHM shall bear no responsibility whatsoever for any dispute arising from the use of such technical information.

The Products specified in this document are intended to be used with general-use electronic equipment or devices (such as audio visual equipment, office-automation equipment, communication devices, electronic appliances and amusement devices).

The Products specified in this document are not designed to be radiation tolerant.

While ROHM always makes efforts to enhance the quality and reliability of its Products, a Product may fail or malfunction for a variety of reasons.

Please be sure to implement in your equipment using the Products safety measures to guard against the possibility of physical injury, fire or any other damage caused in the event of the failure of any Product, such as derating, redundancy, fire control and fail-safe designs. ROHM shall bear no responsibility whatsoever for your use of any Product outside of the prescribed scope or not in accordance with the instruction manual.

The Products are not designed or manufactured to be used with any equipment, device or system which requires an extremely high level of reliability the failure or malfunction of which may result in a direct threat to human life or create a risk of human injury (such as a medical instrument, transportation equipment, aerospace machinery, nuclear-reactor controller, fuel-controller or other safety device). ROHM shall bear no responsibility in any way for use of any of the Products for the above special purposes. If a Product is intended to be used for any such special purpose, please contact a ROHM sales representative before purchasing.

If you intend to export or ship overseas any Product or technology specified herein that may be controlled under the Foreign Exchange and the Foreign Trade Law, you will be required to obtain a license or permit under the Law.



Thank you for your accessing to ROHM product informations. More detail product informations and catalogs are available, please contact us.

ROHM Customer Support System

http://www.rohm.com/contact/

