imall

Chipsmall Limited consists of a professional team with an average of over 10 year of expertise in the distribution of electronic components. Based in Hongkong, we have already established firm and mutual-benefit business relationships with customers from, Europe, America and south Asia, supplying obsolete and hard-to-find components to meet their specific needs.

With the principle of "Quality Parts, Customers Priority, Honest Operation, and Considerate Service", our business mainly focus on the distribution of electronic components. Line cards we deal with include Microchip, ALPS, ROHM, Xilinx, Pulse, ON, Everlight and Freescale. Main products comprise IC, Modules, Potentiometer, IC Socket, Relay, Connector. Our parts cover such applications as commercial, industrial, and automotives areas.

We are looking forward to setting up business relationship with you and hope to provide you with the best service and solution. Let us make a better world for our industry!



Contact us

Tel: +86-755-8981 8866 Fax: +86-755-8427 6832 Email & Skype: info@chipsmall.com Web: www.chipsmall.com Address: A1208, Overseas Decoration Building, #122 Zhenhua RD., Futian, Shenzhen, China

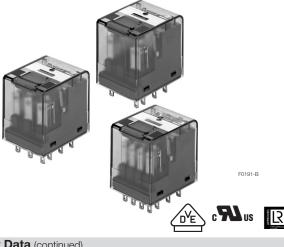




Miniature Relay PT

- 2 pole 12A, 3 pole 10A or 4 pole 6A, 2, 3 or 4 form C (CO) contacts
- DC or AC coil
- Switching performance up to 3000VA
- Relay height 29mm
- Mechanical indicator, optional LED and protection diode
- Manual test tab, optionally lockable
- White marking tabs

Typical applications Universal use in control and automation



Contact Data (continued)

Туре	Contact	Load	Cycle
UL 50	8		
PT 2	C (CO)	12A, 250VAC, general purpose, 70°C	6.00
PT 2	C (CO)	12A, 250VAC, resistive, 70°C	100x10
PT 2	A (NO) of C (CO)	12A, 250VAC, resistive, 70°C	100x10
PT 2	A (NO) of C (CO)	12A, 250VAC, resistive, 70°C	100x10
PT 3	C (CO)	10A, 250VAC, general purpose, 70°C	6.00
PT 3	C (CO)	10A, 250VAC, resistive, 70°C	100x1
PT 3	A (NO) of C (CO)	10A, 250VAC, resistive, 70°C	100x1
PT 3	B (NC) of C (CO)	10A, 250VAC, resistive, 70°C	100x1
PT 5	C (CO)	6A, 250VAC, general purpose, 70°C	6.00
PT 5	C (CO)	6A, 250VAC, resistive, 70°C	100x1
PT 5	A (NO) of C (CO)	6A, 250VAC, resistive, 70°C	100x1
PT 5	B (NC) of C (CO)	6A, 250VAC, resistive, 70°C	100x1
EN60	947-4-1		
PT 2	A (NO) of C (CO)	400VAC, 3.75A, AC3, opposite polarity	, 70°C
PT 2	A (NO) of C (CO)	230VAC, 1.7A, AC5b (400W lamp load)	
	() ()	opposite polarity, 70°C	
PT 3	A (NO) of C (CO)	250VAC, 2A, AC3, opposite polarity 70	°C
PT 3	A (NO) of C (CO)	230VAC, 1.7A, AC5b (400W lamp load)	,
	. , . ,	opposite polarity, 70°C	
PT 5	A (NO) of C (CO)	250VAC, 3A, AC3, same polarity 70°C	
PT 5	A (NO) of C (CO)	230VAC, 1.7A, AC5b (400W lamp load)	,
		same polarity, 70°C	
PT 2	A (NO) of C (CO)	DC coil, AC-15, 250VAC/4A, opposite	oolarity
	() ()	6.050	,
PT 3	A (NO) of C (CO)	DC coil, AC-15, 250VAC/4A, same pola	arity 6.08
PT 5	A (NO) of C (CO)	DC coil, AC-15, 250VAC/4A, same pola	arity 6.08
PT 2	A (NO) of C (CO)	AC coil, AC-15, 250VAC/2A, opposite p	olarity
		6.050	-
PT 3	A (NO) of C (CO)	AC coil, AC-15, 250VAC/2A, same pola	arity 6.05
PT 5	A (NO) of C (CO)	AC coil, AC-15, 250VAC/2A, same pola	arity 6.08
PT2/3	/5 A (NO) of C (CO)	DC-13, 24VDC/4A 6.050	-
Ma ala			
	anical endurance coil	30x10 ⁶ operations	
	coil	20x10 ⁶ operations	
AU	COII	ZUX TU [®] Operations	
Coil	Data		
3			

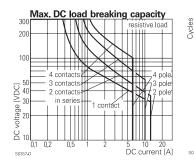
Coil Data	
Coil voltage range	6 to 220VDC
	6 to 230VAC
Operative range, IEC 61810	
DC coil, AC-coil 50Hz	2
AC coil 60 Hz at 70°C	90110% of rated voltage
Coil insulation system according UL	class 155 (F)

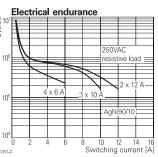
Approvals

VDE Cert. No. 40009108, UL E214025, Lloyds 00/20059 Technical data of approved types on request

Contact Data	PT2	PT3	PT5
Contact arrangement	2 form C	3 form C	4 form C
	2 CO	3 CO	4 CO
Rated voltage		240VAC	
Max. switching voltage	400VAC	400VAC	240VAC
Rated current	12A	10A	6A
Limiting making current, max. 20ms	24A	20A	12A
Limiting breaking current	12A	10A	6A
Limiting short-time current		300A/30ms	
Switching power	3000VA	2500VA	1500VA
Contact material	AgNi90/1	0, AgNi90/10	gold plated
Min. recommended contact load		12V at 10mA	
	gold p	plated: 20mV a	at 1mA
Initial voltage drop	30m	NV at 100mA/6	VDC
Frequency of operation			
with/without load		360/36000h-1	
Operate time typ., DC coil		15ms	
Release time typ., DC coil, without/	with PD	10/18ms	
Bounce time typ., DC coil, form A/fo	orm B	6/8ms	
Contact ratings			

Contact ratings			
Туре	Contact	Load	Cycles
IEC 61810			
PT 2 DC/AC coil	C (CO)	12A, 250VAC, cosφ=1, 70°C	70x10 ³
PT 2 DC/AC coil	A (NO) of C (CO)	9A, 250VAC, cosφ=1, 80°C	150x10 ³
PT 2 DC/AC coil	A (NO) of C (CO)	4A, 250VAC, cosφ=1, 80°C	300x10 ³
PT 3 DC/AC coil	C (CO)	10A, 250VAC, cosφ=1, 70°C	100x10 ³
PT 5 DC/AC coil	C (CO)	6A, 250VAC, cos q =1, 70°C	100x10 ³
		· · · · · · · · · · · · · · · · · · ·	





01-2017, Rev. 0117 www.te.com © 2015 Tyco Electronics Corporation, a TE Connectivity Ltd. company Datasheets and product specification according to IEC 61810-1 and to be used only together with the 'Definitions' section. Datasheets and product data is subject to the terms of the disclaimer and all chapters of the 'Definitions' section, available at http://relays.te.com/definitions

Datasheets, product data, 'Definitions' section, application notes and all specifications are subject to change. 1



Miniature Relay PT (Continued)

Coil Data (continued)

Coil vers	sions, DC co	il, standard			
Coil	Rated	Operate	Release	Coil	Rated coil
code	voltage	voltage	voltage	resistance	power
	VDC	VDC	VDC	$\Omega \pm 10\%^{(1)2)}$	mW
006	6	4.5	0.6	48	750
012	12	9.0	1.2	192	750
024	24	18.0	2.4	777	741
048	48	36.0	4.8	3072	750
060	60	45.0	6	4845 ¹⁾	743
110	110	82.5	11	16133 ²⁾	750
220	220	165.0	22	64533 ²⁾	750

Coil ve	Coil versions, DC coil with bipolar LED or LED and protection diode								
Coil co	ode	Rated	Operate	Release	Coil	Rated coil			
bipol.	LED+	voltage	voltage	voltage	resistance	+LED pwr.			
LED	PD ³)	VDC	VDC	VDC	$\Omega \pm 10\%^{(1)2)}$	mW			
L06	LA6	6	4.5	0.6	48	750+3.5			
L12	LB2	12	9.0	1.2	192	750+10			
L24	LC4	24	18.0	2.4	777	741+18			
L48	LE8	48	36.0	4.8	3072	750+38			
L60	LG0	60	45.0	6.0	4845 ¹⁾	743+56			
M10	MB0	110	82.5	11.0	16133 ²⁾	750+96.5			
N20	NC0	220	165.0	22.0	64533 ²⁾	750+202.5			

1) Coil resistance ±12%, 2) Coil resistance ±15%,

3) Protection diode PD; standard polarity: +A1/-A2

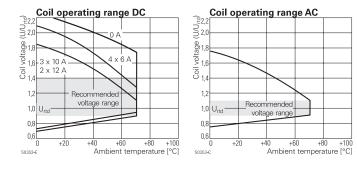
All figures are given for coil without pre-energization, at ambient temperature +23°C

Coil versions, AC coil, 50/60Hz

000.00								
Coil c	ode	Rated	Operate	Release	Coil	Rated coil		
STD	LED	voltage	voltage	voltage	resistance	power		
			50/60Hz	50/60Hz		50/60Hz		
		VAC	VAC	VAC	$\Omega \pm 10\%^{1)2)}$	VA		
506	R06	6	4.8/5.4	1.8	11	1.0/0.85		
512	R12	12	9.6/10.8	3.6	48	1.0/0.85		
524	R24	24	19.2/21.6	7.2	192	1.0/0.79		
548	R48	48	38.4/43.2	14.4	777	1.0/0.87		
560	R60	60	48.0/54.0	18.0	1306	1.0/0.87		
615	S15	115	92.0/103.5	34.5	4845 ¹⁾	1.0/0.86		
730	T30	230	184/207	69.0	19465 ²⁾	1.0/0.90		

1) Coil resistance ±12%, 2) Coil resistance ±15%

All figures are given for coil without pre-energization, at ambient temperature +23°C



Insulation Data	PT2	PT3	PT5
Initial dielectric strength			
between open contacts	1200V _{rms}	1200V _{rms}	1200V _{rms}
between contact and coil	2500V _{rms}	2500V _{rms}	2500V _{rms}
between adjacent contacts	2500V _{rms}	2500V _{rms}	2000V _{rms}
Initial surge withstand voltage			
between contact and coil	50	000V (1.2/50L	IS)
Clearance/creepage			
between contact and coil		≥3/4mm	
Material group of insulation parts		Illa	
Pollution degree		2	

Other Data

Material compliance: EU RoHS/ELV, China RoHS, REACH, Halogen content refer to the Product Compliance Support Center at

<u> </u>	ww.te.com/customersupport/rohssupportcenter
Ambient temperature	-40 to +70°C
Cold storage, IEC 60068-2	-1 -40°C/16h
Dry heat, IEC 60068-2-2	70°C/16h
Category of environmental	protection
IEC 61810	RTII - flux proof
Vibration resistance (function	onal),
form A (NO)/form B (NC)	7/4g
Shock resistance (functiona	al),
form A (NO)/form B (NC)	20/5g
Terminal type	PCB-THT, plug-in
	quick-connect
Cover retention, pull/push f	orce 100/100N
Weight	30g
Mounting distance, for mou	Inting on PCB 5mm
Resistance to soldering hea	at THT
IEC 60068-2-20	270°C/10s
Packaging unit	10/250pcs.

Accessories

 For details see datasheet
 Accessories Miniature Relay PT

 Note: indicated contact ratings and electrical endurance data for direct wiring of relays (according IEC 61810-1); for relays mounted on sockets deratings may apply.

Product Sets

Complete sets consisting of a relay	
mounted on a socket see	Package PT

2

Datasheets and product specification according to IEC 61810-1 and to be used only together with the 'Definitions' section.

Datasheets and product data is subject to the terms of the disclaimer and all chapters of the 'Definitions' section, available at http://relays.te.com/definitions

Datasheets, product data, 'Definitions' section, application notes and all specifications are subject to change.



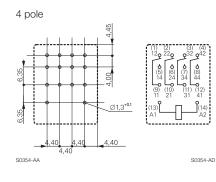
Miniature Relay PT (Continued)

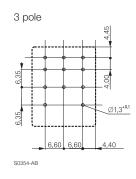
(4) 14 (7) (5) 24 (8) 21

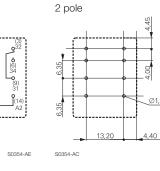
PCB version

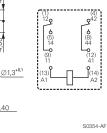
PCB layout / terminal assignment

Bottom view on pins









Circuit LED

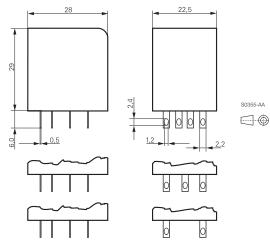
protection diode+LED





Dimensions

Solder- and plug-in terminals (standard version)



22.5 28 8 0,6 ΤŢ U .1±0.2 0,5 0,8



S0355-BB

Datasheets and product specification according to IEC 61810-1 and to be used only together with the 'Definitions' section.

Datasheets and product data is subject to the terms of the disclaimer and all chapters of the 'Definitions' section, available at http://relays.te.com/definitions

Datasheets, product data, 'Definitions' sec-tion, application notes and all specifications are subject to change.

3



Miniature Relay PT (Continued)

Product	code structure		Typical product code	PT	5	7	0	730
-							_	
Туре	Niziatura Dalau DT							
	Miniature Relay PT							
Contact a	arrangement							
2	2 form C contacts (2 CO contacts)							
3	3 form C contacts (3 CO contacts)							
5	4 form C contacts (4 CO contacts)							
Contact I	material					-		
7	AqNi 90/10, with test button	8	AgNi 90/10 gold plated, with test button					
2	AgNi 90/10, without test button	3	AgNi 90/10 gold plated, without test button					
Version	<u> </u>						1	
0	Standard, 2.8mm quick connect term.	1	PCB terminals					
Coil	· · · ·							_
Co	bil code: please refer to coil versions table							

Other types on request

Product code	Cont. Config.	Cont. material	Version	Coil	Coil	Part number
PT270024	2 form C	AgNi 90/10	AMP 2.8	DC coil	24VDC	4-1419111-2
PT270524	2 CO contacts	test button	connectors	AC coil	24VAC	4-1419111-8
PT270615					115VAC	5-1419111-0
PT270730					230VAC	5-1419111-1
PT270L24				DC coil+LED	24VDC	9-1415001-1
PT270R24				AC coil+LED	24VAC	1415002-1
PT270S15					115VAC	2-1415039-1
PT270T30					230VAC	3-1415002-1
PT271024			PCB terminals	DC coil	24VDC	5-1419111-3
PT271524				AC coil	24VAC	5-1419111-6
PT271615					115VAC	4-1419135-0
PT271730					230VAC	5-1419111-8
PT370024	3 form C	AqNi 90/10	AMP 2.8	DC coil	24VDC	6-1419111-1
PT370524	3 CO contacts	test button	connectors	AC coil	24VAC	6-1419111-6
PT370615					115VAC	6-1419111-8
PT370730					230VAC	6-1419111-9
PT370L24				DC coil+LED	24VDC	5-1415002-1
PT370R24				AC coil+LED	24VAC	7-1415002-1
PT370S15					115VAC	9-1415039-1
PT370T30				-	230VAC	9-1415002-1
PT371024			PCB terminals	DC coil	24VDC	7-1419111-1
PT371524				AC coil	24VAC	7-1419111-3
PT371615				710 001	115VAC	1393154-8
PT371730					230VAC	7-1419111-5
PT570024	4 form C	AgNi 90/10	AMP 2.8	DC coil	24VDC	1-1393154-2
PT570524	4 CO contacts	test button	connectors	AC coil	24VAC	8-1419111-7
PT570615	4 00 001114015		00111001010	710 001	115VAC	9-1419111-0
PT570730				-	230VAC	9-1419111-1
PT570L24				DC coil+LED	24VDC	6-1415001-1
PT570LC4				DC coil+LED+PD	24000	7-1415541-0
PT570R24				AC coil+LED	24VAC	7-1415001-1
PT570S15					115VAC	7-1415003-1
PT570T30					230VAC	8-1415001-1
PT571024			PCB terminals	DC coil	230VAC 24VDC	9-1419111-3
PT571524			I OD terminais	AC coil	24VAC	9-1419111-6
PT571615				AC COI	115VAC	1-1393154-5
PT571730					230VAC	9-1419111-8
PT580024		AgNi 90/10	AMP 2.8	DC coil	230VAC 24VDC	1-1393154-7
PT580524		gold plated	connectors	AC coil	24VDC 24VAC	2-1393154-1
PT580524 PT580730		test button	CONNECTORS	AC COII	230VAC	2-1393154-1
PT580730 PT580L24		lesi bullon		DC coil+LED	230VAC 24VDC	5-1415026-1
PT580R24				AC coil+LED	24VDC 24VAC	
				AC COII+LED	24VAC 230VAC	6-1415026-1
PT580T30				DC aail		7-1415026-1
PT581024			PCB terminals		24VDC 230VAC	7-1419135-2
PT581730				AC coil	230VAC	2-1393154-3

4

Datasheets and product specification according to IEC 61810-1 and to be used only together with the 'Definitions' section.

Datasheets and product data is subject to the terms of the disclaimer and all chapters of the 'Definitions' section, available at <u>http://relays.te.com/definitions</u>

Datasheets, product data, 'Definitions' section, application notes and all specifications are subject to change.