

Chipsmall Limited consists of a professional team with an average of over 10 year of expertise in the distribution of electronic components. Based in Hongkong, we have already established firm and mutual-benefit business relationships with customers from, Europe, America and south Asia, supplying obsolete and hard-to-find components to meet their specific needs.

With the principle of "Quality Parts, Customers Priority, Honest Operation, and Considerate Service", our business mainly focus on the distribution of electronic components. Line cards we deal with include Microchip, ALPS, ROHM, Xilinx, Pulse, ON, Everlight and Freescale. Main products comprise IC, Modules, Potentiometer, IC Socket, Relay, Connector. Our parts cover such applications as commercial, industrial, and automotives areas.

We are looking forward to setting up business relationship with you and hope to provide you with the best service and solution. Let us make a better world for our industry!



# Contact us

Tel: +86-755-8981 8866 Fax: +86-755-8427 6832

Email & Skype: info@chipsmall.com Web: www.chipsmall.com

Address: A1208, Overseas Decoration Building, #122 Zhenhua RD., Futian, Shenzhen, China













DC-DC CONVERTERS

POLA Non-isolated

NEW Product



- 30 A output current
- 5 V input voltage
- Wide-output voltage adjust (0.8 Vdc to 3.6 Vdc)
- Auto-track™ sequencing\*
- Margin up/down controls
- Pre-bias start-up capability
- Efficiencies up 94%
- Output ON/OFF inhibit
- Output voltage sense
- Point-of-Load-Alliance (POLA) compatible
- Available RoHS compliant

The PTH05030 is a next generation series of non-isolated dc-dc converters offering some of the most advanced POL features available in the industry. The primary new feature provides for sequencing between multiple modules, a function, which is becoming a necessity for powering advanced silicon including DSP's, FPGA's and ASIC's requiring controlled power-up and power-down Other industry leading features include margin up/down controls, pre-bias start-up capability and efficiencies up to 94%. The PTH05030 has an input voltage of 4.5 Vdc to 5.5 Vdc and offers a wide 0.8 Vdc to 3.6 Vdc output voltage range with up to 30 A output current, which allows for maximum design flexibility and a pathway for future upgrades.







2 YEAR WARRANTY

All specifications are typical at nominal input, full load at 25 °C unless otherwise stated  $C_{in}$  = 1500  $\mu$ F,  $C_{out}$  = 0  $\mu$ F

**SPECIFICATIONS** 

#### **OUTPUT SPECIFICATIONS**

Voltage adjustability	(See Note 4)	0.8-3.6 Vdc
Setpoint accuracy		±2.0% Vo
Line regulation		±10 mV typ.
Load regulation		±12 mV typ.
Total regulation		±3.0% Vo
Minimum load		0 A
Ripple and noise	20 MHz bandwidth	40 mV pk-pk
Temperature co-efficient	-40 °C to +85 °C	±0.5% Vo
Transient response (See Note 5)	Overshoot	70 µs recovery time /undershoot 100 mV
Margin adjustment		±5.0% Vo

# INPUT SPECIFICATIONS

Input voltage range	(See Note 3)	4.5-5.5 Vdc
Input current	No load	10 mA typ.
Remote ON/OFF	(See Note 1)	Positive logic
Start-up time		1 V/ms
Undervoltage lockout		3-4.35 Vdc typ.
Track input voltage	Pin 11 (See Note 6, 7)	±0.3 Vin

## EMC CHARACTERISTICS

Electrostatic discharge Conducted immunity EN61000-4-2, IEC801-2 EN61000-4-6 EN61000-4-3

#### **GENERAL SPECIFICATIONS**

Efficiency	(See Efficiency Table	e) 94% max.
Insulation voltage		Non-isolated
Switching frequency		275 kHz to 325 kHz
Approvals and standards		EN60950 UL/cUL60950
Material flammability		UL94V-0
Dimensions	(,	0 x 28.45 x 9.00 mm 70 x 1.120 x 0.354 in
Weight		10 g (0.35 oz)
MTBF	Telcordia SR-332	2,821,000 hours

#### **ENVIRONMENTAL SPECIFICATIONS**

Thermal performance (See Note 2)	Operating ambient, temperature	-40 °C to +85 °C		
(See Note 2)	Non-operating	-40 °C to +125 °C		
MSL ('Z' suffix only)	JEDEC J-STD-020C	Level 3		

#### **PROTECTION**

Short-circuit	Auto reset	47 A typ.
Thermal		Auto recovery

\*Auto-track™ is a trade mark of Texas Instruments

### **International Safety Standard Approvals**



UL/cUL CAN/CSA-C22.2 No. 60950-1-03/UL 60950-1, File No. E174104



TÜV Product Service (EN60950) Certificate No. B 04 06 38572 044 CB Report and Certificate to IEC60950, Certificate No. US/8292/UL





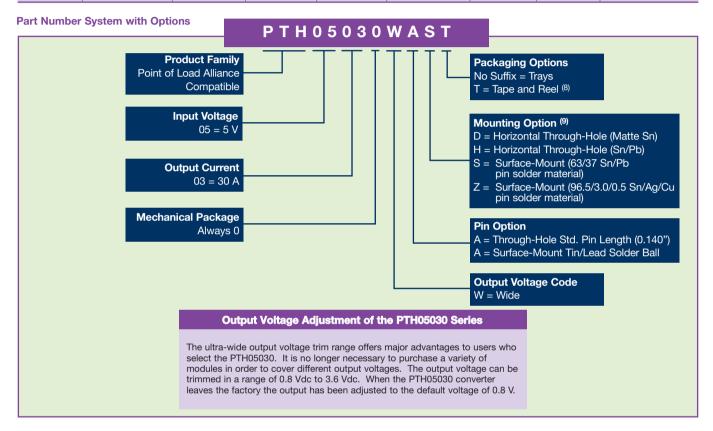


DC-DC CONVERTERS POLA Non-isolated

For the most current data and application support visit www.artesyn.com/powergroup/products.htm

**NEW Product** 

OUTPUT POWER	INPUT	OUTPUT	OUTPUT	OUTPUT	EFFICIENCY	REGU	LATION	MODEL
(MAX.)	VOLTAGE	VOLTAGE	(MIN.)	(MAX.)	(MAX.)	LINE	LOAD	NUMBER (9,10)
108 W	4.5-5.5 Vdc	0.8-3.6 Vdc	0 A	30 A	94%	±10 mV	±12 mV	PTH05030



#### **Notes**

Remote ON/OFF. Positive Logic

Pin 4 open; or V > Vin - 0.5 V Pin 4 GND; or V < 0.8 V (min - 0.2 V).

See Figure 1 for safe operating curve.

- A 1,500 µF electrolytic input capacitor is required for proper operation. The capacitor must be rated for a minimum of 900 mA rms of ripple
- An external output capacitor is not required for basic operation. Adding 330 µF of distributed capacitance at the load will improve the transient response.
- 1 A/ $\mu$ s load step, 50 to 100% I $_{omax}$ ,  $C_{out}$  = 330  $\mu$ F. If utilized Vout will track applied voltage by  $\pm 0.3$  V (up to Vo set point). The pre-bias start-up feature is not compatible with Auto-Track $^{TM}$ . This is because when the module is under Auto-Track™ control, it is fully active and will sink current if the output voltage is below that of a back-feeding source. Therefore to ensure a pre-bias hold-off, one of the following two techniques must be followed when input power is first applied to the module. The Auto-Track  $^{\text{TM}}$  function must either be disabled, or the module's output held off using the Inhibit pin. Refer to Application Note 157 for more details.
- Tape and reel packaging only available on the surface-mount versions.
- To order Pb-free (RoHS compatible) surface-mount parts replace the mounting option 'S' with 'Z', e.g. PTH05030WAZ. To order Pb-free (RoHS compatible) through-hole parts replace the mounting option 'H' with 'D', e.g. PTH05030WAD.
- 10 NOTICE: Some models do not support all options. Please contact your local Artesyn representative or use the on-line model number search tool at http://www.artesyn.com/powergroup/products.htm to find a suitable alternative.

EFFICIENCY TABLE (I <sub>O</sub> = 20 A)					
EFFICIENCY					
86%					
87%					
89%					
90%					
91%					
93%					
94%					







DC-DC CONVERTERS POLA Non-isolated 3

For the most current data and application support visit www.artesyn.com/powergroup/products.htm

**NEW Product** 

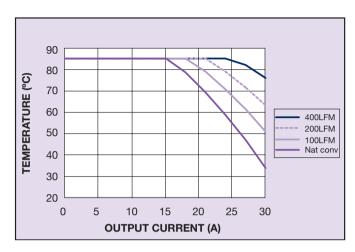


Figure 1 - Safe Operating Area
Vin = 5 V, Output Voltage = 3.3 V (See Note A)

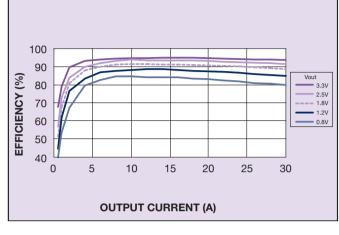


Figure 2 - Efficiency vs Load Current Vin = 5 V (See Note B)

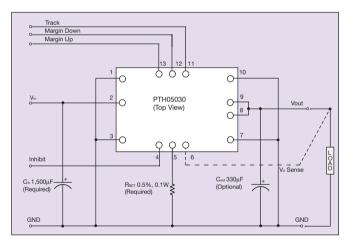


Figure 3 - Standard Application

#### Notes

- A SOA curves represent the conditions at which internal components are within the Artesyn derating guidelines.
   B Characteristic data has been developed from actual products tested at
- B Characteristic data has been developed from actual products tested at 25 °C. This data is considered typical data for the converter.







DC-DC CONVERTERS POLA Non-isolated 4

For the most current data and application support visit www.artesyn.com/powergroup/products.htm

**NEW Product** 

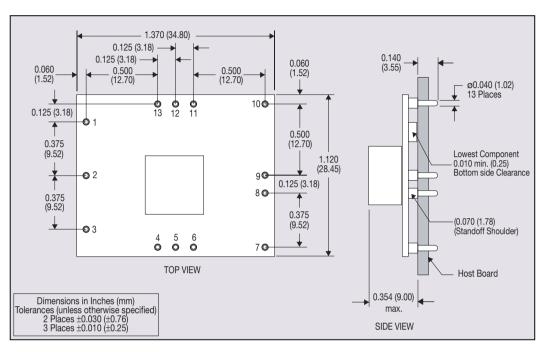
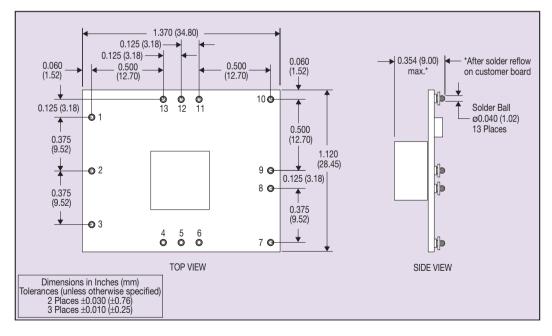


Figure 4 - Plated Through-Hole Mechanical Drawing



PIN CONNECTIONS			
PIN NO.	FUNCTION		
1	Ground		
2	Vin		
3	Ground		
4	Inhibit*		
5	Vo adjust		
6	Vo sense		
7	Ground		
8	Vout		
9	Vout		
10	Ground		
11 Track			
12	Margin down*		
13	Margin up*		

\*Denotes negative logic: Open = Normal operation Ground = Function active

Figure 5 - Surface-Mount Mechanical Drawing

Datasheet © Artesyn Technologies® 2005

The information and specifications contained in this datasheet are believed to be correct at time of publication. However, Artesyn Technologies accepts no responsibility for consequences arising from printing errors or inaccuracies. The information and specifications contained or described herein are subject to change in any manner at any time without notice. No rights under any patent accompany the sale of any such product(s) or information contained herein.

Please consult our website for the following items: 

Application Note

www.artesyn.com