imall

Chipsmall Limited consists of a professional team with an average of over 10 year of expertise in the distribution of electronic components. Based in Hongkong, we have already established firm and mutual-benefit business relationships with customers from, Europe, America and south Asia, supplying obsolete and hard-to-find components to meet their specific needs.

With the principle of "Quality Parts, Customers Priority, Honest Operation, and Considerate Service", our business mainly focus on the distribution of electronic components. Line cards we deal with include Microchip, ALPS, ROHM, Xilinx, Pulse, ON, Everlight and Freescale. Main products comprise IC, Modules, Potentiometer, IC Socket, Relay, Connector. Our parts cover such applications as commercial, industrial, and automotives areas.

We are looking forward to setting up business relationship with you and hope to provide you with the best service and solution. Let us make a better world for our industry!



Contact us

Tel: +86-755-8981 8866 Fax: +86-755-8427 6832 Email & Skype: info@chipsmall.com Web: www.chipsmall.com Address: A1208, Overseas Decoration Building, #122 Zhenhua RD., Futian, Shenzhen, China





Series PVD13NPbF

Microelectronic Power IC

HEXFET[®] Power MOSFET Photovoltaic Relay Single-Pole, Normally-Open, 0-100V DC, 550mA

General Description

The PVD13 Series DC Relay (PVD) is a single-pole, normally open, solid-state replacement for electromechanical relays used for general purpose switching of analog signals. It utilizes International Rectifier's HEXFET power MOSFET as the output switch, driven by an integrated circuit photovoltaic generator of novel construction. The output switch is controlled by radiation from a GaAlAs light emitting diode (LED), which is optically isolated from the photovoltaic generator.

The PVD13 Series overcomes the limitations of both conventional electromechanical and reed relays by offering the solid state advantages of long life, fast operating speed, low pick up power, bounce-free operation, low thermal offset voltages and miniature package. These advantages allow product improvement and design innovations in many applications such as process control, multiplexing, automatic test equipment and data acquisition.

The PVD13 can switch analog signals from thermocouple level to 100 Volts peak DC. Signal frequencies into the RF range are easily controlled and switching rates up to 450Hz are achievable. The extremely small thermally generated offset voltages allow increased measurement accuracies.


These relays are packaged in 8-pin, molded DIP packages and available with either thru-hole or surface-mount ("gull-wing") leads, in plastic shipping tubes.

Applications

- Process Control
- Data Acquisition
- Test Equipment
- Multiplexing and Scanning

Features

- Bounce-Free Operation
- 10¹⁰ Off-State Resistance
- 1,000 V/µsec dv/dt
- 5 mA Input Sensitivity
- 4,000 V_{BMS} I/O Isolation
- Solid-State Reliability
- UL Recognized
 - ESD Tolerance: 4000V Human Body Model 500V Machine Model



Part Identification

PVD1352NPbF PVD1354NPbF	thru-hole	
PVD1352NSPbF	surface-mount	
PVD1354NSPbF	(gull-wing)	

(HEXFET is the registered trademark for International Rectifier Power MOSFETs)

Electrical Specifications (-40°C \leq T_A \leq +85°C unless otherwise specified)

INPUT CHARACTERISTICS	PVD1352N	PVD1354N	Units
Minimum Control Current (see figures 1 and 2)			DC
For 500mA Continuous Load Current	2		mA@25°C
For 550mA Continuous Load Current	5	i	mA@40°C
For 350mA Continuous Load Current	5	i	mA@85°C
Maximum Control Current for Off-State Resistance at 25°C	10)	μA(DC)
Control Current Range (Caution: current limit input LED. See figure 6)	2.0 to 25		mA(DC)
Maximum Reverse Voltage	6.	0	V(DC)

OUTPUT CHARACTERISTICS	PVD1352N	PVD1354N	Units
Operating Voltage Range	0 to -	+ 100	V _(PEAK)
Maxiumum Load Current 40°C I LED 5mA	550		mA(DC)
Response Time @25°C (see figures 7 and 8)			
Max. T(on) @ 12mA Control, 50 mA Load, 100 VDC	1	50	μs
Max. T(off) @ 12mA Control, 50 mA Load, 100 VDC	1:	25	μs
Max. On-state Resistance 25°C (Pulsed) (fig. 4) 200 mA Load, 5mA Contro	1	.5	Ω
Min. Off-state Resistance 25°C @ 80 VDC (see figure 5)	10 ⁸	10 ¹⁰	Ω
Max. Thermal Offset Voltage @ 5.0mA Control	0	.2	µvolts
Min. Off-State dv/dt	10	00	V/µs
Typical Output Capacitance	2	0	pF @ 50VDC

GENERAL CHARACTERISTICS		(PVD1352N and PVD1354N)	Units
Dielectric Strength: Input-Output		4000	V _{RMS}
Insulation Resistance: Input-Output @ 90V _{DC}		10 ¹² @ 25°C - 50% RH	Ω
Maximum Capacitance: Input-Output		1.0	pF
Max. Pin Soldering Temperature (1.6mm below seating plane, 10 seconds max.)		+260	
Ambient Temperature Range:	Operating	-40 to +85	°C
	Storage	-40 to +100	

International Rectifier does not recommend the use of this product in aerospace, avionics, military or life support applications. Users of this International Rectifier product in such applications assume all risks of such use and indemnify International Rectifier against all damages resulting from such use.



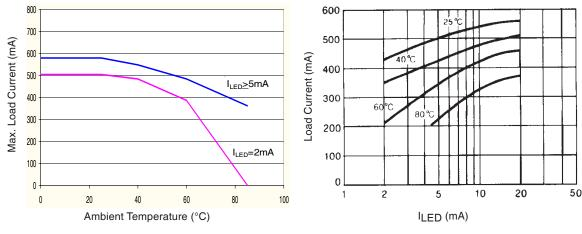
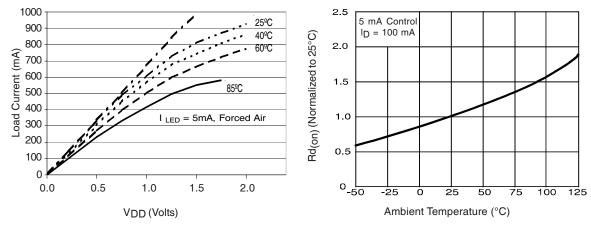
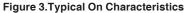


Figure 1. Current Derating Curves

Figure 2. Typical Control Current Requirements

Pulsed, 25ºC









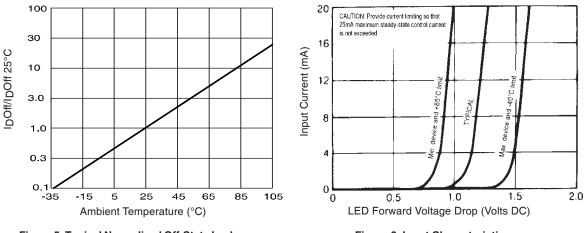


Figure 5. Typical Normalized Off-State Leakage



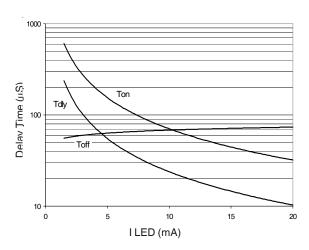


Figure 7. Typical Delay Times

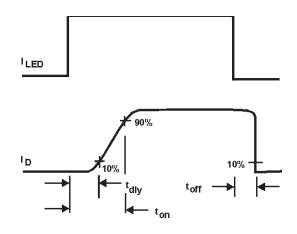


Figure 8. Delay Time Definitions



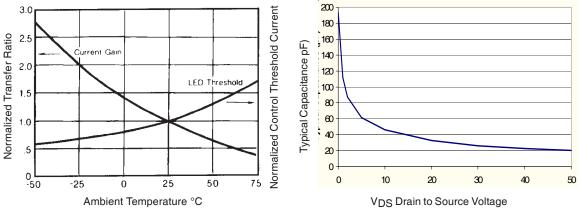
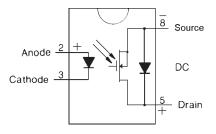


Figure 9. Typical Control Threshold and Transfer Ratio

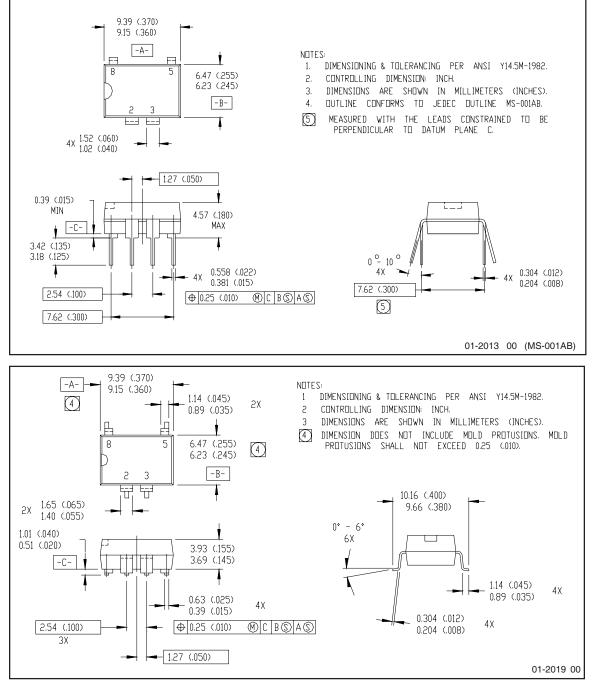
Figure 10. Typical Output Capacitance

Wiring Diagram





Case Outlines



Note: For the most current drawing please refer to IR website at: http://www.irf.com/package/

6



Qualification information[†]

Qualification level	Industrial (per JEDEC JESD47I ^{††} guidelines)	
	PVD1352NPbF	N/A
Moisture Sensitivity	PVD1354NPbF	IV/A
Level	PVD1352NSPbF	MSL4
	PVD1354NSPbF	(per JEDEC J-STD-020E & JEDEC J-STD-033C ^{††})
RoHS compliant	Yes	

† Qualification standards can be found at International Rectifier's web site: http://www.irf.com/product-info/reliability

t+ Applicable version of JEDEC standard at the time of product release

Revision History

Date	Comments
4/29/2015	 Added Qualification Information Table on page 7
	 Updated data sheet with new IR corporate template



IR WORLD HEADQUARTERS: 101 N. Sepulveda Blvd., El Segundo, California 90245, USA Data and specifications subject to change without notice To contact International Rectifier, please visit <u>http://www.irf.com/whoto-call/</u>