imall

Chipsmall Limited consists of a professional team with an average of over 10 year of expertise in the distribution of electronic components. Based in Hongkong, we have already established firm and mutual-benefit business relationships with customers from, Europe, America and south Asia, supplying obsolete and hard-to-find components to meet their specific needs.

With the principle of "Quality Parts, Customers Priority, Honest Operation, and Considerate Service", our business mainly focus on the distribution of electronic components. Line cards we deal with include Microchip, ALPS, ROHM, Xilinx, Pulse, ON, Everlight and Freescale. Main products comprise IC, Modules, Potentiometer, IC Socket, Relay, Connector. Our parts cover such applications as commercial, industrial, and automotives areas.

We are looking forward to setting up business relationship with you and hope to provide you with the best service and solution. Let us make a better world for our industry!



Contact us

Tel: +86-755-8981 8866 Fax: +86-755-8427 6832 Email & Skype: info@chipsmall.com Web: www.chipsmall.com Address: A1208, Overseas Decoration Building, #122 Zhenhua RD., Futian, Shenzhen, China



International **TOR** Rectifier

Series PVR33NPbF

Microelectronic Power IC HEXFET® Power MOSFET Photovoltaic Relay Dual-Pole, Normally-Open 0-300V AC/DC, 165mA

General Description

The PVR33 Series AC/DC Relay is a dual-pole, normally open, solid-state replacement for electromechanical relays used for general purpose switching of analog signals. It utilizes International Rectifier's HEXFET power MOSFETs as the output switches, driven by an integrated circuit photovoltaic generator of novel construction. The output switch is controlled by radiation from a GaAIAs light emitting diode (LED), which is optically isolated from the photovoltaic generator.

The PVR33 Series overcomes the limitations of both conventional electromechanical and reed relays by offering the solid state advantages of long life, fast operating speed, low pick up power, bounce-free operation, low thermal offset voltages and miniature package. These advantages allow product improvement and design innovations in many applications such as process control, multiplexing, automatic test equipment and data acquisition.

The PVR33 can switch analog signals from thermocouple level to 300 Volts peak AC or DC polarity. Signal frequencies into the RF range are easily controlled and switching rates up to 350Hz are achievable. The extremely small thermally generated offset voltages allow increased measurement accuracies.

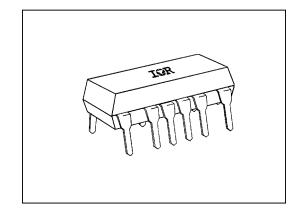
These relays are packaged in 16-pin, molded DIP packages and available with thru-hole leads, in plastic shipping tubes.

Applications

- Process Control
- Data Acquisition
- Test Equipment
- Multiplexing and Scanning

Features

- Bounce-Free Operation
- 10¹⁰ Off-State Resistance
- 1,000 V/µsec dv/dt
- 0.2 µV Thermal Offset
- 5 mA Input Sensitivity
- 1,500 V_{RMS} I/O Isolation
- Solid-State Reliability



Part Identification

PVR2300NPbF PVR3300NPbF PVR3301NPbF

(HEXFET is the registered trademark for International Rectifier Power MOSFETs)

Electrical Specifications (-40°C \leq T_A \leq +85°C unless otherwise specified)

INPUT CHARACTERISTICS		Units
Minimum Control Current A Connection (see figure 1)		DC
For 170 Continuous Load Current	2.0	mA@25°C
For 165 Continuous Load Current	5.0	mA@40°C
For 130 Continuous Load Current	5.0	mA@85°C
Minimum Turn-Off Current	10	μA(DC)
Minimum Turn-Off Voltage	0.6	V(DC)
Control Current Range (Caution: current limit input LED. See figure 6)	2.0 to 25	mA(DC)
Maximum Reverse Voltage	6.0	V(DC)

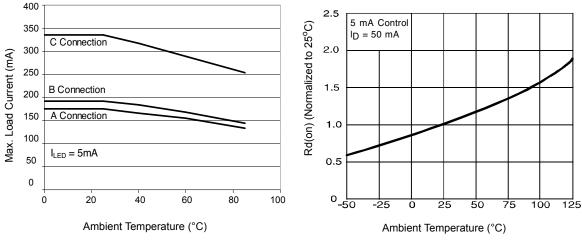
OUTPUT CHARACTERISTICS		PVR2300N	PVR3300N, PVR3301N	Units
Operating Voltage Range		±200	±300	V(peak)
Maxiumum Load Current 40°C ILED = 5mA (see fig	jure 1)		•	
AC ((A Connection)		165	mA (peak)
DC ((B Connection)		180	mA(DC)
DC (C Connection)		310	mA(DC)
Response Time @25°C (see figures 7 and 8)				
Maximum T(on) @ 12mA Control, 100 mA Load, 100 VDC			150	μs
Maximum T(off) @ 12mA Control, 100 mA Load, 100 VDC			125	μs
Maximum On-state Resistance 25°C (Pulsed) (fig. 2) 50 mA	Load, 5mA Control			
AC ((A Connection)		24	Ω
DC ((B Connection)		12	Ω
DC (C Connection)		6	Ω
Minimum Off-state Resistance 25°C @ 160 VDC	PVR2300, PVR3300		10 ⁸	Ω
@ 240 VDC	PVR3301		10 ¹⁰	Ω
Maximum Thermal Offset Voltage @ 5.0mA Control			0.2	µvolts
Minimum Off-State dv/dt			1000	V/µs
Typical Output Capacitance (see figure 9)			6	pF @ 50VDC
GENERAL CHARACTERISTICS				Units
Dielectric Strength: Input-Output			1500	VRMS
Insulation Resistance: Input-Output @ 500Vbc			1012	Ω
Maximum Canacitance: Input-Output			1.0	nF

Maximum Capacitance: Input-Output		1.0	pF
aximum Lead Soldering Temperature (1.6mm below seating plane for 10 sec.)		260	°C
Ambient Temperature Range:	Operating	-40 to +85	°C
	Storage	-40 to +100	

International Rectifier does not recommend the use of this product in aerospace, avionics, military or life support applications. Users of this International Rectifier product in such applications assume all risks of such use and indemnify International Rectifier against all damages resulting from such use.

Series PVR33NPbF

International



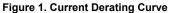


Figure 2. Typical On-Resistance

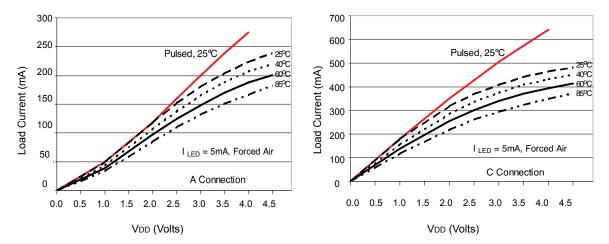


Figure 3. Typical On-Characteristic A Connection

Figure 4. Typical On-Characteristic C Connection

Series PVR33NPbF

International

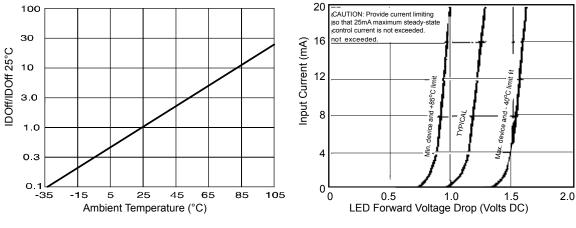


Figure 5. Typical Normalized Off-State Leakage



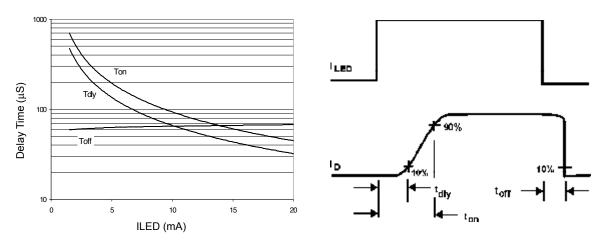


Figure 7. Typical Delay Times



International

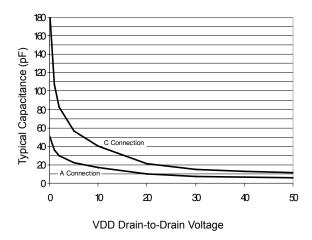
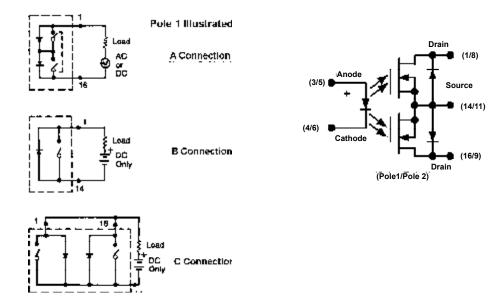


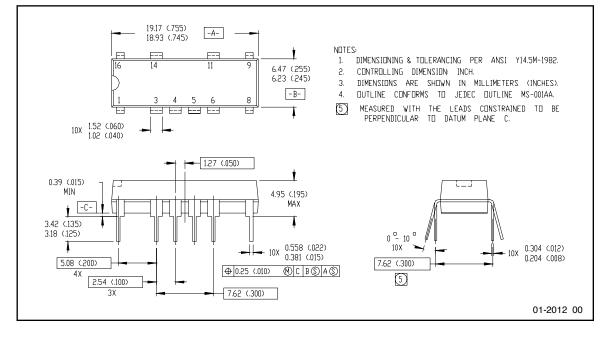
Figure 9. Typical Output Capacitance

Wiring Diagram

Schematic Diagram



Case Outline



International ICR Rectifier IR WORLD HEADQUARTERS: 233 Kansas St., El Segundo, California 90245 Tel: (310) 252-7105 Data and specifications subject to change without notice. 2/2008