

Chipsmall Limited consists of a professional team with an average of over 10 year of expertise in the distribution of electronic components. Based in Hongkong, we have already established firm and mutual-benefit business relationships with customers from, Europe, America and south Asia, supplying obsolete and hard-to-find components to meet their specific needs.

With the principle of "Quality Parts, Customers Priority, Honest Operation, and Considerate Service", our business mainly focus on the distribution of electronic components. Line cards we deal with include Microchip, ALPS, ROHM, Xilinx, Pulse, ON, Everlight and Freescale. Main products comprise IC, Modules, Potentiometer, IC Socket, Relay, Connector. Our parts cover such applications as commercial, industrial, and automotives areas.

We are looking forward to setting up business relationship with you and hope to provide you with the best service and solution. Let us make a better world for our industry!



Contact us

Tel: +86-755-8981 8866 Fax: +86-755-8427 6832

Email & Skype: info@chipsmall.com Web: www.chipsmall.com

Address: A1208, Overseas Decoration Building, #122 Zhenhua RD., Futian, Shenzhen, China







Series PVT412PbF

Microelectronic Power IC

HEXFET® Power MOSFET Photovoltaic Relay Single-Pole, Normally-Open, 0-400V, 140mA AC/DC

General Description


The PVT412 Series Photovoltaic Relay is a single-pole, normally open solid-state relay that can replace electromechanical relays in many applications. It utilizes International Rectifier's proprietary HEXFET power MOSFET as the output switch, driven by an integrated circuit photovoltaic generator of novel construction. The output switch is controlled by radiation from a GaAlAs light emitting diode (LED) which is optically isolated from the photovoltaic generator.

These SSRs are specifically designed for worldwide telecom applications. PVT412L employs an active current-limiting circuitry enabling it to pass FCC Part 68 and other regulatory agency current surge requirements when overvoltage protection is provided. PVT412 does not employ the current-limiting circuitry and offers lower on-state resistance. Series PVT412 Relays are packaged in a 6-lead molded DIP package with either thru-hole or surface mount ('gull-wing') terminals. It is available in standard plastic shipping tubes or on tape-and-reel. Please refer to part identification information opposite.

Features

- HEXFET Power MOSFET output
- Bounce-free operation
- 4,000 V_{RMS} I/O isolation
- Load current limiting
- Linear AC/DC operation
- Solid-State Reliability
- UL recognized and BABT certified;
- ESD Tolerance:

4000V Human Body Model 500V Machine Model



Applications

- On/Off Hook switch
- Dial-Out relay
- Ring relay
- General switching

Part Identification

PVT412LPbF PVT412LSPbF PVT412LS-TPbF

PVT412PbF PVT412SPbF PVT412S-TPbF current limit, thru-hole current limit, surface-mount current limit, surface-mount, tape and reel no current limit, thru-hole no current limit, surface-mount no current limit, surface-mount tape and reel

(HEXFET is the registered trademark for International Rectifier Power MOSFETs)



Electrical Specifications (- 40° C \leq T_A \leq + 85° C unless otherwise specified)

INPUT CHARACTERISTICS	Part Numbers	Units
	PVT412L PVT412	
Minimum Control Current (see figures 1 and 2)	3.0	mA
Maximum Control Current for Off-State Resistance	0.4	mA
Control Current Range (Caution: current limit input LED, see figure 6)	3.0 to 25	mA
Maximum Reverse Voltage	6.0	V

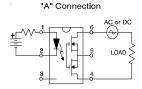
OUTPUT CHARACTERISTICS	PVT4	112L	PVT412	
Operating Voltage Range	0 to ±400		V(DC or AC peak)	
Maximum Load Current @ T _A =+40°C 5mA Control (see figures1 and 2)				
A Connection	12	0	140	mA (AC or DC)
B Connection	13	0	150	mA (DC)
C Connection	20	0	210	mA (DC)
Maximum On-State Resistance @Ta=+25°C				
For 50mA Pulsed Load, 5mA Control (see figure 4)				
A Connection	3	5	27	Ω
B Connection	18	3	14	Ω
C Connection	9		7	Ω
Maximum Off-State Leakage @T _A =+25°C, ±400V (see figure 5)	1.0		μA	
Current Limit @T _A =+25°C, For 5mA Control Current:				
Connection:	Α	С		
Minimum	130	260	n/a	mA
Maximum	220	440	n/a	mA
Complies with FCC Part 68 Surge Requirements*	уе	s	yes	
Maximum Turn-On Time @TA=+25°C (see figure 7)				
For 50mA, 100 V _{DC} load, 5mA Control	2.0		.0	ms
Maximum Turn-Off Time @T _A =+25°C (see figure 7)				
For 50mA, 100 V _{DC} load, 5mA Control	0.5		.5	ms
Maximum Thermal Offset Voltage @ 5mA Control	5mA Control 0.5		μV	
Maximum Output Capacitance @ 50V _{DC}		1	2	pF

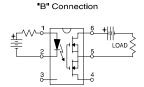
GENERAL CHARACTERISTICS		ALL MODELS	
Minimum Dielectric Strength, Input-Output		4000	V _{RMS}
Minimum Insulation Resistance, Input-Output @T _A =+	25°C, 50%RH, 100V _{DC}	10 ¹²	Ω
Maximum Capacitance, Input-Output		1.0	pF
Maximum Pin Soldering Temperature (10 seconds maximum)		+260	
Ambient Temperature Range:	Operating	-40 to +85	°C
	Storage	-40 to +100]

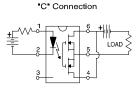
International Rectifier does not recommend the use of this product in aerospace, avionics, military or life support applications. Users of this International Rectifier product in such applications assume all risks of such use and indemnify International Rectifier against all damages resulting from such use.

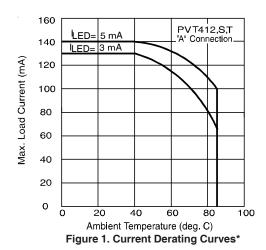


Connection Diagrams









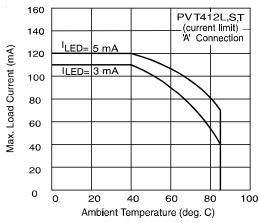


Figure 2. Current Derating Curves*

^{*} Derating of 'B' and 'C' connection at +85°C will be 70% of that specified at +40°C and is linear from +40°C to +85°C.

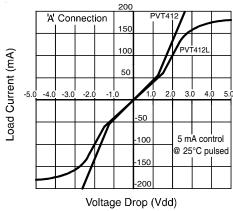


Figure 3. Linearity Characteristics

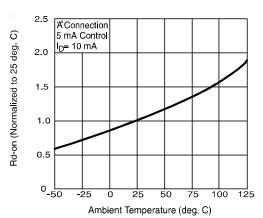


Figure 4. Typical Normalized On-Resistance



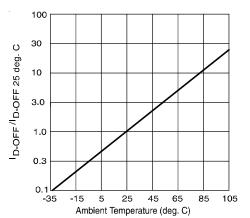


Figure 5. Typical Normalized Off-State Leakage

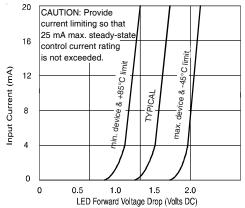


Figure 6. Input Characteristics (Current Controlled)

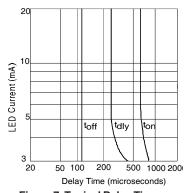


Figure 7. Typical Delay Times

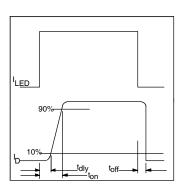


Figure 8. Delay Time Definitions

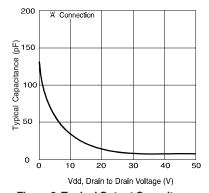
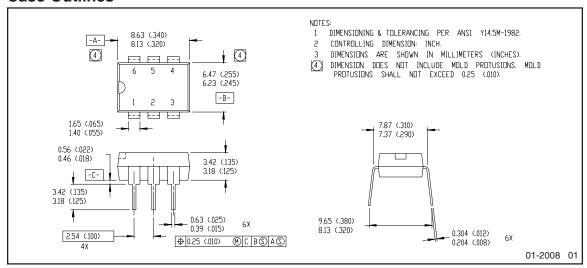
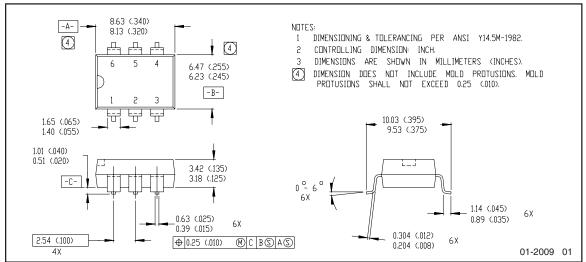


Figure 9. Typical Output Capacitance



Case Outlines





Note: For the most current drawing please refer to IR website at: http://www.irf.com/package/



Qualification information[†]

Qualification level	Industrial (per JEDEC JESD47I ^{††} guidelines)		
Moisture Sensitivity Level	PVT412LPbF	N/A	
	PVT412PbF	IN/A	
	PVT412LSPbF	MSL4	
	PVT412LS-TPbF		
	PVT412SPbF	(per JEDEC J-STD-020E & JEDEC J-STD-033C	
	PVT412S-TPbF		
RoHS compliant	Yes		

[†] Qualification standards can be found at International Rectifier's web site: http://www.irf.com/product-info/reliability

Revision History

Date	Comments
I 5/18/2015	Added Qualification Information Table on page 6
	Updated data sheet with new IR corporate template



IR WORLD HEADQUARTERS: 101 N. Sepulveda Blvd., El Segundo, California 90245, USA

Data and specifications subject to change without notice

To contact International Rectifier, please visit http://www.irf.com/whoto-call/

^{††} Applicable version of JEDEC standard at the time of product release