imall

Chipsmall Limited consists of a professional team with an average of over 10 year of expertise in the distribution of electronic components. Based in Hongkong, we have already established firm and mutual-benefit business relationships with customers from, Europe, America and south Asia, supplying obsolete and hard-to-find components to meet their specific needs.

With the principle of "Quality Parts, Customers Priority, Honest Operation, and Considerate Service", our business mainly focus on the distribution of electronic components. Line cards we deal with include Microchip, ALPS, ROHM, Xilinx, Pulse, ON, Everlight and Freescale. Main products comprise IC, Modules, Potentiometer, IC Socket, Relay, Connector. Our parts cover such applications as commercial, industrial, and automotives areas.

We are looking forward to setting up business relationship with you and hope to provide you with the best service and solution. Let us make a better world for our industry!



Contact us

Tel: +86-755-8981 8866 Fax: +86-755-8427 6832 Email & Skype: info@chipsmall.com Web: www.chipsmall.com Address: A1208, Overseas Decoration Building, #122 Zhenhua RD., Futian, Shenzhen, China



PW170KB



Universal 10 – 15 Watt Series

ITE Switch-Mode Power Supply



- •100-240VAC Universal Input
- •Desktop and Wall-Plug Style with either fixed blades, or Interchangeable Blades* (Kit sold separately)
- •5V to 48V Single Output Models, up to 15W
- •Modified and Custom Designs Available
- •Regulated Output with Low Ripple
- Impact-Resistant Polycarbonate Enclosure
- •No load Power Consumption < 0.5W
- •Meets EISA Requirements (see next page for details).
- •Meets Energy Star Level IV

International Safety Standard Approvals



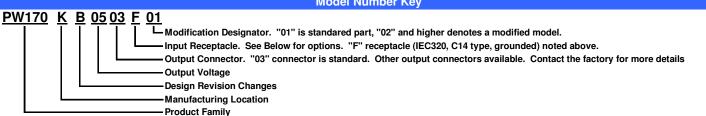
։⊎Լսs (€ RoHS







Specifications	All Specifications are typical at nominal input, full load at 25°C unless otherwise stated.		
AC Input 100-240VAC, -/-10% (class I), +6%, -10% (class II), 47-63	MTBF Hz, 1Ø. >100,000 hours (calculated)		
Input Current	Hold-up Time		
90VAC: 0.4A	18 ms min. @ 115VAC		
Inrush Current	Overvoltage Protection		
Inrush limiting provided.	Built-in		
Input Fuses	Overload Protection		
Internal Primary Current Fuse is provided.	Hiccup Mode		
Efficiency	Short Circuit Protection		
Meet EISA Requirements – see page 2	Hiccup Mode		
Output Voltage	Topology		
See chart.	Switching – Fixed Frequency Flyback		
Output Power	Approvals and Safety Standards		
See chart	EN/IEC/CSA/UL60950-1, EMC: EN55022/55024/61000		
Ripple and Noise	Dielectric Withstand		
1% pk-pk max., 20MHz BW	Input-Output: 3000VAC, Input-GND: 1500VAC, Output-GND: 500VDC		
Line & Load Voltage Regulation	Operating Temperature		
Excluding Cord: Line: +/- 1%, Load: +/-5%.	0° to 40°C, no derating		
Transient Response	Storage Temperature		
500µs max., 50% load step, typical	-30 to +85°C.		
Minimum Load	Relative Humidity		
Not required.	5% to 95%, non-condensing		
Case Material:	Altitude		
Black 94V0 Polycarbonate	0 to 10,000 ft.		
Case Dimensions: See outline drawing.	Output Connections: Cable: 18AWG, 1800mm (5V & 6V models: 1500mm), 2 conductor. Connector: 2.5mm barrel type (Ault #3) connector, center contact (+). Other connector options are available.		
Model Number Key			



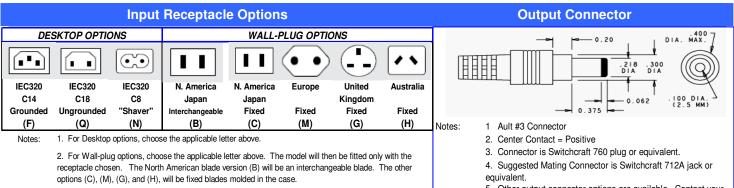
PW170KB

Universal 10-15 Watt Series ITE Switch Mode Power Supply

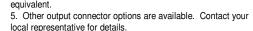
3 Year Warranty

Model Number	Volts (V)	Output Current (max)	Max Watts	Ripple (Vp-p max)
PW170KB0503F01	5 V	2.00 A	10.0 W	50mV
PW170KB0603F01	6 V	1.67 A	12.0 W	60mV
PW170KB0903F01	9 V	1.50 A	13.5 W	90mV
PW170KB1203F01	12 V	1.20 A	15.0 W	120mV
PW170KB1503F01	15 V	1.00 A	15.0 W	150mV
PW170KB1803F01	18 V	0.84 A	15.0 W	180mV
PW170KB2403F01	24 V	0.63 A	15.12 W	240mV
PW170KB4803F01	48 V	0.32 A	14.88 W	480mV

Note: Part numbers above include #3 output connector and IEC320 C14 grounded input receptacle. See below for other options.



3. Blade Kit is available which will include one each of a EU, UK, and Aust blade. Kit part number is KT1027K . Can be used with (B) version only, to allow blades to be interchanged.



2007 Energy Independence and Security Act - EISA

The Energy Independence and Security Act of 2007 was passed in December of 2007 and addresses minimum efficiency standards and standby levels for Class A external power supplies that are 250 Watts and under. This law stipulates that external power supplies manufactured on July 1, 2008 and beyond meet certain minimum efficiency and standby criteria as defined below.

Minimum Efficiency Criteria:

Active mode is defined as when a power supply's input is connected to a line voltage AC and it's output is connected to a DC or AC load, drawing a portion of the product's power output. Depending upon the power rating for the power supply, it must meet the minimum efficiency criteria outlined below.

Energy-Efficiency Criteria for Active Mode:

Output Power on Adapter Label	Minimum Average Efficiency Percentage	
0 to < 1 Watt	\geq 0.50 * output power on the label	
> 1 watt to \leq 51 watts	\geq [0.09 * Ln (output power on adapter label)] + 0.50	
> 51 watts	≥ 0.85	
Energy Consumption Criteria for No Load Mode:		
The power supply must also meet a requirement for when its input is connected to line voltage AC but its output is not connected to a load.		

 Depending upon the power output of the supply, it must keep its energy consumption below the following values:

 Output Power on Adapter Label

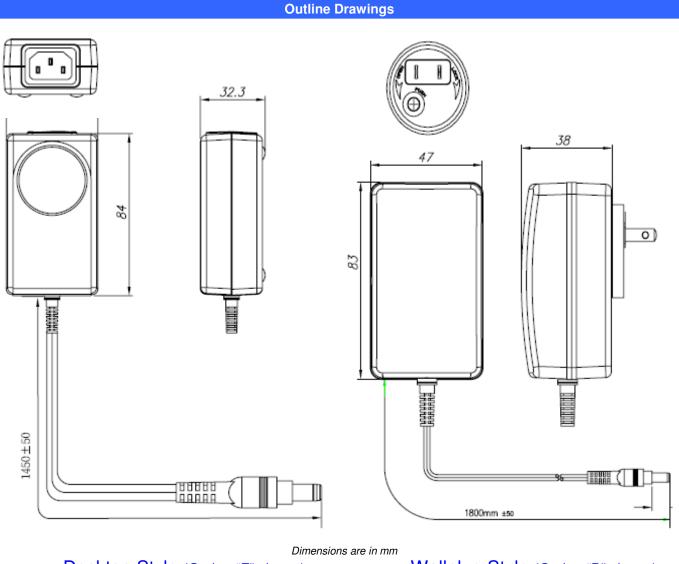
 0 to < 250 Watts</td>

PW170KB Universal 10-15 Watt Series



ITE Switch Mode Power Supply

3 Year Warranty



Desktop Style (Option "F" shown)

Wallplug Style (Option "B" shown)

Data Sheet © 2008 SL Power Electronics Corp. The information and specifications contained herein are believed to be correct at the time of publication. Rev. 8-10-2009 However, SL Power accepts no responsibility for consequences arising from reproduction errors or inaccuracies. Specifications are subject to change without notice.