imall

Chipsmall Limited consists of a professional team with an average of over 10 year of expertise in the distribution of electronic components. Based in Hongkong, we have already established firm and mutual-benefit business relationships with customers from, Europe, America and south Asia, supplying obsolete and hard-to-find components to meet their specific needs.

With the principle of "Quality Parts, Customers Priority, Honest Operation, and Considerate Service", our business mainly focus on the distribution of electronic components. Line cards we deal with include Microchip, ALPS, ROHM, Xilinx, Pulse, ON, Everlight and Freescale. Main products comprise IC, Modules, Potentiometer, IC Socket, Relay, Connector. Our parts cover such applications as commercial, industrial, and automotives areas.

We are looking forward to setting up business relationship with you and hope to provide you with the best service and solution. Let us make a better world for our industry!



Contact us

Tel: +86-755-8981 8866 Fax: +86-755-8427 6832 Email & Skype: info@chipsmall.com Web: www.chipsmall.com Address: A1208, Overseas Decoration Building, #122 Zhenhua RD., Futian, Shenzhen, China



Ø16 mm panel mount LED indicators

) DISTINCTIVE FEATURES

Secret until lit polycarbonate decals or custom engraving 10 mm colored diffused epoxy lens or 10 mm water clear super bright LEDs

(2.8 x 0.8) solder lug/faston terminals, pins or (200 mm long) wire terminations



ND-0161801

ENVIRONMENTAL SPECIFICATIONS

- IP67 sealing option (EN60529)
- Operating & Storage Temperature Range: Rear plastic body: -30 ° C to +65° C (-22 °F to +149 °F) Rear epoxy body: -40 ° C to +85° C (-40 °F to +185 °F)



GENERAL SPECIFICATIONS

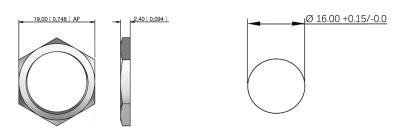
- Max Reverse Voltage: 5 V
- Viewing Angle: 30–100° (dependant on model)
- Life Expectancy: 100,000 hours
- Torque: 75 cNm (dependent on option)
- Maximum panel thickness 11 mm



MATERIALS

• Plated brass bezel finished in bright chrome, black or satin grey and moulded polycarbonate rear body





The company reserves the right to change specifications without notice.

All LED characteristics are dependent upon environmental conditions. Therefore published data should be considered nominal and subject to variations.





Ø16 mm panel mount LED indicators

(\mathcal{F})

ELECTRICAL SPECIFICATIONS

STANDARD LED INTENSITY

LED COMPONENT SPECIFICATIONS					
	Prominent and Recessed	Flush	Forward Voltage		
HE Red	80 mcd	10 mcd	2.0 V		
Green	60 mcd	5 mcd	2.2 V		
Yellow	50 mcd	4 mcd	2.1 V		
Blue	540 mcd	100 mcd	3.3 V		
White	1,000 mcd	150 mcd	3.3 V		
Orange	80 mcd	200 mcd	2.2 V		
Bi-color (Typical) (Red/Green)	15/15 mcd	14/10 mcd	2.0 V/2.2 V		
Tri-color (Typical) (Red/Green/Yellow)	60/50/50 mcd	15/10/30 mcd	2.0 V/2.2 V/2.1 V		

Bi-color - The color is changed by reversing the polarity of the supply voltage. Tri-color - The indicator has red and green LEDs, when both connected yellow is produced.

Voltage	Operating Voltage	Operating Current	
	(Min to Max)	(Typical All Types)	
02 (No Resistor)	1.8 to 3.3 VDC	20 mA max*	
6 VDC	5.4 to 6.6 VDC	20 mA	
12 VDC	10.8 to 13.2 VDC	20 mA	
24 VDC	21.6 to 26.4 VDC	20 mA	
28 VDC	25.2 to 30.8 VDC	20 mA	
110 VAC	99 to 121 VAC	6 mA	
220 VAC	207 to 235 VAC	3 mA	

* Customer to supply resistor for desired operating current.

ADDITIONNAL INFORMATION ON LED COMPONENTS

• Bi-color leds, by connecting the gold faston (+) one color is produced, by reversing the supply voltage another color is produced – bi-colors are available up to 28 VDC

• The tri-color led has red and green leds when both are connected yellow is produced

SUPER BRIGHT LED INTENSITY

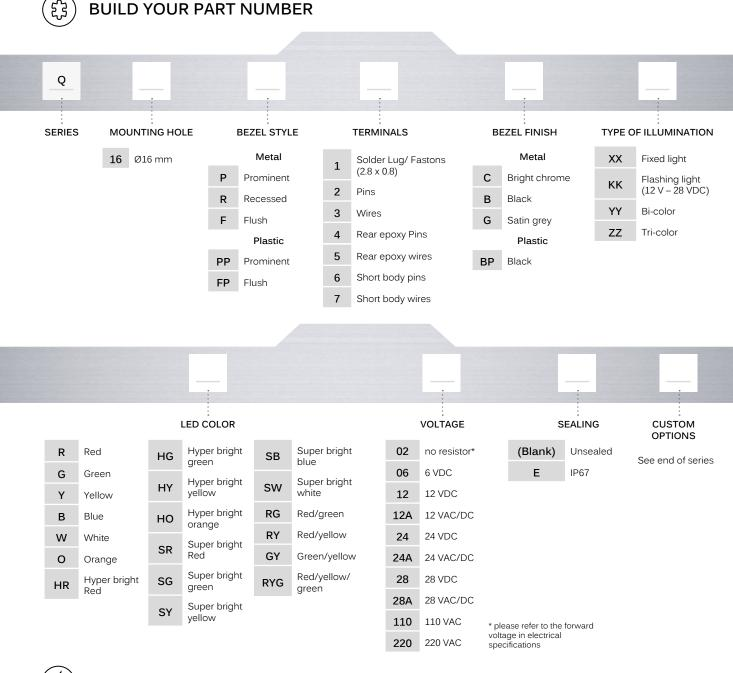
LED COMPONENT SPECIFICATIONS					
	Prominent and Recessed	Flush	Forward Voltage		
HE Red	17,000 mcd	2000 mcd	2.2 V		
Green	11,000 mcd	680 mcd	3.5 V		
Yellow	4,000 mcd	350 mcd	2.3 V		
Blue	2,500 mcd	250 mcd	3.3 V		
White	4,400 mcd	250 mcd	3.3 V		
Orange	2,800 mcd	300 mcd	2.1 V		

HYPER BRIGHT LED INTENSITY

LED COMPONENT SPECIFICATIONS					
	Prominent and Recessed	Flush	Forward Voltage		
HE Red	2,800 mcd	800 mcd	2.0 V		
Green	2,200 mcd	250 mcd	3.2 V		
Yellow	1,300 mcd	250 mcd	2.0 V		
Orange	850 mcd	200 mcd	2.1 V		

- The operating voltage must not be exceeded by more that 10% as this will result in reduced life expectancy
- Luminous intensity is measured at 20 mA on a discrete led unless otherwise stated.
- Luminous intensities and color shades of white LEDs may vary within a batch.
- Luminous intensity will be reduced with lower operating current.

Ø16 mm panel mount LED indicators



ABOUT THIS SERIES

Notice: please note that not all combinations of above numbers are available.

- Gold faston terminal denotes anode (+), silver terminal denotes cathode (-)
- Standard wire length is 200 mm, 22 AWG UL1007, red wire denotes anode (+), black wire denotes cathode (-) for other wire lengths consult APEM
- \bullet Take care when soldering to the faston terminals (recommended solder temperature 300 $^\circ\text{C}$ 3 sec)
- Short body pins and wires are only available up to 28 VDC
- \bullet Standard tri-color faston terminals are two anodes (+) and one cathode (-)

• Tri-color wires are one red (+) and one green (+) anode and one black (-) cathode

- Tri-color pins are center (-) cathode, shortest (+) anode pin green, longest (+) anode pin red
- \bullet We recommend using hyperbright or superbright leds for use at 110 VAC and 220 VAC
- For leds with alternative voltages and for multi-voltage options please consult APEM

APEN

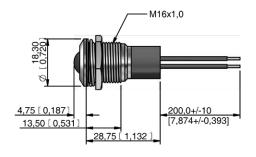
Ø16 mm panel mount LED indicators

PROMINENT BEZEL

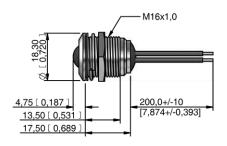


WIRES

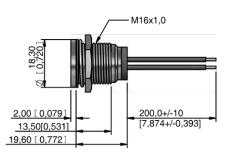
LED INDICATORS

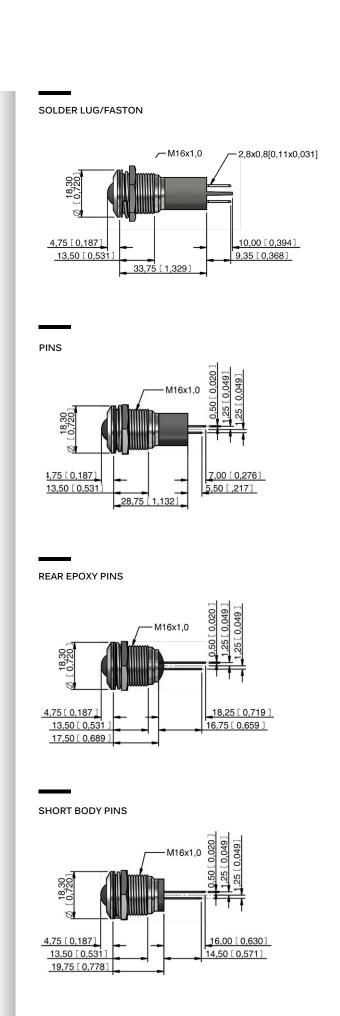


REAR EPOXY WIRES



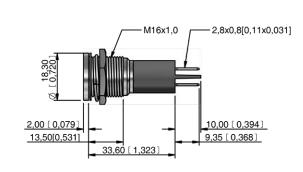
SHORT BODY WIRES



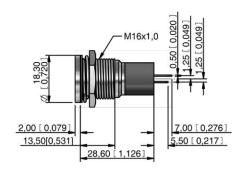


Ø16 mm panel mount LED indicators

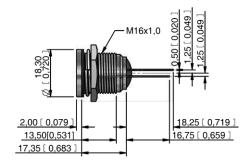
SOLDER LUG/FASTON



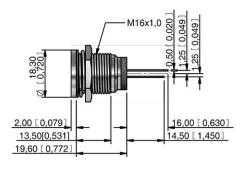
PINS



REAR EPOXY PINS



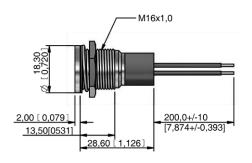
SHORT BODY PINS



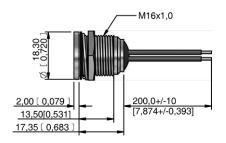
FLUSH BEZEL



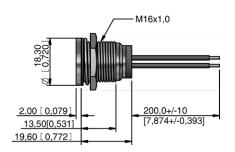
WIRES



REAR EPOXY WIRES



SHORT BODY WIRES

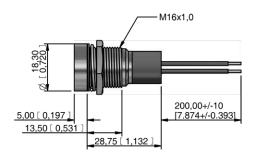


Ø16 mm panel mount LED indicators

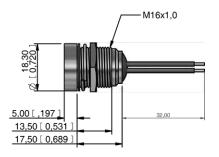
RECESSED BEZEL



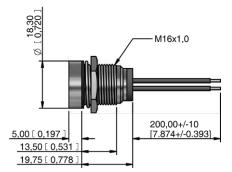
WIRES



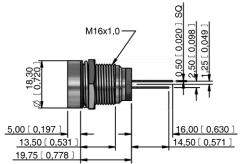
REAR EPOXY WIRES



SHORT BODY WIRES



SOLDER LUG/FASTON 18,30 2,8x0,8[0,11x0,031] M16x1,0 ĸ 5,00 [0,197] 10,00 [0,394] 13,50 [0,531 9,35 [0,368] 33,75 [1,329] PINS So 18,30 M16x1,07 0,020 0,049 50 [0,098 50[25 5,00 [0,197 <u>7,00 [0,276]</u> 13,50 [0,531 5,50[0,217] 28,75 [1,132 REAR EPOXY PINS So 0,50 [0,020] 50 [0,098 25 [0,049 M16x1.0 80 w1 18,25 [0,719] 5,00 [0,197] 13,50 [0,531] 16,75 [0,659] 17,50 [0,689] SHORT BODY PINS




Ø16 mm panel mount LED indicators

LED INDICATORS

CUSTOM ENGRAVING

Some common codes are listed above, for your custom requirements please contact APEM. Unless specified standard engraving with white infill will be supplied. Suffix the part number with legend code :





Ø16 mm panel mount LED indicators

SECRET UNTIL LIT POLYCARBONATE INSERTS

Some common codes are listed above, for your custom requirements please contact APEM. Please note Secret until lit inserts only available with flush metal bezel (Option F) Suffix the part number with legend code :





For custom cable length and connectors contact APEM.