

Chipsmall Limited consists of a professional team with an average of over 10 year of expertise in the distribution of electronic components. Based in Hongkong, we have already established firm and mutual-benefit business relationships with customers from, Europe, America and south Asia, supplying obsolete and hard-to-find components to meet their specific needs.

With the principle of "Quality Parts, Customers Priority, Honest Operation, and Considerate Service", our business mainly focus on the distribution of electronic components. Line cards we deal with include Microchip, ALPS, ROHM, Xilinx, Pulse, ON, Everlight and Freescale. Main products comprise IC, Modules, Potentiometer, IC Socket, Relay, Connector. Our parts cover such applications as commercial, industrial, and automotives areas.

We are looking forward to setting up business relationship with you and hope to provide you with the best service and solution. Let us make a better world for our industry!



Contact us

Tel: +86-755-8981 8866 Fax: +86-755-8427 6832

Email & Skype: info@chipsmall.com Web: www.chipsmall.com

Address: A1208, Overseas Decoration Building, #122 Zhenhua RD., Futian, Shenzhen, China







MD-06-1801

Q6 series

Ø6 mm panel mount LED indicators



DISTINCTIVE FEATURES

3 mm colored diffused epoxy lens or 3 mm water clear super bright LEDs

Prominent, recessed and flush bezel styles (2.0×0.5) solder lug terminals, pins or (200 mm long) wire terminations, other lengths available on request



ENVIRONMENTAL SPECIFICATIONS

- IP67 sealing option (EN60529)
- Operating & Storage Temperature Range:
 Rear plastic body: -30 °C to +65 °C (-22 °F to +149 °F)
 Rear epoxy body: -40 °C to +85 °C (-40 °F to +185 °F)



GENERAL SPECIFICATIONS

- Max Reverse Voltage: 5 V
- Viewing Angle: 30–100° (dependant on model)
- Life Expectancy: 100,000 hours
- Torque: 4 cNm (dependent on option)
- Maximum panel thickness 7 mm

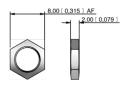


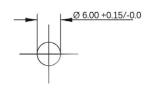
MATERIALS

 Plated brass bezel finished in bright chrome, black or satin grey and moulded polycarbonate rear body



MOUNTING





The company reserves the right to change specifications without notice.

All LED characteristics are dependent upon environmental conditions. Therefore published data should be considered nominal and subjet to variations.





Ø6 mm panel mount LED indicators



ELECTRICAL SPECIFICATIONS

STANDARD LED INTENSITY

LED COMPONENT SPECIFICATIONS				
	Prominent and Recessed	Flush	Forward Voltage	
HE Red	40 mcd	10 mcd	2.0 V	
Green	50 mcd	12 mcd	2.2 V	
Yellow	30 mcd	6 mcd	2.1 V	
Blue	1,200 mcd	100 mcd	3.8 V	
White	1,200 mcd	160 mcd	3.8 V	
Orange	60 mcd	10 mcd	2.0 V	
Bi-color (Typical) (Red/Green)	20/15 mcd	10/8 mcd	2.0 V/2.2V	

Bi-color - The color is changed by reversing the polarity of the supply voltage.

SUPER BRIGHT LED INTENSITY

LED COMPONENT SPECIFICATIONS				
	Prominent and Recessed	Flush	Forward Voltage	
HE Red	1,000 mcd	700 mcd	2.2 V	
Green	1,200 mcd	2,000 mcd	3.5 V	
Yellow	2,000 mcd	8,000 mcd	2.3 V	
Blue	1,600mcd	200 mcd	3.3 V	
White	1,200 mcd	350 mcd	3.3 V	
Orange	10,000 mcd	500 mcd	2.2 V	

HYPER BRIGHT LED INTENSITY

LED COMPONENT SPECIFICATIONS				
	Prominent and Recessed	Flush	Forward Voltage	
HE Red	3,700 mcd	600 mcd	2.2 V	
Green	2,000 mcd	350 mcd	3.2 V	
Yellow	1,200 mcd	140 mcd	2.0 V	
Orange	4,500 mcd	400 mcd	2.2 V	

- The operating voltage must not be exceeded by more that 10% as this will result in reduced life expectancy
- Luminous intensity is measured at 20 ma on a discrete led unless otherwise stated.
- Luminous intensities and color shades of white LEDs may vary within a batch.
- Luminous intensity will be reduced with lower operating current.

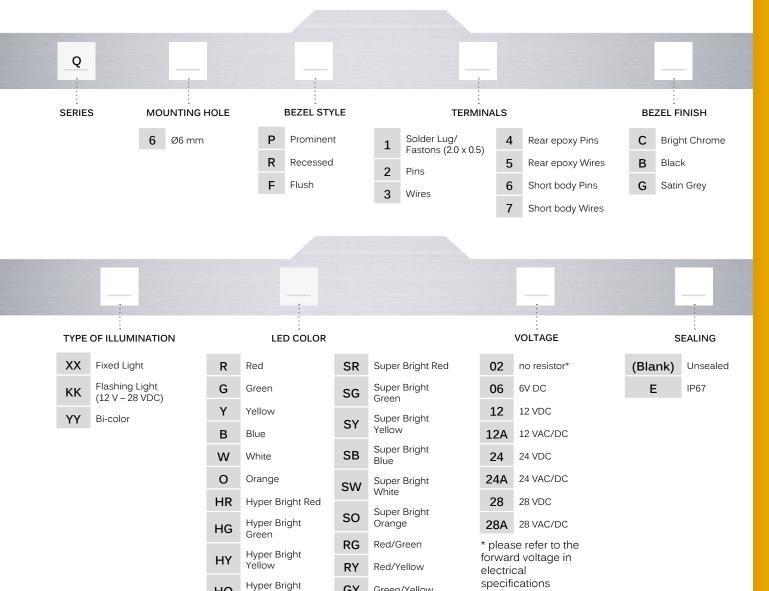
Voltage	Operating Voltage	Operating Current
	(Min to Max)	(Typical All Types)
02 (No Resistor)	1.8 to 3.3 VDC	20 mA max*
6 VDC	5.4 to 6.6 VDC	20 mA
12 VDC	10.8 to 13.2 VDC	20 mA
24 VDC	21.6 to 26.4 VDC	20 mA
28 VDC	25.2 to 30.8 VDC	20 mA

^{*} Customer to supply resistor for desired operating

Ø6 mm panel mount LED indicators



BUILD YOUR PART NUMBER



GY

Green/Yellow



ABOUT THIS SERIES

Notice: please note that not all combinations of above numbers are available.

Orange

• Gold faston terminal denotes anode (+), silver terminal denotes

HO

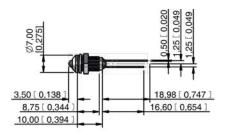
- Standard wire length is 200 mm, 24 AWG UL1061, red wire denotes anode (+), black wire denotes cathode (-) for other wire lengths consult APEM.
- For LEDs with alternative voltages consult APEM
- Bi-color leds, by connecting the gold solder lug (+) one color is produced, by reversing the supply voltage another color is produced - bi-colors are available up to 28 V in DC only.
- Take care when soldering to the faston terminals (recommended solder temperature 300 °C - 3 sec)
- Short body options are only available up to 24 VDC.

Ø6 mm panel mount LED indicators

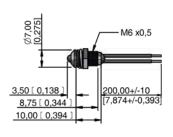
PROMINENT BEZEL



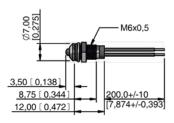
WIRES



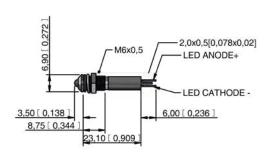
REAR EPOXY WIRES



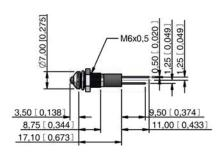
SHORT BODY WIRES



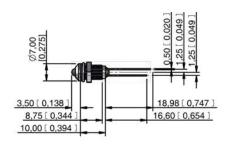
SOLDER LUG/FASTON



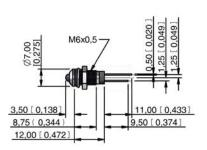
PINS



REAR EPOXY PINS



SHORT BODY PINS



A DEM

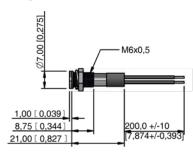
Q6 series

Ø6 mm panel mount LED indicators

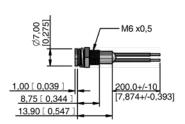
FLUSH BEZEL



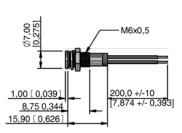
WIRES



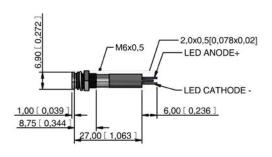
REAR EPOXY WIRES



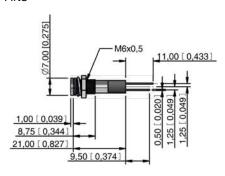
SHORT BODY WIRES



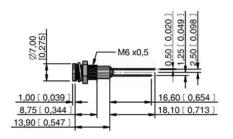
SOLDER LUG/FASTON



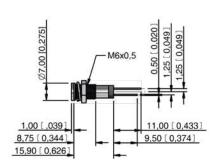
PINS



REAR EPOXY PINS



SHORT BODY PINS

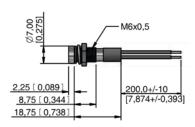


Ø6 mm panel mount LED indicators

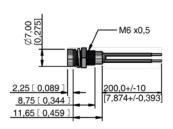
RECESSED BEZEL



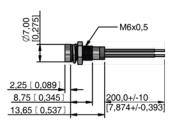
WIRES



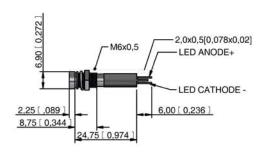
REAR EPOXY WIRES



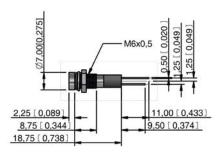
SHORT BODY WIRES



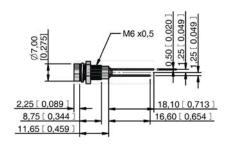
SOLDER LUG/FASTON



PINS



REAR EPOXY PINS



SHORT BODY PINS

