

Chipsmall Limited consists of a professional team with an average of over 10 year of expertise in the distribution of electronic components. Based in Hongkong, we have already established firm and mutual-benefit business relationships with customers from, Europe, America and south Asia, supplying obsolete and hard-to-find components to meet their specific needs.

With the principle of "Quality Parts, Customers Priority, Honest Operation, and Considerate Service", our business mainly focus on the distribution of electronic components. Line cards we deal with include Microchip, ALPS, ROHM, Xilinx, Pulse, ON, Everlight and Freescale. Main products comprise IC, Modules, Potentiometer, IC Socket, Relay, Connector. Our parts cover such applications as commercial, industrial, and automotives areas.

We are looking forward to setting up business relationship with you and hope to provide you with the best service and solution. Let us make a better world for our industry!



Contact us

Tel: +86-755-8981 8866 Fax: +86-755-8427 6832

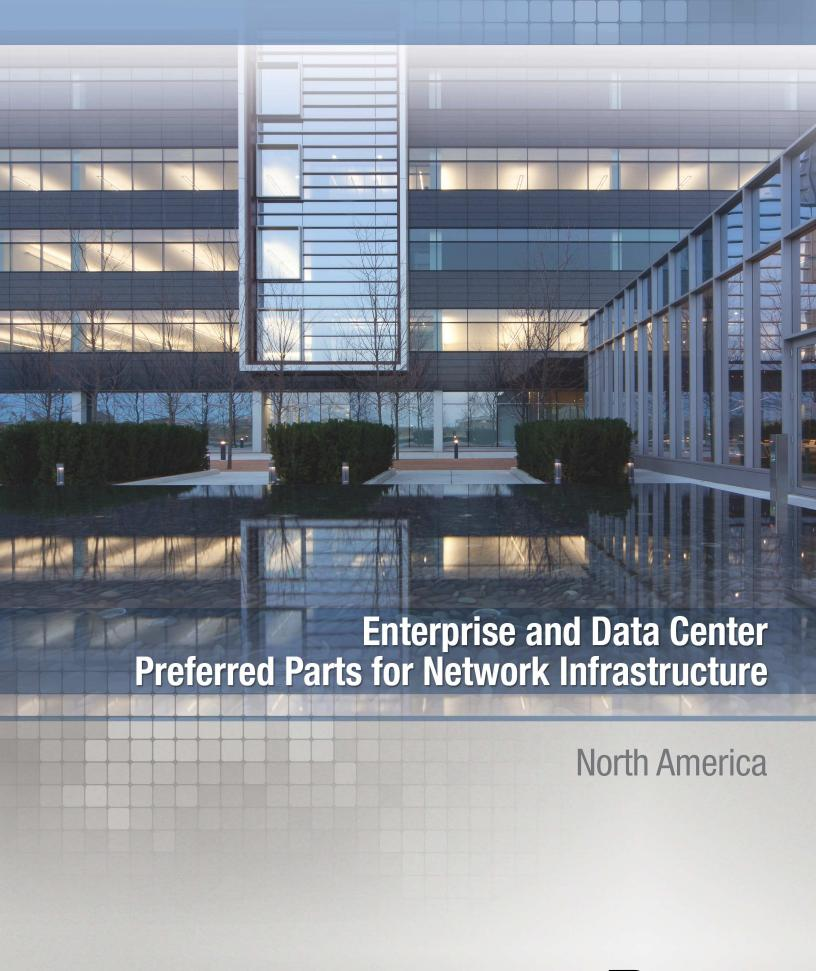
Email & Skype: info@chipsmall.com Web: www.chipsmall.com

Address: A1208, Overseas Decoration Building, #122 Zhenhua RD., Futian, Shenzhen, China









PANDUIT®

Network Infrastructure

Today's networks support ever-expanding converged applications for voice, data, and video, as well as functions such as intelligent lighting, security, safety systems, and more. Panduit® provides the industry's most comprehensive and holistic portfolio of products and services that enable sustainable, energy-efficient enterprises. Innovative design features provide easy installation, reduced maintenance costs, and improved network reliability and flexibility. This catalog features the most common offering for a physical infrastructure deployment in your Enterprise, Telecommunications Room or Data Center. For the complete offering, please contact your local Panduit representative or visit us at http://www.panduit.com.





Copper Cable



PUP6AM04BU-UG



PUP6004BU-W

| Part Number | Description | Min. Order Qty. (MOQ)* | Min. Order Incrmt. (MOI)* | UOM |
|---------------------------|---|---------------------------------|------------------------------------|-----|
| Unshielded | | | | |
| PUP6AM04BU-UG | Category 6A, 4-pair, 23 AWG, U/UTP, plenum, (CMP), Blue. | 5000 | 1000 | Ft. |
| PUR6A04BU-UG | Category 6A, 4-pair, 23 AWG, U/UTP, riser, (CMR) Blue. | 9000 | 1000 | Ft. |
| PUP6ASD04BU-UG | Category 6A, 4-pair, small diameter, 26 AWG, U/UTP, plenum (CMP), Blue. | 9000 | 1000 | Ft. |
| PUR6ASD04BU-CG | Category 6A, 4-pair, small diameter, 26 AWG, U/UTP, riser, (CMR), Blue. | 9000 | 1000 | Ft. |
| PUP6004BU-W | Enhanced Category 6, 4-pair, 23 AWG, U/UTP, plenum (CMP), Blue. | 12000 | 1000 | Ft. |
| PUR6004BU-W | Enhanced Category 6, 4-pair, 23 AWG, U/UTP, riser (CMR), Blue. | 12000 | 1000 | Ft. |
| PUP5504BU-UY | Premium Category 5e, 4-pair, 24 AWG, U/UTP, plenum (CMP), Blue. | 13000 | 1000 | Ft. |
| PUR5504BU-UY | Premium Category 5e, 4-pair, 24 AWG, U/UTP, riser (CMR), Blue. | 13000 | 1000 | Ft. |
| Outside Plant (OSP) Cable | | | | |
| PUO6C04BL-U | Category 6, 4-pair, 23 AWG, U/UTP, outside plant (OSP), Black. | 9000 | 1000 | Ft. |

 $^{^{\}star}$ MOQ needs to be met prior to MOI. Contact Panduit Customer Service for additional information.

RJ45 Patch Cords



UTP6ASD*



UTP6ASD*



UTPSP*

| Part Number | Description | Std. Pkg. Qty. | Std. Ctn. Qty. |
|-------------------|---|----------------------|----------------------|
| Category 6A 28 AV | NG | | |
| UTP28X* | Category 6A 28 AWG UTP patch cord, Off White. | 1 | 10 |
| UTP28X*BU | Category 6A 28 AWG UTP patch cord, Blue. | 1 | 10 |
| Category 6A 26 AV | NG | | |
| UTP6ASD* | Category 6A 26 AWG UTP patch cord, Off White. | 1 | 10 |
| UTP6ASD*BU | Category 6A 26 AWG UTP patch cord, Blue. | 1 | 10 |
| Category 6 28 AW | G | | |
| UTP28SP* | Category 6 28 AWG UTP patch cord, Off White. | 1 | 10 |
| UTP28SP*BU | Category 6 28 AWG UTP patch cord, Blue. | 1 | 10 |
| Category 6 | | | |
| UTPSP*Y | Category 6 UTP patch cord, Off White. | 1 | 10 |
| UTPSP*BUY | Category 6 UTP patch cord, Blue. | 1 | 10 |
| Category 5e 28 AV | VG | | |
| UTP28CH* | Category 5e 28 AWG UTP patch cord, Off White. | 1 | 10 |
| UTP28CH*BU | Category 5e 28 AWG UTP patch cord, Blue. | 1 | 10 |
| Category 5e | | | |
| UTPCH*Y | Category 5e UTP patch cord, Off White. | 1 | 10 |
| UTPCH*BUY | Category 5e UTP patch cord, Blue. | 1 | 10 |

^{*}Standard lengths include: 3, 5, 7, 10ft.

Contact Customer Service for additional colors and lengths.

Bulk packaging available: Add -Q for pack of 25.



RJ45 Jack Module



CJ6X88TGBL



CJ688TGBU

| Part Number | Description | Std. Pkg. Qty. | Std. Ctn. Qty. |
|-------------|---|----------------------|----------------------|
| Unshielded | · | | |
| CJ6X88TGBL | Category 6A RJ45 UTP Mini-Com® Jack, Black. | 1 | 50 |
| CJ6X88TGBU | Category 6A RJ45 UTP Mini-Com® Jack, Blue. | 1 | 50 |
| CJ6X88TGIW | Category 6A RJ45 UTP Mini-Com® Jack, International White. | 1 | 50 |
| CJ688TGBL | Category 6 RJ45 UTP Mini-Com® Jack, Black. | 1 | 50 |
| CJ688TGBU | Category 6 RJ45 UTP Mini-Com® Jack, Blue. | 1 | 50 |
| CJ688TGIW | Category 6 RJ45 UTP Mini-Com® Jack, International White. | 1 | 50 |
| CJ5E88TGBL | Category 5e RJ45 UTP Mini-Com® Jack, Black. | 1 | 50 |
| CJ5E88TGBU | Category 5e RJ45 UTP Mini-Com® Jack, Blue. | 1 | 50 |
| CJ5E88TGIW | Category 5e RJ45 UTP Mini-Com® Jack, International White. | 1 | 50 |

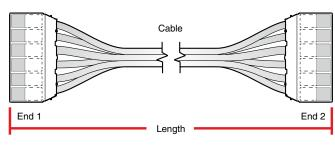
Contact Panduit Customer Service for other colors.

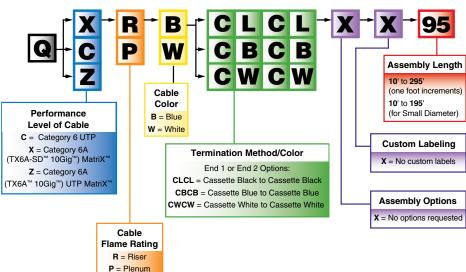
Bulk packages available: Add -24 for pack of 24 or -C for pack of 100.

High Speed Copper Trunks and Assemblies

Selection Guide for QuickNet™ Cable Assembly Semi-Custom Part Numbers

Example: QXPBCBCBXX10 - QuickNet* Cable Assembly, Cat 6A (SD), Plenum, Blue Jacks/Cable, UTP, Cassette-Cassette, 10 Feet.





Above part number: Category 6A SD UTP MaTriX Riser White Cable, Cassette (Black Jack Module) - Cassette (White Jack Module), Custom Assembly Label, 92 ft.

< Previous Page | Table of Contents | Next Page >

 $^{^{\}star}$ Custom cable assembly labels are available up to eighteen characters; individual cable labels are available up to fifteen characters.

^{**}For cable assemblies constructed of Category 6A (TX6A-SD 10Gig) UTP MaTriX Copper Cable, the maximum length is 196 ft. (60m).



High Speed Copper Trunks and Assemblies (continued)







| | | Std. Pkg. | Std. Ctn. |
|--------------------------|--|--------------|--------------|
| Part Number | Description | Qty. | Qty. |
| QSFP+ to Four SF | P+ Breakout Copper Cable Assemblies | | |
| PHQ4SFPXA1MBL | QSFP+ to SFP+ Breakout Copper Cable Assembly, 30 AWG, Black, 1m. | 1 | 10 |
| Standard lengths include | 1, 2, and 3 meters. Contact Panduit Customer Service for additional lengths. | | |
| QSFP+ 40Gig™ Co | pper Cable Assemblies | | |
| PQSFPXA1MBU | QSFP+ 40Gig [™] Copper Cable Assembly, 30 AWG, Blue, 1m. | 1 | 10 |
| Standard lengths include | 1, 3, 5, and 7 meters. Contact Panduit Customer Service for additional lengths. | | |
| Extended Reach 1 | 0Gig [™] SFP+ Direct Attach Active Copper Cable Assemblies | | |
| PSF1AXA3MBU | 10Gig™ SFP+ Direct Attach Active Copper Cable Assembly, Blue, 3m. | 1 | 10 |
| Standard lengths include | 3, 5, 7, and 10 meters. Contact Panduit Customer Service for additional lengths and co | lors. | |

10Gig[™] SFP+ Direct Attach Passive Copper Cable Assemblies

| PSF1PXA0.5MBU | 10Gig™ SFP+ Direct Attach Passive Copper Cable Assembly, 0.5m, Blue. | 1 | 10 |
|---------------|--|---|----|
| | | | |

Standard lengths include 0.5, 1, 1.5, 2, 2.5, and 3 meters. Contact Panduit Customer Service for additional lengths and colors.

Patch Panels, Kits, and Accessories











SRB19BLY



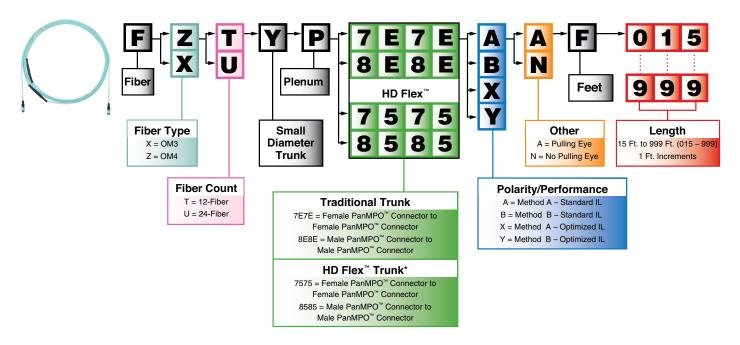
| Part Number | Description | Std. Pkg. Qty. | Std. Ctn. Qty. |
|-------------------------------|---|----------------------|----------------------|
| Modular | - | | |
| CPP24FMWBLY | 24-port patch panel, flush mount. | 1 | 10 |
| CPPA24FMWBLY | 24-port angled patch panel, flush mount. | 1 | 10 |
| CPPLA48WBLY | 48-port angled patch panel with labels, with six CFFPL4 faceplates. | 1 | 10 |
| CPPA48FMWBLY | 48-port angled patch panel, flush mount. | 1 | 10 |
| CPP48HDWBLY | 48-port, high density patch panel, 1 RU. | 1 | 10 |
| CPPA48HDWBLY | 48-port, high density angled patch panel, 1 RU. | 1 | 10 |
| Data-Patch™ Patch | n Panels | | |
| DP246X88TGY | 24-port, flat, 1 RU, Category 6A RJ45 UTP Data-Patch™ Patch Panel, Black. | 1 | 10 |
| DP486X88TGY | 48-port, flat, 2 RU, Category 6A RJ45 UTP Data-Patch™ Patch Panel, Black. | 1 | 10 |
| DP24688TGY | 24-port, flat, 1 RU, Category 6 RJ45 UTP Data-Patch™ Patch Panel, Black. | 1 | 10 |
| DP48688TGY | 48-port, flat, 2 RU, Category 6 RJ45 UTP Data-Patch™ Patch Panel, Black. | 1 | 10 |
| DP245E88TGY | 24-port, flat, 1 RU, Category 5e RJ45 UTP Data-Patch™ Patch Panel, Black. | 1 | 10 |
| DP485E88TGY | 48-port, flat, 2 RU, Category 5e RJ45 UTP Data-Patch™ Patch Panel, Black. | 1 | 10 |
| QuickNet [™] Patch I | Panels | | |
| QAPP24BL | 24-port, angled patch panel which accepts QuickNet [™] Pre-Terminated Cassettes and Patch Panel Adapters. | 1 | 10 |
| QAPP48HDBL | 48-port, angled patch panel which accepts QuickNet [™] Pre-Terminated Cassettes and Patch Panel Adapters. | 1 | 10 |
| QPP24BL | 24-port, patch panel which accepts QuickNet [™] Pre-Terminated Cassettes and Patch Panel Adapters. | 1 | 10 |
| QPP48HDBL | 48-port, patch panel which accepts QuickNet [™] Pre-Terminated Cassettes and Patch Panel Adapters. | 1 | 10 |
| QPP48HDVNSBL | 48-port, patch panel which accepts QuickNet™ Pre-Terminated Cassettes and Patch Panel Adapters. Numbering sequence is top to bottom across patch panel. | 1 | 10 |
| QuickNet [™] Access | sories | | |
| QPPBBL | QuickNet™ Patch Panel Blank. | 1 | 10 |
| QPPABL | QuickNet™ Patch Panel Adapter which accepts Mini-Com® Modules for UTP, fiber optic, and audio/visual applications. | 1 | 10 |
| Strain Relief | | | |
| SRB19BLY | Strain relief bar. | 1 | 10 |
| SRBBRKT | Quick release bracket kit for strain relief bars. | 1 | 10 |
| SRB19D5BL | Deep strain relief bar, extends 5". | 1 | 10 |
| SRB19D7BL | Deep strain relief bar, extends 7". | 1 | 10 |



Fiber Assemblies

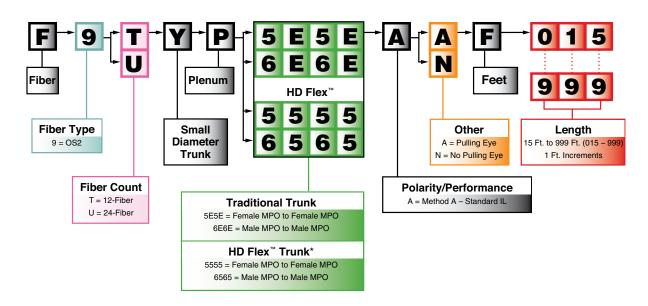
Multimode Trunks

Example: FXUYP7E7EAAF015 – OM3 24-Fiber Indoor Small Diameter Trunk Plenum, Female PanMPO[™] Connector to Female PanMPO[™] Connector, Method A, Std. IL, Pulling Eye end A – 15 Feet.



Singlemode Trunks

Example: F9TYP5E5EAAF015 - OS2 12 Fiber Small Diameter Indoor Trunk Plenum, MPO Female to MPO Female, Method A, Std. IL, Pulling Eye - 15 Feet.



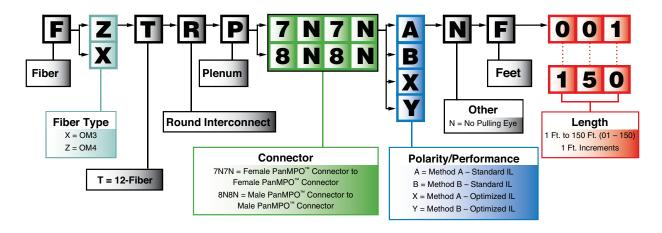
^{*}HD Flex™ Trunks include the HD Flex™ Clip.



Fiber Assemblies (continued)

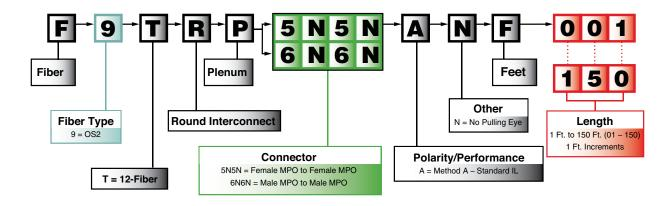
Multimode Interconnects

Example: FXTRP7N7NANF001 – OM3 12 Fiber Interconnect Plenum, Female PanMPO™ Connector to Female PanMPO™ Connector, Method A, Std. IL, no Pulling Eye – 1 Foot.



Singlemode Interconnects

Example: F9TRP5N5NANF003 - OS2 12 Fiber Interconnect Plenum, MPO Female to MPO Female, Method A Std. IL, no Pulling Eye - 3 Feet.



Note: Interconnects are patch cords with MPO's on both ends.

Std. Std.



HD Flex™ Fiber Cabling System





FLEX1UPN06



FHC39N-08-10AN



FHC9N-12-10AS



FHCXO-12-10AS



FHS9N-12-10P



FHCZO-24F-10BN

| Part Number | Description | Pkg. Qty. | Ctn. Qty. |
|-------------------|---|--------------|--------------|
| HD Flex™ Enclosu | res | | |
| FLEX1U06 | 1 RU 6-port HD Flex™ Enclosure. | 1 | _ |
| FLEX1U12 | 1 RU 12-port HD Flex™ Enclosure. | 1 | _ |
| FLEX2U06 | 2 RU 6-port HD Flex™ Enclosure. | 1 | _ |
| FLEX2U12 | 2 RU 12-port HD Flex™ Enclosure. | 1 | _ |
| FLEX4U06 | 4 RU 6-port HD Flex™ Enclosure. | 1 | _ |
| FLEX4U12 | 4 RU 12-port HD Flex™ Enclosure. | 1 | _ |
| HD Flex™ Patch Pa | anels | | |
| FLEX1UPN06 | 1 RU 6-port HD Flex™ Patch Panel. | 1 | _ |
| FLEX1UPN12 | 1 RU 12-port HD Flex™ Patch Panel. | 1 | _ |
| FLEX2UPN06 | 2 RU 6-port HD Flex™ Patch Panel. | 1 | _ |
| FLEX2UPN12 | 2 RU 12-port HD Flex™ Patch Panel. | 1 | _ |
| FLEX4UPN06 | 4 RU 6-port HD Flex™ Patch Panel. | 1 | _ |
| FLEX4UPN12 | 4 RU 12-port HD Flex™ Patch Panel. | 1 | _ |
| HD Flex™ Fiber Op | otic Cassettes and Adapters | | |
| FHC39N-08-10AN | OS2 breakout cassette with 1 MPO to 4 duplex LC (parallel to duplex optics), standard loss with method A polarity. | 1 | 10 |
| FHC3XO-08-10AN | OM3 breakout cassette with 1 MPO to 4 duplex LC (parallel to duplex optics), optimized loss with method A polarity. | 1 | 10 |
| FHC3ZO-08-10BN | OM4 breakout cassette with 1 MPO to 4 duplex LC (parallel to duplex optics, optimized loss with method B polarity. | 1 | 10 |
| FHC9N-12-10AS | OS2 cassette with 1 MPO to 6 duplex LC, standard loss with method A polarity. | 1 | 10 |
| FHCXO-12-10AS | OM3 cassette with 1 MPO to 6 duplex LC, optimized loss with method A polarity. | 1 | 10 |
| FHCZO-12-10BN | OM4 cassette with 1 MPO to 6 duplex LC, optimized loss with method B polarity. | 1 | 10 |
| FHS9N-12-10P | LC splice cassette preloaded with 12 OS2 LC pigtails (250µm) and Standard IL; 6-port duplex LC adapters in blue with zirconia sleeves. | 1 | 10 |
| FHSXO-12-10P | LC splice cassette preloaded with 12 OM3 LC pigtails (250 μ m) and Optimized IL, 6-port duplex LC adapters in aqua with zirconia sleeves. | 1 | 10 |
| FHSZO-12-10R | LC splice cassette preloaded with 12-fiber ribbon OM4 pigtail and Optimized IL, 6-port duplex LC adapters in aqua with zirconia sleeves. | 1 | 10 |
| FHMP-6-ABL | 6 MPO type A adapters (key-up to key-down), Black. | 1 | 10 |
| FHS9N-12-10N | 6 LC duplex singlemode adapters in Blue with zirconia sleeves. | 1 | 10 |
| FHSXN-12-10N | 6 LC duplex multimode adapters in Aqua with zirconia sleeves. | 1 | 10 |
| FHC9N-24-10AS | OS2 HD Flex™ Cassette, 12-port duplex LC to (2) 12-fiber MPOs, Method A. | 1 | 10 |

HD Flex[™] Cable Managers

FHCXO-24-10BN

FHCZO-24F-10BN

FHCZO-24-10BN

| TID THOK GUDIO III | anago. c | | |
|--------------------|------------------------------------|---|---|
| FLEX-FCM1UA | 1 RU HD Flex™ Front Cable Manager. | 1 | _ |
| FLEX-FCM2UA | 2 RU HD Flex™ Front Cable Manager. | 1 | _ |
| FLEX-FCM4UA | 4 RU HD Flex™ Front Cable Manager. | 1 | _ |
| FLEX-RCM1U | 1 RU HD Flex™ Rear Cable Manager. | 1 | _ |
| FLEX-RCM2U | 2 RU HD Flex™ Rear Cable Manager. | 1 | _ |
| FLEX-RCM4U | 4 RU HD Flex™ Rear Cable Manager. | 1 | _ |

OM3 HD Flex™ Cassette, 12-port duplex LC to (2) 12-fiber MPOs,

OM4 HD Flex™ Cassette, 12-port duplex LC to (1) 1-24-fiber MPO,

OM4 HD Flex™ Cassette, 12-port duplex LC to (2) 12-fiber MPOs,

optimized loss, Method B.

optimized loss, Method B.

optimized loss, Method B.

(continued on page 9)

1

10

10

10



HD Flex™ Fiber Cabling System (continued)







FLEX-CM1*S

| Part Number | Description | Std. Pkg. Qty. | Std. Ctn. Qty. |
|------------------|--|----------------------|----------------------|
| HD Flex™ Zero RU | Bracket | | |
| FLEX-0RUBR06 | 6-port HD Flex™ Zero RU Bracket and Cassette Holder. | 1 | _ |
| FLEX-0RUBR12 | 12-port HD Flex™ Zero RU Bracket and Cassette Holder. | 1 | _ |
| FLEX-0RUCH06 | 6-port HD Flex™ Zero RU Cassette Holder. | 1 | _ |
| FLEX-0RUCH12 | 12-port HD Flex™ Zero RU Cassette Holder. | 1 | _ |
| HD Flex™ Accesso | ries | | |
| FLEX-PLATE1 | Enclosure trunk slack plate – 1 RU. | 1 | _ |
| FLEX-PLATE2 | Enclosure trunk slack plate – 2 RU. | 1 | _ |
| FLEX-CLIP12 | Trunk transition clip (qty. 2); 12-position. | 1 | 10 |
| FLEX-CLIP18 | Trunk transition clip (qty. 2); 18-position. | 1 | 10 |
| FLEX-CM12C | Rear cable manager for use with PatchRunner™ Cable Manager (PEV12). | 1 | _ |
| FLEX-CM18C | Rear cable manager for use with PatchRunner™ Cable Manager (PEV12). | 1 | _ |
| FLEX-CM12S | Universal rear cable manager 12-position transition manager (qty. 2) with screw mount bracket. | 1 | _ |
| FLEX-CM18S | Universal rear cable manager. | 1 | _ |

Fiber Enclosures



FRME1



FCE1U

| Part Number | Description | Std. Pkg. Qty. | Std. Ctn. Qty. |
|-------------|--|----------------------|----------------------|
| FRME1 | 1 RU enclosure; holds three FAPs/cassettes, with two slack spools, and sliding tray. Tilts down. | 1 | 1 |
| FCE1U | 1 RU enclosure; holds up to four FAPs/cassettes/splice modules with a sliding tray. Tilts down. | 1 | 1 |
| FRME1U | 1 RU enclosure; holds up to three FAPs/cassettes; with a sliding tray. | 1 | 1 |
| FRME2 | 2 RU enclosure; holds up to six FAPs/cassettes; with a sliding tray. | 1 | 1 |
| FRME4 | 4 RU enclosure; holds up to twelve FAPs/cassettes; with a sliding tray. | 1 | 1 |
| FWME2 | Wall mount fiber enclosure with two FAP openings and two slack spools. | 1 | 1 |
| FAPB | Blank fiber adapter panel – reserves space for future use. | 1 | 1 |

Fiber Cassettes



FQ9N-12-10AS



FC29N-24-10AS

| Part Number | Description | Std. Pkg. Qty. | Std. Ctn. Qty. |
|---------------|---|----------------------|----------------------|
| FQ9N-12-10AS | 12-fiber QuickNet™ SFQ Cassette, OS2 (9/125μm), standard loss, duplex LC to MTP; Method A. | 1 | 10 |
| FQXN-12-10AS | 12-fiber QuickNet™ SFQ Cassette, OM3 (50/125µm), standard loss; duplex LC to MTP; Method A. | 1 | 10 |
| FQZN-12-10AS | 12-fiber QuickNet™ SFQ Cassette, OM4 (50/125µm), duplex LC to MTP; standard loss, Method A. | 1 | 10 |
| FC29N-12-10AS | OS2 12-fiber total, standard loss, LC duplex adapter cassettes, standard Method A. | 1 | 10 |
| FC2XN-12-10AS | OM3 12-fiber total, standard loss, LC duplex adapter cassettes, standard Method A. | 1 | 10 |
| FC2ZN-12-10AS | OM4 12-fiber total, standard loss, LC duplex adapter cassettes, standard Method A. | 1 | 10 |
| FC29N-24-10AS | OS2 24-fiber total, standard loss, LC duplex adapter cassettes, standard Method A. | 1 | 10 |
| FC2XN-24-10AS | OM3 24-fiber total, standard loss, LC duplex adapter cassettes, standard Method A. | 1 | 10 |
| FC2ZN-24-10AS | OM4 24-fiber total, standard loss, LC duplex adapter cassettes, standard Method A. | 1 | 10 |

For OM3/OM4 cassettes, change "N" to "O" for optimized performance and for flipped, change "AS" to "AF". See fiber patch panels and accessories on page 11.

< Previous Page | Table of Contents | Next Page >



Adapter Modules and Fiber Adaptor Panels (FAPs)







FAP6WAQDSCZ



| Part Number | Description | Std. Pkg. Qty. | Std. Ctn. Qty. |
|-------------------------------|---|----------------------|----------------------|
| Fiber Adapter Modu | lles | | |
| CMDSAQLCZBL | OM3/OM4 duplex LC Sr./Sr. Mini-Com™ Module Adapter, Aqua/Black, zirconia split sleeve. | 1 | 10 |
| Fiber Adapter Pane | s (FAP) | | |
| FAP12WAQDLCZ | OM3/OM4 FAP loaded with twelve LC duplex fiber adapters (Aqua) zirconia ceramic split sleeves. | 1 | 10 |
| FAP12WBUDLCZ | OS2 FAP loaded with twelve LC duplex fiber adapters (Blue) zirconia ceramic split sleeves. | 1 | 10 |
| FAP6WBUDLCZ | OS2 FAP loaded with six LC duplex fiber adapters (Blue) zirconia ceramic split sleeves. | 1 | 10 |
| FAP6WAQDLCZ | OM3/OM4 FAP loaded with six LC duplex fiber adapters (Aqua) zirconia ceramic split sleeves. | 1 | 10 |
| FAP6WBUDSCZ | OS2 FAP loaded with six SC duplex fiber adapters (Blue) zirconia ceramic split sleeves. | 1 | 10 |
| FAP12WEIDLC | LC OM1 FAP loaded with twelve LC duplex multimode fiber optic adapters (Electric Ivory) with phosphor bronze split sleeves. | 1 | 10 |
| FAP6WEIDLC | LC OM1 FAP loaded with six LC duplex multimode fiber optic adapters (Electric Ivory) with phosphor bronze split sleeves. | 1 | 10 |
| CFAPPBL1 | Flat fiber patch panel. Holds up to four FAP or FMP adapter panels. | 1 | 10 |
| QuickNet [™] SFQ Ser | ies MPO Fiber Adapter Panel (FAP) | | |
| FQMAP65BL | QuickNet [™] Fiber Optic Migration Adapter Panel – 6 MPO key-up/key-down adapters. | 1 | 10 |

Fiber Patch Cords and Pigtails





FX2ERLNLNSNM***





FX2ERQ1Q1SNM***

| | | Std. | Std. |
|-----------------|--|--------------|--------------|
| Part Number | Description | Pkg. Qty. | Ctn. Qty. |
| Patch Cords | | | |
| F92ERLNLNSNM002 | OS2 2 fiber 1.6mm patch cord riser, LC duplex to LC duplex Std. $IL-2$ meters. | 1 | 10 |
| F92ERLNLNSNM003 | OS2 2 fiber 1.6mm patch cord riser, LC duplex to LC duplex Std. $IL-3$ meters. | 1 | 10 |
| FX2ERLNLNSNM001 | OM3 2 fiber 1.6mm patch cord riser, LC duplex to LC duplex Std. $IL-1$ meters. | 1 | 10 |
| FX2ERLNLNSNM002 | OM3 2 fiber 1.6mm patch cord riser, LC duplex to LC duplex Std. $IL-2$ meters. | 1 | 10 |
| FX2ERLNLNSNM003 | OM3 2 fiber 1.6mm patch cord riser, LC duplex to LC duplex Std. IL – 3 meters. | 1 | 10 |
| F923RSNSNSNM001 | OS2 2 fiber 3mm patch cord riser, SC duplex to SC duplex Std. $IL - 1$ meter. | 1 | 10 |
| F92ERLNSNSNM001 | OS2 2 fiber 3mm patch cord riser, LC duplex to SC duplex Std. $IL-1$ meter. | 1 | 10 |
| F92ERQ1Q1SNM001 | OS2 2 fiber 1.6mm patch cord riser, LC push-pull to LC push-pull Std. $IL-1$ meter. | 1 | 10 |
| FX2ERQ1Q1ONM001 | OM3 2 fiber 1.6mm patch cord riser, LC push-pull to LC push-pull optimized $IL-1$ meter. | 1 | 10 |
| FX2ERQ1Q1SNM001 | OM3 2 fiber 1.6mm patch cord riser, LC push-pull to LC push-pull Std $IL-1$ meter. | 1 | 10 |
| FZ2ERQ1Q1ONM001 | OM4 2 fiber 1.6mm patch cord riser, LC push-pull to LC push-pull optimized $IL-1$ meter. | 1 | 10 |
| FZ2ERQ1Q1SNM001 | OM4 2 fiber 1.6mm patch cord riser, LC push-pull to LC push-pull Std. $IL-1$ meter. | 1 | 10 |

Length in meters. 1, 2, 3, 5, and 10 meter lengths. Contact Panduit Customer Service for additional lengths.

(continued on page 11)



Fiber Patch Cords and Pigtails (continued)



FX1BN*NNNSNM001



FZ1BN*NNNSNM001

| Part Number | Description | Std. Pkg. Qty. | Std. Ctn. Qty. |
|-----------------|---|----------------------|----------------------|
| Pigtails | | | |
| F91BN1NNNSNM001 | OS2 1 fiber 900 μ m buffered patch cord, LC to pigtail Std. IL – 1 meter. | 1 | 10 |
| F91BN3NNNSNM001 | OS2 1 fiber 900µm buffered patch cord, SC to pigtail Std. IL – 1 meter. | 1 | 10 |
| FX1BN1NNNSNM001 | OM3 1 fiber $900\mu m$ buffered patch cord, LC to pigtail Std. IL – 1 meter. | 1 | 10 |
| FX1BN3NNNSNM001 | OM3 1 fiber 900 μ m buffered patch cord, SC to pigtail Std. IL – 1 meter. | 1 | 10 |
| FZ1BN1NNNSNM001 | OM4 1 fiber 900μm buffered patch cord, LC to pigtail Std. IL – 1 meter. | 1 | 10 |
| FZ1BN3NNNSNM001 | OM4 1 fiber 900 μ m buffered patch cord, SC to pigtail Std. IL – 1 meter. | 1 | 10 |

Fiber Patch Panels and Accessories



QAPP48HDBL



QPPBBL



FQCRCM



FMT1



| Part Number | Description | Std. Pkg. Qty. | Std. Ctn. Qty. |
|-------------|---|----------------------|----------------------|
| QAPP48HDBL | 48-port, angled patch panel which accepts QuickNet™ Pre-Terminated Cassettes and Patch Panel Adapters. | 1 | 10 |
| QPP24BL | 24-port, patch panel which accepts QuickNet [™] Pre-Terminated Cassettes and Patch Panel Adapters. | 1 | 10 |
| QPPBBL | QuickNet™ Patch Panel Blank reserves space for future use and promotes proper airflow and cooling. Use QPPLC24 for label/label cover. | 1 | 10 |

Straight and angled 24-port and 48-port patch panels are available.

| ○ | | | | D |
|----------|---------------|---------------|-------------|------------------|
| Quicknet | Cassette Cabi | e Manager and | Patch Field | Protection Cover |

| FQCRCM | QuickNet™ Cassette Rear Cable Manager. | 1 | 10 |
|--------------------|--|---|----|
| FPFPC1 | 1 RU fiber patch field protection cover. | 1 | 10 |
| Opticom® Trays and | Drawers | | |
| FMT1 | Mount with CFAPPBL1 fiber adapter patch panel to hold up to four QuickNet™ Cassettes, FAP, and FMP adapter panels. | 1 | _ |
| FMD1 | Holds up to 4 FAP or FMP adapter panels. Sliding drawer. | 1 | _ |
| FMS1 | Spools and manages fiber slack in Opticom® 1 RU Rack Mount Fiber Enclosures. | 1 | 10 |
| | | | |

Opticom® QuickNet™ Splice Module

| FOSMF | Fiber optic splice module holds and protects up to 24 | 1 | 10 |
|-------|---|---|----|
| | fusion splices. | | |
| | | | |



Fiber Optic Cable





| Part Number | Description | UOM | MOQ* |
|---------------------------|---|-----|------|
| Distribution Cable | | | |
| FODPX12Y | 12-fiber OM3 multimode OFNP (plenum) rated distribution cable. | Ft. | _ |
| FODPX24Y | 24-fiber OM3 multimode OFNP (plenum) rated distribution cable. | Ft. | _ |
| Interlocking Armor | Distribution | | |
| FOPPX12Y | 12 fiber OM3 multimode OFCP (plenum) rated distribution cable with interlocking armor. | Ft. | _ |
| FSPP924Y | 24 fiber OS2 singlemode OFCP (plenum) rated distribution cable with interlocking armor. | Ft. | _ |
| Indoor/Outdoor Cer | ntral Tube Cable | | |
| FOCRZ12Y | 12-fiber OM4 ONFR (riser) rated indoor/outdoor central tube cable. | Ft. | _ |
| FOCRX12Y | 12-fiber OM3 ONFR (riser) rated indoor/outdoor central tube cable. | Ft. | _ |
| FSCR912Y | 12-fiber OS2 singlemode ONFR (riser) rated indoor/outdoor central tube cable. | Ft. | _ |

^{*}See Panduit's Safety Stock Program for a full list of in-stock fiber cables.

Fiber Build Up Kits



FO12CB

| Part Number | Description | Std. Pkg. Qty. | Std. Ctn. Qty. |
|---------------------|---|----------------------|----------------------|
| Fiber Build Up Kits | | | |
| FO12CB | Build up 250 μm fiber to 900 μm loose buffered coating size; for twelve fibers. | 1 | 1 |
| FO6CB | Build up 250 μm fiber to 900 μm loose buffered coating size; for six fibers. | 1 | 1 |

Fiber Connectors





| Part Number | Description | Std. Pkg. Qty. | Std. Ctn. Qty. |
|--------------------------------|--|----------------------|----------------------|
| OptiCam [™] Pre-Polis | hed Connectors | | |
| FLCDMCXAQY | LC 50/125 μ m OM3/OM4 multimode duplex connector, Aqua boot. | 1 | 10 |
| FLCSMCXAQY | LC 50/125 μ m OM3/OM4 multimode simplex connector, Aqua boot. | 1 | 10 |
| FLCSSCBUY | LC 9/125 μ m singlemode simplex fiber optic connector for 900 μ m. | 1 | 10 |
| FLCDSCBUY | LC 9/125 μ m singlemode duplex fiber optic connector for 900 μ m. | 1 | 10 |
| Field Polished Con | nectors | | |
| FLCSMBLY | LC 50/125µm OM2/OM3/OM4 simplex connector, Aqua boot. | 1 | 10 |
| FLCSSBUY | LC 9/125 μ m OS2 singlemode simplex connector for 900 μ m. | 1 | 10 |
| FSCMCXAQ | SC 50/125µm OM2/OM3/OM4 duplex connector, Aqua boot. | 1 | 10 |
| FSCSBU | SC 9/125µm OS2 singlemode simplex connector, Blue boot. | 1 | 10 |



Cabinets and Thermal Management



S-Type Cabinets





SPDUBRK



| Part Number | Description | Std. Pkg. Qty. | Std. Ctn. Qty |
|-------------|--|----------------------|---------------------|
| Net-Access | S-Type Cabinets | | |
| S6212B | Single hinge perforated front door, split perforated rear doors, solid side panels (2), casters, PDU brackets (1 set), 42 RU, cage nut rails (2 sets). Color: Black. Dimensions: 79.8"H x 23.6"W x 42.0"D (2026mm x 600mm x 1070mm). | 1 | _ |
| S6512B | Single hinge perforated front door, split perforated rear doors, solid side panels (2), casters, PDU brackets (1 set), 45 RU, cage nut rails (2 sets). Color: Black. Dimensions: 85.0"H x 23.6"W x 42.0"D (2160mm x 600mm x 1070mm). | 1 | _ |
| S6522B | Single hinge perforated front door, split perforated rear doors, solid side panels (2), casters, PDU brackets (1 set), 45 RU, cage nut rails (2 sets). Color: Black. Dimensions: 85.0"H x 23.6"W x 48.0"D (2160mm x 600mm x 1200mm). | 1 | _ |
| S6522B9 | Single hinge perforated front door, split perforated rear doors, solid side panels (2), PDU brackets (1 set), 45 RU, cage nut rails (2 sets). Color: Black. Dimensions: 85.0"H x 23.6"W x 48.0"D (2160mm x 600mm x 1200mm). | 1 | _ |
| S7222B | Single hinge perforated front door, split perforated rear doors, solid side panels (2), casters, PDU brackets (1 set), 42 RU, cage nut rails (2 sets). Color: Black. Dimensions: 79.8"H x 27.6"W x 48.0"D (2026mm x 700mm x 1200mm). | 1 | _ |
| S7222BF | Single hinge perforated front door, split perforated rear doors, solid side panels (2), casters, cage nut rails (2 sets), 42 RU, and cable management fingers (1 set). Color: Black. Dimensions: 79.8"H x 27.6"W x 48.0"D (2026mm x 700mm x 1200mm). | 1 | _ |
| S7522B | Single hinge perforated front door, split perforated rear doors, solid side panels (2), casters, PDU brackets (1 set), 45 RU, cage nut rails (2 sets). Color: Black. Dimensions: 85.0"H x 27.6"W x 48.0"D (2160mm x 700mm x 1219mm). | 1 | _ |
| S7529B | Single hinge perforated front door, split perforated rear doors, casters, PDU brackets (1 set), 45 RU, cage nut rails (2 sets). Color: Black. Dimensions: 85.0"H x 27.6"W x 48.0"D (2160mm x 700mm x 1200mm). | 1 | _ |
| S8512BF | Single hinge perforated front door, split perforated rear doors, solid side panels (2), casters, PDU brackets (1 set), 45 RU, cage nut rails (2 sets). Cable management fingers (1 set). Color: Black. Dimensions: 85.0"H x 31.5"W x 42.0"D (2160mm x 800mm x 1070mm). | 1 | _ |
| S8522B | Single hinge perforated front door, split perforated rear doors, solid side panels (2), casters, PDU brackets (1 set), 45 RU, cage nut rails (2 sets). Color: Black. | 1 | _ |

Contact Panduit Customer Service for other colors and sizes.

Net-Access™ S-Type Cabinet Accessories

| NCL ACCCSS | o type oublifet Accessories | | |
|------------|---|---|---|
| SN15F | Finger kit, 100mm (3.9") depth that attaches to posts on 42 RU through 48 RU cabinets. Color: Black. | 1 | _ |
| SPDUBRK | PDU brackets, sold as 1 set. Color: Black. | 1 | _ |
| S2BRK6 | Combination PDU/cable management bracket, 152mm (6") wide full length for 42 RU through 48 RU cabinet. | 1 | _ |
| S2BRK12 | Combination PDU/cable management bracket, 305mm (12") wide full length for 42 RU through 48 RU cabinet. | 1 | _ |

Dimensions: 85.0"H x 31.5"W x 48.0"D (2160mm x 800mm x 1200mm).

(continued on page 14)



Cabinets and Thermal Management (continued)



N-Type Cabinets



NVPDUB



NCSTR4



NVBP



E6412B2



E6212B1

| Part Number | Description | Std. Pkg. Qty. | Std. Ctn. Qty |
|-------------|---|----------------------|---------------------|
| Net-Access™ | N-Type Cabinets | | |
| N8212B | Dual hinge perforated front door, split perforated rear doors, solid side panels (2), #12-24 threaded rails (2 sets), 42 RU, with 2 sets of high density cable management fingers (SN25F). Color: Black. Dimensions: 78.8"H x 31.5"W x 42.0"D (2000mm x 800mm x 1070mm). | 1 | _ |
| N8512B | Dual hinge perforated front door, split perforated rear doors, solid side panels (2), #12-24 threaded rails (2 sets), 45 RU, with 2 sets of high density cable management fingers (SN25F). Color: Black. Dimensions: 84.0"H x 31.5"W x 42.0"D (2134mm x 800mm x 1070mm). | 1 | _ |
| N8512BC | Dual hinge perforated front door, split perforated rear doors, solid side panels (2), cage nut rails (2 sets), 45 RU, with 2 sets of high density cable management fingers (SN25F). Color: Black. Dimensions: 84.0"H x 31.5"W x 42.0"D (2134mm x 800mm x 1070mm). | 1 | _ |
| N8519B | Dual hinge perforated front door, split perforated rear doors, #12-24 threaded rails (2 sets), 45 RU, with 2 sets of high density cable management fingers (SN25F). Color: Black. Dimensions: 84.0"H x 31.5"W x 42.0"D (2134mm x 800mm x 1070mm). | 1 | _ |
| N8519BC | Dual hinge perforated front door, split perforated rear doors, cage nut rails (2 sets), 45 RU, with 2 sets of high density cable management fingers (SN25F). Color: Black. Dimensions: 84.0"H x 31.5"W x 42.0"D (2134mm x 800mm x 1070mm). | 1 | _ |
| N8522B | Dual hinge perforated front door, split perforated rear doors, solid side panels (2), #12-24 threaded rails (2 sets), 45 RU, with 2 sets of high density cable management fingers (SN25F). Color: Black. Dimensions: 84.0"H x 31.5"W x 48.0"D (2134mm x 800mm x 1200mm). | 1 | _ |
| N8522BC | Dual hinge perforated front door, split perforated rear doors, solid side panels (2), cage nut rails (2 sets), 45 RU, with 2 sets of high density cable management fingers (SN25F). Color: Black. Dimensions: 84.0"H x 31.5"W x 48.0"D (2134mm x 800mm x 1200mm). | 1 | _ |

Contact Panduit Customer Service for other colors and sizes.

Net-Access™ N-Type Cabinet Accessories

| NVPDUB | PDU brackets, sold as 1 set. Color: Black. | 1 | _ |
|--------|--|---|---|
| NCSTR4 | Caster kit. 2 fixed casters for front of cabinet, 2 swivel casters for rear of cabinet, 4 mounting plates and 24 screws. Casters add 24mm (1") to height of cabinet. | 1 | _ |
| NVBP | Vertical blanking panels with pass-through holes for 42 RU through 48 RU cabinets. | 1 | _ |

Enterprise Cabinets

| E6412B2 | Enterprise cabinet, 24 RU, single hinge perforated front and rear doors with keyed locks, (2) solid single piece side panels with ¼ turn locks, and casters. Fully assembled, Black. Dimensions: 46.7"H x 23.5"W x 42.0"D (1187mm x 600mm x 1070mm) | 1 | _ |
|---------|--|---|---|
| E6212B1 | Enterprise cabinet, 12 RU, single hinge perforated front and rear doors with keyed locks, (2) solid single piece side panels with ¼ turn locks, and casters. Fully assembled, Black. Dimensions: 25.7"H x 23.5"W x 42.0"D (654mm x 600mm x 1070mm). | 1 | _ |

(continued on page 15)



Cabinets and Thermal Management (continued)







DIRBB2007S21W



DIRLC2214M21W





CTCN3X5



CTGN3X5

TLBP1R-V

| | | Std. | Std. | | | | | | |
|-------------------------------|--|--------------|-------------|--|--|--|--|--|--|
| Part Number | Description | Pkg. Qty. | Ctn. Qty | | | | | | |
| Net-Direct™ Air Inlet Ducting | | | | | | | | | |
| CDE1 | 1 RU that resides below the switch provides cold aisle airflow to Cisco^ 4948, 4928, and 4924. Optimized for use in server cabinet applications, Black. | 1 | _ | | | | | | |
| CDE2 | 2 RU that resides in-line and below switch provides cold aisle airflow to Cisco^ Nexus N2K-C2148T-1GE, N2K-C2248TP-1GE, and N2K-C2232PP-10GE fabric extenders and Cisco^ WS-C4948E-F, WS-C4948E-F-S, and WS-C4948E-F-E. Optimized for use in server cabinet applications, Black. | 1 | _ | | | | | | |
| CNLTD142A3 | Designed for Cisco [^] Nexus 7009 switch. Consists of 3 RU top and 3 RU bottom inlet ducts and a side duct, Black. | 1 | _ | | | | | | |
| CNLTD21B2 | Designed for Cisco [^] Catalyst 4900M switch. Consists of one 2 RU inlet duct and a side duct, Black. | 1 | _ | | | | | | |
| CNLTD52A2 | Designed for Cisco [^] Catalyst 6504-E switch. Consists of 2 RU top and 2 RU bottom inlet ducts and a side duct, Black. | 1 | _ | | | | | | |
| CNLTD72A3 | Designed for Cisco [^] MDS 9506 switch. Consists of 3 RU top and 3 RU bottom inlet ducts and a side duct, Black. | 1 | _ | | | | | | |
| DIFBA2002S00S | Designed for Cisco [^] Nexus 9396 switch, Black. | 1 | _ | | | | | | |
| DIFBA3003S00S | Designed for Cisco [^] Nexus 93128 switch, Black. | 1 | _ | | | | | | |
| DIRBB2007S21W | Designed for Cisco^ Nexus 7004 switch. Consists of one 2 RU inlet duct and a side duct, Black. | 1 | _ | | | | | | |
| DIRLC2214M21W | Designed for Cisco [^] Catalyst 6509-E switch. Consists of 2 RU top and 2 RU bottom inlet ducts and a side duct, Black. | 1 | _ | | | | | | |
| DIRLC25S23W | Designed for Cisco [^] Catalyst 6880 switch. Consists of 3 RU top and 5 RU side duct, Black. | 1 | _ | | | | | | |
| DIRLC3210S17W | Designed for Cisco [^] Catalyst 6807-XL switch. Consists of 3 RU top and 2 RU bottom duct and side duct, Black. | 1 | _ | | | | | | |

and certain other countries.

Net-Access™ Air Sealing Accessories

| NCI-ACCESS AII | Sealing Accessories | | |
|----------------|--|---|----|
| CTCN3X5 | Used to seal off 3.5" x 5" cabinet top openings. Can also be used to add the CTGN3X5 to openings where the snap-on cover has been removed. For use with Net-Access™ Cabinets, Black. | 1 | 10 |
| CTGN3X5 | Cool Boot® Fitting, used to seal off 3" x 5" cabinet top openings when cables are routed through the top of a cabinet, Black. | 1 | 10 |
| TLBP1R-V | 1 RU tool-less blanking panel, round hole 19" (483mm) width for tapped rails. | 5 | _ |
| TLBP1S-V | 1 RU tool-less blanking panel, square hole 19" (483mm) width for 3/8" cage nut holes (may be used with or without cage nuts installed). | 5 | _ |
| TLBP2S-V | 2 RU tool-less blanking panel, square hole 19" (483mm) width for 3/8" cage nut holes (may be used with or without cage nuts installed). | 5 | _ |
| FLBSIM-51 | Full-length blanking shade blanks out 4-51 consecutive rack units on standard 19" (483mm) wide vertical mounting rails. | 1 | _ |
| RFG6X8SMY | Cool Boot® Bottom of Cabinet Raised Floor Air Sealing Grommet overall size of 6" x 8" (152.4mm x 203.2mm) allows for 4.2" x 6.2" (106.7mm x 157.5mm) capacity. Color: Navy Blue. | 1 | 10 |



Racks, Shelves and Accessories



| | | Std. Pkg. | Std. Ctn. |
|--------------|---|--------------|--------------|
| Part Number | Description | Qty. | Qty. |
| Racks | | | |
| R2P | 2 post rack, 45 RU, with #12-24 threaded rails, RU spaces numbered bottom up. | 1 | 1 |
| R4P | 4 post rack, 45 RU, 30" deep, with #12-24 threaded rails, RU spaces numbered bottom up, adjustable front and rear rails. | 1 | 1 |
| R4PCN | 4 post rack, 45 RU, 30" deep, with cage nut rails, RU spaces numbered bottom up, adjustable front and rear rails. | 1 | 1 |
| Rack Accesso | pries | | |
| RSHLF | 1 RU 19"W x 30"D 4 post rack vented shelf, adjustable mounting along the depth of the shelf. | 1 | _ |
| SRM19FM1 | 1 RU 19"W x 15"D 2 post rack front mount shelf. | 1 | _ |
| DPFP1 | 1 RU 19"W horizontal rack filler panel. | 1 | 10 |
| CMBRC5 | 5 RU 3.3"D bend radius control finger set, one-piece unit with five bend radius control fingers, for use with active equipment. | 1 | 10 |
| CMLT19 | 4 RU lower trough with 1.3" bend radius; mounts to the bottom of a standard 19" EIA rack, includes hardware kit. | 1 | _ |
| CMUT19 | 2 RU upper trough with 1.3" bend radius, mounts to the top of a standard 19" EIA rack, includes hardware kit. | 1 | _ |
| R2PPDUB | Power Distribution Unit (PDU) brackets for 2 and 4 post racks, set of 2 brackets. | 1 | _ |
| RFAKIT | Rack anchor kit for concrete floor, set of four. | 1 | 10 |

Cable Managers



WMPVHC45E



PRV8



WMPSE



| Description Strunner™ Vertical Cable Manager, front and rear, 45 RU, 4"W x 5"D and rear channels, includes covers. tRunner™ Vertical Cable Manager, front only, 45 RU, 4"W x 5"D annel, includes covers. tRunner™ Vertical Cable Manager, front and rear, 45 RU, 6"W x 6"D and rear channels, includes covers. tchRunner™ Vertical Cable Manager, front and rear, 45 RU, w x 10"D front channel and 6"W x 6"D rear channel. tchRunner™ Vertical Cable Manager, front only, 45 RU, w x 10"D channel. | Std. Pkg. Qty. 1 1 1 1 | Std. Ctn. Qty. |
|---|---|--|
| tRunner™ Vertical Cable Manager, front and rear, 45 RU, 4"W x 5"D and rear channels, includes covers. tRunner™ Vertical Cable Manager, front only, 45 RU, 4"W x 5"D annel, includes covers. tRunner™ Vertical Cable Manager, front and rear, 45 RU, 6"W x 6"D and rear channels, includes covers. tchRunner™ Vertical Cable Manager, front and rear, 45 RU, 6"W x 6"D and rear channels, includes covers. tchRunner™ Vertical Cable Manager, front and rear, 45 RU, w x 10"D front channel and 6"W x 6"D rear channel. tchRunner™ Vertical Cable Manager, front only, 45 RU, w x 10"D channel. | Pkg. Qty. | Ctn. Qty. |
| tRunner™ Vertical Cable Manager, front and rear, 45 RU, 4"W x 5"D and the archannels, includes covers. tRunner™ Vertical Cable Manager, front only, 45 RU, 4"W x 5"D annel, includes covers. tRunner™ Vertical Cable Manager, front and rear, 45 RU, 6"W x 6"D and rear channels, includes covers. tchRunner™ Vertical Cable Manager, front and rear, 45 RU, 6"W x 10"D front channel and 6"W x 6"D rear channel. tchRunner™ Vertical Cable Manager, front only, 45 RU, W x 10"D channel. | 1 1 | - - - |
| nt and rear channels, includes covers. tRunner™ Vertical Cable Manager, front only, 45 RU, 4"W x 5"D annel, includes covers. tRunner™ Vertical Cable Manager, front and rear, 45 RU, 6"W x 6"D nt and rear channels, includes covers. tchRunner™ Vertical Cable Manager, front and rear, 45 RU, V x 10"D front channel and 6"W x 6"D rear channel. tchRunner™ Vertical Cable Manager, front only, 45 RU, V x 10"D channel. | 1 1 | - - - |
| annel, includes covers. tRunner™ Vertical Cable Manager, front and rear, 45 RU, 6"W x 6"D nt and rear channels, includes covers. tchRunner™ Vertical Cable Manager, front and rear, 45 RU, V x 10"D front channel and 6"W x 6"D rear channel. tchRunner™ Vertical Cable Manager, front only, 45 RU, V x 10"D channel. | 1 | - |
| nt and rear channels, includes covers. tchRunner™ Vertical Cable Manager, front and rear, 45 RU, V x 10"D front channel and 6"W x 6"D rear channel. tchRunner™ Vertical Cable Manager, front only, 45 RU, V x 10"D channel. | 1 | _ |
| V x 10"D front channel and 6"W x 6"D rear channel. tchRunner™ Vertical Cable Manager, front only, 45 RU, V x 10"D channel. | | _ |
| V x 10"D channel. | 1 | |
| toh Dunnar M Vartical Cable Managar front and rook 45 DU | | _ |
| tchRunner™ Vertical Cable Manager, front and rear, 45 RU, V x 10"D front channel and 8"W x 6"D rear channel. | 1 | _ |
| tchRunner™ Vertical Cable Manager front and rear, 45 RU, W x 10"D front channel and 12"W x 6"D rear channel. | 1 | _ |
| | | |
| tchRunner™ 6 Inch (152mm) Dual Hinge Door for 45 RU. | 1 | _ |
| tchRunner™ 8 Inch (203mm) Dual Hinge Door for 45 RU. | 1 | _ |
| tchRunner™ 12 Inch (305mm) Dual Hinge Door for 45 RU. | 1 | _ |
| s | | |
| chLink™ Horizontal Cable Manager with hinged cover, front and rear, 1 RU. | 1 | _ |
| tchLink™ Horizontal Cable Manager with hinged cover, front only, 1 RU. | 1 | _ |
| chLink™ Horizontal Cable Manager with hinged cover, front and rear, 2 RU. | 1 | _ |
| tchLink™ Horizontal Cable Manager with hinged cover, front only, 2 RU. | 1 | _ |
| tManager™ Horizontal Cable Manager with hinged cover, front and rear, RU. | 1 | _ |
| tManager™ Horizontal Cable Manager with hinged cover, front and rear, RU. | 1 | _ |
| tManager [™] Horizontal Cable Manager with hinged cover, front only, 2 RU. | 1 | _ |
| tManager™ Horizontal Cable Manager with hinged cover, front only, 4 RU. | 1 | _ |
| t | | |
| RU 6"D hinged wall mount bracket, accepts 19" patch panels, horizontal nagers, and equipment. | 1 | _ |
| to t | Ax 10"D front channel and 8"W x 6"D rear channel. ChRunner™ Vertical Cable Manager front and rear, 45 RU, M x 10"D front channel and 12"W x 6"D rear channel. ChRunner™ 6 Inch (152mm) Dual Hinge Door for 45 RU. ChRunner™ 8 Inch (203mm) Dual Hinge Door for 45 RU. ChRunner™ 12 Inch (305mm) Dual Hinge Door for 45 RU. ChLink™ Horizontal Cable Manager with hinged cover, front and rear, 1 RU. ChLink™ Horizontal Cable Manager with hinged cover, front only, 1 RU. ChLink™ Horizontal Cable Manager with hinged cover, front only, 2 RU. Manager™ Horizontal Cable Manager with hinged cover, front and rear, U. Manager™ Horizontal Cable Manager with hinged cover, front and rear, U. Manager™ Horizontal Cable Manager with hinged cover, front and rear, U. Manager™ Horizontal Cable Manager with hinged cover, front only, 2 RU. Manager™ Horizontal Cable Manager with hinged cover, front only, 4 RU. Manager™ Horizontal Cable Manager with hinged cover, front only, 4 RU. Manager™ Horizontal Cable Manager with hinged cover, front only, 4 RU. Manager™ Horizontal Cable Manager with hinged cover, front only, 4 RU. Manager™ Horizontal Cable Manager with hinged cover, front only, 4 RU. Manager™ Horizontal Cable Manager with hinged cover, front only, 4 RU. | Ax 10"D front channel and 8"W x 6"D rear channel. ChRunner™ Vertical Cable Manager front and rear, 45 RU, Ax 10"D front channel and 12"W x 6"D rear channel. ChRunner™ 6 Inch (152mm) Dual Hinge Door for 45 RU. ChRunner™ 8 Inch (203mm) Dual Hinge Door for 45 RU. ChRunner™ 12 Inch (305mm) Dual Hinge Door for 45 RU. ChLink™ Horizontal Cable Manager with hinged cover, front and rear, 1 RU. ChLink™ Horizontal Cable Manager with hinged cover, front only, 1 RU. ChLink™ Horizontal Cable Manager with hinged cover, front and rear, 2 RU. ChLink™ Horizontal Cable Manager with hinged cover, front only, 2 RU. ChLink™ Horizontal Cable Manager with hinged cover, front and rear, 1 LU. Manager™ Horizontal Cable Manager with hinged cover, front and rear, 1 LU. Manager™ Horizontal Cable Manager with hinged cover, front and rear, 1 LU. Manager™ Horizontal Cable Manager with hinged cover, front only, 2 RU. Manager™ Horizontal Cable Manager with hinged cover, front only, 2 RU. Manager™ Horizontal Cable Manager with hinged cover, front only, 4 RU. 1 Manager™ Horizontal Cable Manager with hinged cover, front only, 4 RU. 1 U 6"D hinged wall mount bracket, accepts 19" patch panels, horizontal |



Power Distribution Units (PDUs)









| | | | Receptacle | es | | Breake | • | Std. Pkg. | Std. Ctn. |
|--|------|-------|------------|------|---------------------------|--------------------|------|--------------|--------------|
| Part Number | Amps | Volts | Туре | Qty. | Plug | Туре | Qty. | Qty. | Qty. |
| Basic and Basic with Local Meter Horizontal Rack PDUs, Single Phase, NEMKO Certified | | | | | | | | | |
| CMRPSH15 | 15A | 120V | NEMA 5-15R | 10 | NEMA 5-15P | 15A Thermal | 1 | 1 | _ |
| CMRPSH20 | 20A | 120V | NEMA 5-20R | 10 | NEMA 5-20P | 20A Thermal | 1 | 1 | _ |
| CMRPSH20CM | 20A | 120V | NEMA 5-20R | 10 | NEMA L5-20P | 20A Thermal | 1 | 1 | _ |
| CMRPSH20CMTL | 20A | 120V | NEMA 5-20R | 10 | NEMA L5-20P Twist Lock | 20A Thermal | 1 | 1 | _ |
| CMRPSH20STL | 20A | 120V | NEMA 5-20R | 10 | NEMA L5-20P Twist Lock | 20A Thermal | 1 | 1 | _ |
| H1B1B1M2M10AKA0 | 30A | 120V | NEMA 5-20R | 10 | NEMA L5-30P | 20A Single Pole | 2 | 1 | _ |
| HB1B1L4BT10M1 | 30A | 208V | IEC C-13 | 10 | NEMA L6-30P Twist Lock | 15A Thermal | 4 | 1 | _ |

| Basic and Basic with Local Meter Vertical Rack PDUs, Single Phase, NEMKO Certified | | | | | | | | | |
|--|-----|------|-----------------------|------|---------------------------|--------------------|---|---|---|
| CMRPSV15SIL | 15A | 120V | NEMA 5-15R Inline | 20 | NEMA 5-15P | 15A Thermal | 1 | 1 | _ |
| CMRPSV20 | 20A | 120V | NEMA 5-20R | 10 | NEMA 5-20P | 20A Thermal | 1 | 1 | _ |
| CMRPSV20SILTL | 20A | 120V | NEMA 5-20R Inline | 20 | NEMA L5-20P Twist Lock | 20A Thermal | 1 | 1 | _ |
| V1B2B1L2N24ALA0 | 30A | 208V | NEMA 6-20R | 24 | NEMA L6-30P | _ | _ | 1 | _ |
| V1B2B1M2M24AKA0 | 30A | 120V | NEMA 5-20R | 24 | NEMA L5-30P | 20A Single Pole | 2 | 1 | _ |
| V1M2B1L2N30AHA0 | 30A | 208V | IEC C-13/ IEC C-19 | 24/6 | NEMA L6-30P | _ | _ | 1 | _ |
| V1M2B1M2M24AKA0 | 30A | 120V | NEMA 5-20R | 24 | NEMA L5-30P | 20A Single Pole | 2 | 1 | _ |

SmartZone™ Network-Enabled M Series Horizontal Rack PDU with (1) 10/100 RJ45 Ethernet Port and (2) RJ45 Remote Environmental Ports, Single Phase, NEMKO Certified

208V IEC C-13 / IEC 6/2 P1N1B1L2N08ATA0 30A NEMA L6-30P C-19 P1N1B1M2M10AKA0 30A 120V NEMA 5-20R 10 NEMA L5-30P

SmartZone™ Network-Enabled M Series Vertical Rack PDU with (1) 10/100 RJ45 Ethernet Port and (2) RJ45 Remote Environmental Ports, Single Phase, NEMKO Certified

| Q1N1B1C0A24AKA0 | 20A | 120V | NEMA 5-20R | 24 | NEMA L5-20P Twist Lock | _ | _ | 1 | - |
|-----------------|-----|------|-----------------------|------|---------------------------|---|---|---|---|
| Q1N1B1F0A30AHA0 | 20A | 208V | IEC C-13/ IEC C-19 | 24/6 | NEMA L6-20P Twist Lock | _ | _ | 1 | - |
| Q1N2B1L2N30AHA0 | 30A | 208V | IEC C-13/ IEC C-19 | 24/6 | NEMA L6-30P | _ | _ | 1 | _ |
| Q1N2B2C3N30AHA0 | 60A | 208V | IEC C-13/ IEC C-19 | 24/6 | IEC 60309 - 6H 2P+E | _ | _ | 1 | _ |
| Q1N1B1D0A24AKA0 | 20A | 120V | NEMA 5-20R | 24 | NEMA L5-20P Twist Lock | _ | _ | 1 | _ |



Wyr-Grid® Overhead Cable Tray Routing System









WGINTSPLBL WGSPL1218BL



WGBTMWFBL WGSWF4BL



WGWMTB12BL

| Part Number | Description | Std. Pkg. Qty. | Std. Ctn. Qty. |
|---------------------------------|--|----------------------|----------------------|
| Wyr-Grid® Pathway | | | |
| WG12BL10 | 12" wide x 118.35" (3006.2mm) long pathway section used to carry cables horizontally throughout the system. | 10 | _ |
| Wyr-Grid [®] Sidewalls | | | |
| WGINTBRC4BL | Wyr-Grid® 4" (102mm) high Snap-On Intersection Bend Radius Control provides 3" (76mm) bend radius control. | 1 | _ |
| WGSW4BL | Wyr-Grid® 4" (102mm) high Snap-On Sidewalls. | 1 | 40 |
| Wyr-Grid® Splice Co | nnectors | | |
| WGINTSPLBL | Intersection splice connector quickly joins Wyr-Grid® Pathways at all intersections. | 1 | 10 |
| WGSPL1218BL | Straight splice connector quickly joins two 8" (203mm),12" (305mm) or 18" (457mm) wide Wyr-Grid® Pathways together. | 1 | 10 |
| Wyr-Grid® Waterfalls | S | | |
| WGBTMWFBL | Bottom waterfall provides 1.38" (35mm) bend radius control for cables transitioning down into the racks or cabinets from within the Wyr-Grid® Pathway. | 1 | 10 |
| WGSWF4BL | The side waterfall provides 3" (76mm) bend radius control for cables transitioning down into the racks or cabinets from the side of the Wyr-Grid® Pathway. | 1 | 5 |
| Wyr-Grid® Brackets | | | |
| WGTBS12BL | Bracket used to support 12" (305mm) wide Wyr-Grid® Pathway from the ceiling using a pair of 1/2" or 12mm threaded rod drops. | 1 | 5 |
| WGWMTB12BL | Bracket used to support the end of the 12" (305mm) Wyr-Grid® Pathway against the wall. Mounting hardware for attaching to wall not included. | 1 | 5 |

Contact Panduit Customer Service for other pathway widths, 8" (203mm), 18" (457mm), 24" (610mm), and 30" (762mm). For pathway, order number of feet required, in multiples of standard 10' length increments.



6'

36'

FiberRunner® 6x4 Cable Routing System

FRSHC6YL6



FRHC6YL6



FRSHC6YL6



FRBC6X4YL



FRFWC6X4YL



FRH456X4YL



FRIV456X4YL



FRSPJ2X2YL



FRVT6X4YL



F2PCLB58



Std. Std. Pkg. Ctn. **Part Number** Description Qty. Qty. FiberRunner® 6" x 4" (150mm x 100mm) Channel and Cover FR6X4YL6 Channel, 6'. 6' 36' FRHC6YL6 Hinged, snap-on channel cover, 6'. 6' 36'

Split hinged snap-on channel cover, 6'.

| Fibernulliler 6 X 4 | " (150mm x 100mm) Fittings | | |
|---------------------|---|---|---|
| FRBC6X4YL | QuikLock™ Coupler. | 1 | 5 |
| FREC6X4YL | End cap. | 1 | 5 |
| FRFWC6X4YL | 4-way cross fitting. | 1 | 5 |
| FRFWCSC6YL | 4-way cross split cover. | 1 | 5 |
| FRH456X4YL | Horizontal 45° angle fitting. | 1 | 5 |
| FRH45SC6YL | Horizontal 45° angle split cover. | 1 | 5 |
| FRIV456X4YL | Inside Vertical 45° fitting and cover. | 1 | 5 |
| FRIVRA6X4YL | Inside Vertical 90° fitting and cover. | 1 | 5 |
| FROV456X4YL | Outside Vertical 45° angle fitting. | 1 | 5 |
| FROV45SC6YL | Outside Vertical 45° angle split cover. | 1 | 5 |
| FROVRA6X4YL | Outside Vertical 90° angle fitting. | 1 | 5 |
| FROVRASC6YL | Outside Vertical 90° angle split cover. | 1 | 5 |
| FRRA6X4YL | Horizontal right angle fitting. | 1 | 5 |
| FRRASC6YL | Horizontal right angle split cover. | 1 | 5 |
| FRT6X4YL | Horizontal tee fitting. | 1 | 5 |
| FRTSC6YL | Horizontal tee split cover. | 1 | 5 |
| FRRF64YL | Reducer from 6" x 4" FiberRunner® to 4" x 4" Fiber-Duct™ Fitting and Cover. | 1 | 5 |
| FRADC6X4YL | Adapter from 6" x 4" FiberRunner® to 6" x 4" FiberGuide*. | 1 | 5 |

^{*}FiberGuide is a registered trademark of TE Connectivity.

FiberRunner® Spillouts

| • | | | |
|------------|---|---|---|
| FRSPJ2X2YL | Assembles onto 4x4, 6x4, 12x4, or 24x4 FiberRunner® Channel, spilling over the side into a 2x2 vertical exit. | 1 | _ |
| FRSPJC26YL | Used to fully enclose 6x4 channel in conjunction with the spill-over junction FRSPJ2X2YL. | 1 | 5 |
| FRVT6X4YL | Vertical tee with hinged door. | 1 | 5 |
| FIDT4X4BL | Used to route cable into one or two pieces of 1.5" (38mm) diameter split corrugated tubing. Black color only. | 1 | 5 |
| FTR4X4YL | 3-sided vertical tee trumpet spillout. | 1 | 5 |

For other colors replace YL (Yellow) with BL (Black).

FiberRunner® Brackets

| i ibernumer brac | reis | | |
|------------------|--|---|----|
| F2PCLB58 | Two-piece bracket attaches to 3/8" (9.5mm) wide x 1 1/2" (38.1mm) or 3/8" (9.5mm) wide x 2" (50.8mm) ladder rack rail. | 1 | 10 |
| FR6TRBN58 | New 5/8" threaded rod QuikLock™ Bracket for 4" x 4" and 6" x 4" FiberRunner®. | 1 | 10 |
| FRTBWG12BL | FiberRunner® Threaded Rod Trapeze Bracket for Wyr-Grid® 12" width. | 1 | 10 |

Contact Panduit Customer Service for other colors and sizes, 24x4, 12x4, 4x4, and 2x2. For channel and channel cover, order number of feet required, in multiples of standard 6' length increments.



Faceplates



CFFPL4BL



| Part Number | Description | Std. Pkg. Qty. | Std. Ctn. Qty. |
|---------------------------|---|----------------------|----------------------|
| Furniture Faceplate | s | | |
| CFFP4BL | Furniture faceplate, 4-port, standard, Black. | 1 | 10 |
| CFFPL4BL | Furniture faceplate with labeling, 4-port, standard, Black. | 1 | 10 |
| CFFPHM4BL | Furniture faceplate, 4-port, Herman Miler, Black. | 1 | 10 |
| Classic Faceplates | | | |
| CFP2** | Classic faceplate single gang, 2-port. | 1 | 10 |
| CFP4** | Classic faceplate single gang, 4-port. | 1 | 10 |
| CFPL2**Y | Classic faceplate single gang with label, 2-port. | 1 | 10 |
| CFPL4**Y | Classic faceplate single gang with label, 4-port. | 1 | 10 |
| Executive Faceplate | es | | |
| CFPE2**Y | Executive faceplate single gang, 2-port. | 1 | 10 |
| CFPE4**Y | Executive faceplate single gang, 4-port. | 1 | 10 |

^{**}Colors available: EI (Electric Ivory), IW (Off White), and WH (White).

Surface Mount Box



| Part Number | Description | Std. Pkg. Qty. | Std. Ctn. Qty. |
|-------------|---|----------------------|----------------------|
| CBX1IW-A | Surface mount box, 1-port, Off White. | 1 | 10 |
| CBX1WH-A | Surface mount box, 1-port, White. | 1 | 10 |
| CBX2IW-AY | Surface mount box, 2-port, Off White. | 1 | 10 |
| CBX2WH-AY | Surface mount box, 2-port, White. | 1 | 10 |
| CBX4IW-AY | Surface mount box, 4-port, Off White. | 1 | 10 |
| CBX4WH-AY | Surface mount box, 4-port, White. | 1 | 10 |
| CBXF6IW-AY | Surface mount box, 6-port, multimedia, Off White. | 1 | 10 |

Contact Panduit Customer Service for other colors.

Surface Raceway





OFC*IW-X



JB1IW-A

| Part Number | Description | Std. Pkg. Qty. | Std. Ctn. Qty. |
|---------------------------|---|----------------------|----------------------|
| LD Profile Raceway | | | |
| LD3IW6-A | LD3, low voltage 1-piece single channel raceway with adhesive. | 6 Ft. | 120 Ft. |
| LD5IW6-A | LD5, low voltage 1-piece single channel raceway with adhesive. | 6 Ft. | 120 Ft. |
| LD10IW6-A | LD10 low voltage 1-piece single channel raceway with adhesive. | 6 Ft. | 120 Ft. |
| LD Profile Raceway | Fittings | | |
| DCF^IW-X | Drop ceiling/entrance end fitting for use with LD raceway. | 10 | 50 |
| OCF^IW-X | Outside corner fitting for use with LD raceway. | 10 | 50 |
| ECF^IW-E | End cap fitting for use with LD raceway. | 10 | 50 |
| RAF^IW-E | Right angle fitting for use with LD raceway. | 10 | 50 |
| Junction Boxes Use | ed with LD Profile Raceway | | |
| JB1IW-A | Single gang one-piece outlet box with adhesive backing. | 1 | 10 |
| JBX3510IW-A | Single gang two-piece snap together outlet box with adhesive backing. | 1 | 10 |
| JBP1DIW | Single gang power rated two-piece deep outlet box. | 1 | 10 |
| JBP2DIW | Double gang power rated two-piece deep outlet box. | 1 | 10 |

^{*}Raceway listed in 6 foot lengths. Other lengths available include: 8 and 10 foot. ^Insert LD raceway size: 3, 5, 10



Zone Enclosures





PZICEA

PZICE

| Part Number | Description | Std. Pkg. Qty. | Std. Ctn. Qty. |
|-------------|--|----------------------|----------------------|
| PZICEA | PanZone® Active In-Ceiling Enclosure with hinged door gas-assist air cylinders. Accepts up to 2 RU of active equipment and up to 6 RU of passive equipment, includes mounting brackets and integrated horizontal slack manager, AC power provisions, fan assembly, air dam, and electrical junction box. | 1 | _ |
| PZICE | PanZone® Passive In-Ceiling Enclosure with hinged door gas-assist air cylinders. Accepts up to 8 RU of passive equipment, includes mounting brackets and integrated horizontal slack manager. | 1 | _ |

Grounding



GB4B0624TPI-1



RGCBNJ660PY



CGK630**



RGESD2**



RGESD2B-1



RGREJ696Y



RGRKCBNJEJY





RGTBSG-C

TRBSK







UGB-B-SO UGB-B-SO

| Part Number | Description | Std. Pkg. Qty. | Std. Ctn. Qty. |
|-----------------------|---|----------------------|----------------------|
| Rack Grounding | Kits | | |
| CNBK | Bonding Cage Nut Kit. | 1 | _ |
| GB2B0306TPI-1 | Grounding busbar, BICSI 1/4" x 2" x 12" (6.4mm x 51mm x 305mm). | 1 | _ |
| GB4B0624TPI-1 | Grounding busbar, BICSI 1/4" x 4" x 20" (6.4mm x 102mm x 508mm). | 1 | _ |
| GB4B0612TPI-1 | Grounding busbar, BICSI 1/4" x 4" x 12" (6.4mm x 102mm x 305mm). | 1 | _ |
| GB2B0304TPI-1 | Grounding busbar, BICSI 1/4" x 2" x 10" (6.4mm x 51mm x 254mm). | 1 | _ |
| GPQC10-1/0 | Access floor grounding clamp, 7/8" (22.2mm) square, 1 – 1 1/8" (25.4 – 28.6mm) round. | 1 | _ |
| RGCBNJ660P22 | Jumper kits, Common Bonding Network (CBN), #6 AWG (16mm²) jumper, 60" (1.52m) length. | 1 | _ |
| RGCBNJ660PY | Jumper kits, Common Bonding Network (CBN), #6 AWG (16mm²) jumper, 60" (1.52m) length. | 1 | _ |
| RGRKCBNJY | Jumper kit, rack grounding retrofit equipment. | 1 | _ |
| RGRB19U | Grounding busbar kits, 19" (483mm) length, 20 mounting holes, 5/8" (15.9mm) hole spacing. | 1 | _ |
| RGRB19Y | Grounding busbar kits, 19" (483mm) length, 14 mounting holes, 1/2" | 1 | _ |

Grounding strip kits, one, 78.65" (2m) x 0.67" (17mm) x 0.05"

Cabinet Grounding Kits

RGS134-1Y

(12.7mm) hole spacing.

(1.27mm) strip.

(25.0mm) height.

| CGR630U | Complete grounding kit for new installations on cabinets with 42 RUs, threaded #12-24 or M6 rail fasteners and rail depth up to 30" (0.75m). | 1 | _ |
|---------------|---|-----|----|
| CGR630UB | Complete grounding kit for new installations on cabinets with 42 RUs, cage nut rail fasteners and rail depth up to 30" (0.75m). | 1 | _ |
| RGESD2-1 | Two-hole ESD port with 5/8" hole spacing; provided with an ESD protection sticker, 0.16 oz. (5cc) of antioxidant, and two each #12-24 x 1/2" and M6 x 12mm thread-forming screws. | 1 | 20 |
| RGESD2B-1 | Two-hole ESD port with 5/8" hole spacing; provided with an ESD protection sticker, 0.16 oz. (5cc) of antioxidant, two cage nut bonding studs and two #12-24 bonding nuts. | 1 | 20 |
| RGESDWS | Adjustable fabric ESD wrist strap with 6' coil cord, banana plug, 1 meg ohm resistor and 4mm snap. | 1 | _ |
| RGREJ696Y | Grounding jumper; #6 AWG (16mm²); 96" (2.44m) length. | 1 | 10 |
| RGRKCBNJEJY | Rack grounding kit to ground the rack and one piece of equipment; includes one RGRB19U busbar, one HTCT250-2-1 HTAP, and two RGREJ696Y grounding jumpers. | 1 | 10 |
| RGTBSG-C | Green thread-forming bonding screw, #12-24 x 1/2". | 100 | _ |
| TRBSK | Bonding stud kit for threaded #12-24 rail fasteners. | 1 | 4 |
| UGB2/0-414-12 | Universal ground bar accepts #14 – #4 AWG wire in 12 wire ports and up to a 2/0 AWG main equipment grounding conductor with a compression or mechanical connector; 8.28" (210.3mm) length, 0.62" (15.7mm) width, 0.48" (12.2mm) height. | 1 | 10 |
| UGB-B-SO | Universal ground bar bonding stand-offs; includes two stand-offs and hardware; 2.34" (59.3mm) length, 0.63" (15.9mm) width, 0.75" (19.1mm) height. | 1 | 10 |
| UGB-IN-SO | Universal ground bar isolation stand-offs; includes two stand-offs and hardware; 1.57" (40mm) length, 0.59" (15.0mm) width, 0.98" | 1 | 10 |




Labeling



LS8EQ-KIT

| Part Number | Description | Std. Pkg. Qty. | Std. Ctn. Qty. |
|--------------|---|----------------------|----------------------|
| LS8EQ-KIT | Panduit® PanTher™ Hand-Held Label Printing System in kit. Includes LS8EQ printer with QWERTY keypad, one cassette of S100X150VAC self-laminating labels, six AA alkaline batteries, LS8E-ACS, LS8-CASE, LS8-PCKIT, LS8-IB, LS8-WS, quick reference card and operator's manual. USE FOR LABELS THAT MUST BE PRINTED ON THE JOB SITE. | 1 | 1 |
| PTR-CLN | Printer cleaning kit – contains (1) cleaning pen, (8) cleaning solution soaked wipes, (8) foam swabs pre-saturated with cleaning solution, MSDS, and cleaning instructions. | 1 | _ |
| LJSL5-Y3-2.5 | Laser/inkjet, self-laminating label, adhesive polyester, 1.00" W x 1.33" H, 0.47" print-on area, Clear/White, 52 per package. | 1 | 10 |
| NWSLC-2Y | Yellow cable identification sleeve for 2mm simplex fiber cable, 1" length, 100 per pack. | 100 | 1000 |
| R100X125V1T | Turn-Tell® Thermal Transfer Vinyl Label, 1.00" W X 1.25" H, 0.38" print-on area, Clear/White, 3" Core 12 – 10 AWG wire/cable, Category 3 UTP cable. | 2500 | 10000 |
| S100X150YAJ | Laser/inkjet, self-laminating label, polyester, 1.00" W x 1.50" L, 0.50" print-on area, Clear/White. | 1 | 10 |
| S100X150VAC | P1 cassette, self-laminating label, vinyl, 1.00" W x 1.50" H, 0.50" print-on area, Clear/White. | 1 | 10 |
| S100X150VATY | Thermal transfer, self-laminating label, vinyl, 1.00" W x 1.50" H, 0.50" print-on area, Clear/White. | 5000 | _ |
| PROG-EM2GO | Easy-Mark™ Labeling Software for PC, supplied on USB flash drive. For pre-printing communications labels on laser/inkjet printer. | 1 | _ |

Cable Ties and Bundling



HLB2S-C0

HLC3S-X0





HLS1.5S-X0 HLS3S-X0



HLSP1.5S-X0



| HLS-75R0 Hook and loop roll, 75'L (22.9m), 0.75"W (19.1mm), Black. HLS-15R0 Hook and loop roll, 15'L (4.6m), 0.75"W (19.1mm), Black. HLB2S-C0 Hook and loop stacked strip cable tie, 7.0" (178mm) length, (19.1mm) width, nylon loop, polyethylene hook, Black. HLC3S-X0 Hook and loop cinch cable tie, 12.0" (305mm) length, 0.75" (19.1mm) width, nylon hook and loop, nylon cinch ring, Black. | 10 k. | 10 10 10 10 |
|--|---------------------|----------------------|
| HLB2S-C0 Hook and loop stacked strip cable tie, 7.0" (178mm) length, (19.1mm) width, nylon loop, polyethylene hook, Black. HLC3S-X0 Hook and loop cinch cable tie, 12.0" (305mm) length, 0.75" (19.1mm) width, nylon hook and loop, nylon cinch ring, Black | 0.75" 1 10 k. | 100 |
| (19.1mm) width, nylon loop, polyethylene hook, Black. HLC3S-X0 Hook and loop cinch cable tie, 12.0" (305mm) length, 0.75" (19.1mm) width, nylon hook and loop, nylon cinch ring, Black | 10 k. | 100 |
| (19.1mm) width, nylon hook and loop, nylon cinch ring, Blac | k. | |
| | 3" 1 | 40 |
| HLM-15R0 Hook and loop miniature roll cable tie, 15' (4.6m) length, 0.3 (8.4mm) width, nylon loop, polyethylene hook, Black. | | 10 |
| HLS1.5S-X0 Hook and loop strip cable tie, 6.0" (152mm) length, 0.75" (19.1mm) width, nylon loop, polyethylene hook, Black. | 10 | 100 |
| HLS3S-X0 Hook and loop strip cable tie, 12.0" (305mm) length, 0.75" (19.1mm) width, nylon loop, polyethylene hook, Black. | 10 | 100 |
| HLSP1.5S-X0 Hook and Loop cable tie, UL Listed, strip style, 6.0", Standa cross section, Black. | rd 10 | 100 |
| HLT2I-X0 Hook and loop cable loop tie, 8.0" (203mm) length, 0.50" (12.7mm) width, nylon loop, polyethylene hook, Black. | 10 | 100 |
| HLTP2I-X0 Hook and loop cable tie, UL Listed, 8.0", Intermediate cross section, Black. | 10 | 100 |
| TTS-35RX0 Hook and loop roll, 10 roll pack, low profile, 35'L (10.7m), 0. (19.1mm), Black. | 75"W 1 | 10 |
| PLT3I-C Cable tie, 11.4"L (290mm), Intermediate, nylon, Natural. | 100 | 1000 |
| PLT3S-C2 Cable tie, 11.5"L (292mm) Standard, nylon, Red. | 100 | 1000 |
| PLT8LH-C0 Cable tie, 27.6"L (701mm), Light-Heavy, weather resistant, E | Black. 100 | 2000 |
| PLT4S-M30 Cable tie, 14.5"L (368mm), Standard, heat stabilized, Black. | 1000 | 10000 |
| PLT3S-M2 Cable tie, 11.5"L (292mm) Standard, nylon, Red. | 1000 | 10000 |
| PLT4I-M Cable tie, 14.5"L (368mm), Intermediate, nylon, Natural. | 1000 | 10000 |



Security Devices



PSL-LCAB-BU



PSL-DCJB



PSL-DCPLS


| Part Number | Description | Std. Pkg. Qty. | Std. Ctn. Qty. |
|---------------|---|----------------------|----------------------|
| PSL-LCAB-BU | LC duplex adapter blockout device, ten devices (Blue) and one removal tool (Black). | 1 | 20 |
| PSL-DCJB-BL | Jack module blockout device, ten block-outs (Black) and one removal tool (Black). | 1 | 20 |
| PSL-DCJB-BU | Jack module blockout device, ten block-outs (Blue) and one removal tool (Black). | 1 | 20 |
| PSL-DCJB | Jack module blockout device, ten block-outs (Red) and one removal tool (Black). | 1 | 20 |
| PSL-DCPLX-BL | RJ45 plug lock-in device, ten devices (Black) and one installation/removal tool (Black). | 1 | 20 |
| PSL-DCPLRX-BU | Recessed RJ45 plug lock-in device, ten devices (Blue) and one installation/removal tool (Black). | 1 | 20 |
| PSL-DCPLS | Super recessed RJ45 plug lock-in device, ten devices (Red) and one installation/removal tool (Black). | 1 | 20 |

Tools



FCAMKIT

| Part Number | Description | Std. Pkg. Qty. | Std. Ctn. Qty. |
|-------------|---|----------------------|----------------------|
| EGJT | TG jack termination tool. | 1 | _ |
| TGJT | TG jack termination tool, for high-volume installations. | 1 | _ |
| CJAST | Copper cable jacket stripper. | 1 | 1 |
| CWST | Copper wire snips. | 1 | 1 |
| PDT110 | 110 punchdown tool. | 1 | 1 |
| CBOT24K | Cable bundle organizing tool. | 1 | 10 |
| FIELDKIT | Field polish fiber optic termination kit for all field polish connectors. | 1 | _ |
| FCAMKIT | OptiCam™ Termination Kit for pre-polished connectors. | 1 | 1 |



Tinley Park, IL 60487

800.777.3300

www.panduit.com