

Chipsmall Limited consists of a professional team with an average of over 10 year of expertise in the distribution of electronic components. Based in Hongkong, we have already established firm and mutual-benefit business relationships with customers from, Europe, America and south Asia, supplying obsolete and hard-to-find components to meet their specific needs.

With the principle of "Quality Parts, Customers Priority, Honest Operation, and Considerate Service", our business mainly focus on the distribution of electronic components. Line cards we deal with include Microchip, ALPS, ROHM, Xilinx, Pulse, ON, Everlight and Freescale. Main products comprise IC, Modules, Potentiometer, IC Socket, Relay, Connector. Our parts cover such applications as commercial, industrial, and automotives areas.

We are looking forward to setting up business relationship with you and hope to provide you with the best service and solution. Let us make a better world for our industry!



## Contact us

Tel: +86-755-8981 8866 Fax: +86-755-8427 6832

Email & Skype: info@chipsmall.com Web: www.chipsmall.com

Address: A1208, Overseas Decoration Building, #122 Zhenhua RD., Futian, Shenzhen, China









## Is Now Part of



## ON Semiconductor®

# To learn more about ON Semiconductor, please visit our website at www.onsemi.com

Please note: As part of the Fairchild Semiconductor integration, some of the Fairchild orderable part numbers will need to change in order to meet ON Semiconductor's system requirements. Since the ON Semiconductor product management systems do not have the ability to manage part nomenclature that utilizes an underscore (\_), the underscore (\_) in the Fairchild part numbers will be changed to a dash (-). This document may contain device numbers with an underscore (\_). Please check the ON Semiconductor website to verify the updated device numbers. The most current and up-to-date ordering information can be found at <a href="www.onsemi.com">www.onsemi.com</a>. Please email any questions regarding the system integration to Fairchild <a href="guestions@onsemi.com">guestions@onsemi.com</a>.

ON Semiconductor and the ON Semiconductor logo are trademarks of Semiconductor Components Industries, LLC dba ON Semiconductor or its subsidiaries in the United States and/or other countries. ON Semiconductor owns the rights to a number of patents, trademarks, copyrights, trade secrets, and other intellectual property. A listing of ON Semiconductor's product/patent coverage may be accessed at www.onsemi.com/site/pdf/Patent-Marking.pdf. ON Semiconductor reserves the right to make changes without further notice to any products herein. ON Semiconductor makes no warranty, representation or guarantee regarding the suitability of its products for any particular purpose, nor does ON Semiconductor assume any liability arising out of the application or use of any product or circuit, and specifically disclaims any and all liability, including without limitation special, consequential or incidental damages. Buyer is responsible for its products and applications using ON Semiconductor products, including compliance with all laws, regulations and safety requirements or standards, regardless of any support or applications information provided by ON Semiconductor. "Typical" parameters which may be provided in ON Semiconductor data sheets and/or specifications can and do vary in different applications and actual performance may vary over time. All operating parameters, including "Typicals" must be validated for each customer application by customer's technical experts. ON Semiconductor does not convey any license under its patent rights nor the rights of others. ON Semiconductor products are not designed, intended, or authorized for use as a critical component in life support systems or any EDA Class 3 medical devices or medical devices with a same or similar classification in a foreign jurisdiction or any devices intended for implantation in the human body. Should Buyer purchase or use ON Semiconductor products for any such unintended or unauthorized application, Buyer shall indemnify and hold ON Semiconductor and its officer

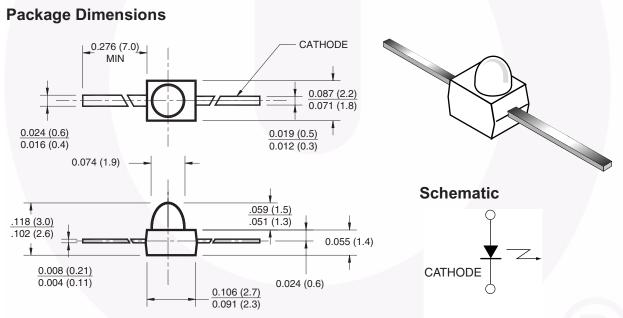


November 2009

# QEB373 Subminiature Plastic Infrared Emitting Diode

## **Features**

- T-3/4 (2mm) Surface Mount Package
- Tape & Reel Option (See Tape & Reel Specifications)
- Lead Form Options: Gullwing, Yoke, Z-Bend
- Narrow Emission Angle, 24°
- Wavelength = 875nm, AlGaAs
- Clear Lens
- Matched Photosensor: QSB363
- High Radiant Intensity



### Notes:

- 1. Dimensions are in inches (mm).
- 2. Tolerance of ±.010 (.25) on all non nominal dimensions unless otherwise specified.

## **Absolute Maximum Ratings** (T<sub>A</sub> = 25°C unless otherwise specified)

Stresses exceeding the absolute maximum ratings may damage the device. The device may not function or be operable above the recommended operating conditions and stressing the parts to these levels is not recommended. In addition, extended exposure to stresses above the recommended operating conditions may affect device reliability. The absolute maximum ratings are stress ratings only.

Symbol	Parameter	Rating	Unit	
T <sub>OPR</sub>	Operating Temperature	-40 to +100	°C	
T <sub>STG</sub>	Storage Temperature	-40 to +100	°C	
T <sub>SOL-I</sub>	Soldering Temperature (Iron) <sup>(2,3,4)</sup>	240 for 5 sec	°C	
T <sub>SOL-F</sub>	Soldering Temperature (Flow) <sup>(2,3)</sup>	260 for 10 sec	°C	
I <sub>F</sub>	Continuous Forward Current	50	mA	
V <sub>R</sub>	Reverse Voltage	5	V	
P <sub>D</sub>	Power Dissipation <sup>(1)</sup>	100	mW	

#### Notes:

- 1. Derate power dissipation linearly 1.33mW/°C above 25°C.
- 2. RMA flux is recommended.
- 3. Methanol or isopropyl alcohols are recommended as cleaning agents.
- 4. Soldering iron 1/16" (1.6mm) minimum from housing.

## **Electrical/Optical Characteristics** (T<sub>A</sub> = 25°C)

Symbol	Parameter	Test Conditions	Min.	Тур.	Max.	Units
$\lambda_{P}$	Peak Emission Wavelength	I <sub>F</sub> = 100mA		875		nm
Θ	Emission Angle	I <sub>F</sub> = 100mA		±12		0
V <sub>F</sub>	Forward Voltage	I <sub>F</sub> = 100mA, t <sub>p</sub> = 20ms			1.7	V
I <sub>R</sub>	Reverse Current	V <sub>R</sub> = 5V			100	μA
I <sub>e</sub>	Radiant Intensity	I <sub>F</sub> = 100mA, tp = 20ms	16			mW/sr
t <sub>r</sub>	Rise Time	I <sub>F</sub> = 100mA		800		ns
t <sub>f</sub>	Fall Time	t <sub>p</sub> = 20ms		800		ns

## **Typical Performance Curves**

Fig. 1 Maximum Forward Current vs.
Temperature

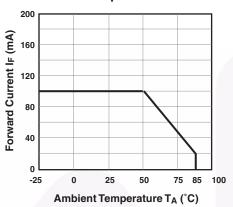


Fig. 3 Peak Emission Wavelength vs.
Ambient Temperature

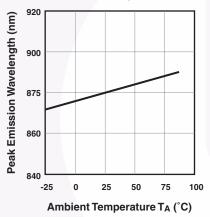


Fig. 5 Relative Radiant Flux vs. Ambient Temperature

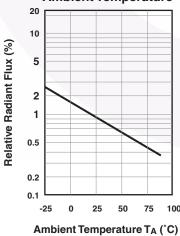


Fig. 2 Relative Radiant Intensity vs. Wavelength

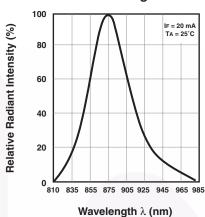


Fig. 4 Forward Current vs. Forward Voltage

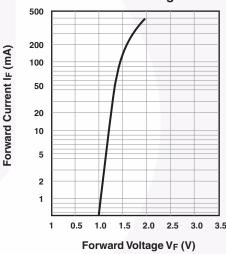
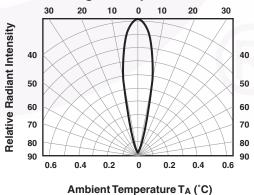


Fig. 6 Relative Radiant Intensity vs. Angular Displacement

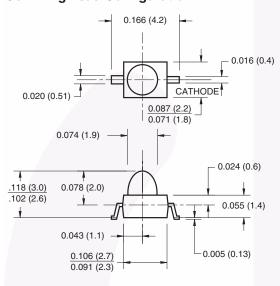


## **Surface Mount Options for T-3/4 Package**

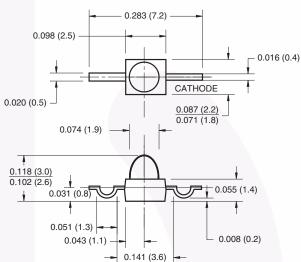
#### **Features**

- Three lead forming options: Gull Wing, Yoke and Z-Bend
- Compatible with automatic placement equipment
- Supplied on tape and reel or in bulk packaging
- Compatible with vapor phase reflow solder processes

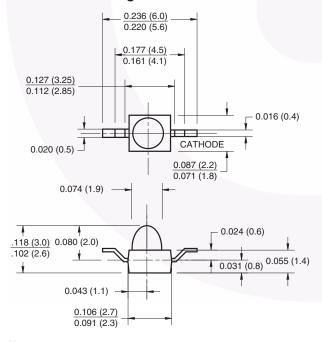
## **Gull Wing Lead Configuration**



## Yoke Lead Configuration



## **Z-Bend Lead Configuration**



Notes: (Applies to all package drawings)

- 1. Dimensions are in inches (mm).
- 2. Tolerance of ±.010 (.25) on all non nominal dimensions unless otherwise specified.





The Power Franchise®

p wer

TinyBoost™

TinyBuck™

TinyLogic<sup>®</sup>

TINYOPTO™

TinyPower™

#### **TRADEMARKS**

The following includes registered and unregistered trademarks and service marks, owned by Fairchild Semiconductor and/or its global subsidiaries, and is not intended to be an exhaustive list of all such trademarks.

 Auto-SPM™
 F-PFS™

 Build it Now™
 FRFET®

 CorePLUS™
 Global Power Resource

 CorePOWER™
 Green FPS™

 CROSSVOLT™
 Green FPS™ e-Series™

 $\begin{array}{lll} \operatorname{CTL^{TM}} & \operatorname{Gmax^{TM}} \\ \operatorname{Current} \operatorname{Transfer} \operatorname{Logic^{TM}} & \operatorname{GTO^{TM}} \\ \operatorname{EcoSPARK}^{\circledcirc} & \operatorname{IntelliMAX^{TM}} \\ \operatorname{EfficentMax^{TM}} & \operatorname{ISOPLANAR^{TM}} \\ \operatorname{EZSWITCH^{TM}}^* & \operatorname{MegaBuck^{TM}} \\ \end{array}$ 

MICROCOUPLER™
MicroFET™
MicroPak™
MilerDrive™
MotionMax™
Fairchild® Motion-SPM™
FACT Quiet Series™ OPTOLOGIC®

FAST®
FastvCore™
FETBench™
PDP S
FlashWriter®\*

FETBench<sup>TM</sup> PDP SPM<sup>TM</sup>
FlashWriter<sup>®\*</sup> Power-SPM<sup>TM</sup>
FPS<sup>TM</sup>

PowerTrench<sup>®</sup>
PowerXS™

Programmable Active Droop™

QFET<sup>®</sup>
QS™
Quiet Series™
RapidConfigure™

Saving our world, 1mW/W/kW at a time  $^{\mbox{\scriptsize TM}}$ 

SmartMax<sup>TM</sup>
SMART START<sup>TM</sup>
SPM<sup>®</sup>
STEALTH<sup>TM</sup>
SuperFET<sup>TM</sup>
SuperSOT<sup>TM</sup>
SuperSOT<sup>TM</sup>
SuperSOT<sup>TM</sup>
SuperSOT<sup>TM</sup>
SyncFET<sup>TM</sup>
SyncFET<sup>TM</sup>
Sync-Lock<sup>TM</sup>
Sync-Lock<sup>TM</sup>
SYSTEM ®\*

GEMERAL

TinyPWM™
TinyWire™
TriFault Detect™
TRUECURRENT™\*
SerDes™

SerDes
UHC®
Ultra FRFET™
UniFET™
VCX™
VisualMax™
XS™

\* Trademarks of System General Corporation, used under license by Fairchild Semiconductor.

OPTOPLANAR®

#### DISCLAIMER

FACT<sup>®</sup>

FAIRCHILD SEMICONDUCTOR RESERVES THE RIGHT TO MAKE CHANGES WITHOUT FURTHER NOTICE TO ANY PRODUCTS HEREIN TO IMPROVE RELIABILITY, FUNCTION, OR DESIGN. FAIRCHILD DOES NOT ASSUME ANY LIABILITY ARISING OUT OF THE APPLICATION OR USE OF ANY PRODUCT OR CIRCUIT DESCRIBED HEREIN; NEITHER DOES IT CONVEY ANY LICENSE UNDER ITS PATENT RIGHTS, NOR THE RIGHTS OF OTHERS. THESE SPECIFICATIONS DO NOT EXPAND THE TERMS OF FAIRCHILD'S WORLDWIDE TERMS AND CONDITIONS, SPECIFICALLY THE WARRANTY THEREIN, WHICH COVERS THESE PRODUCTS.

### LIFE SUPPORT POLICY

FAIRCHILD'S PRODUCTS ARE NOT AUTHORIZED FOR USE AS CRITICAL COMPONENTS IN LIFE SUPPORT DEVICES OR SYSTEMS WITHOUT THE EXPRESS WRITTEN APPROVAL OF FAIRCHILD SEMICONDUCTOR CORPORATION.

#### As used herein:

- Life support devices or systems are devices or systems which, (a) are intended for surgical implant into the body or (b) support or sustain life, and (c) whose failure to perform when properly used in accordance with instructions for use provided in the labeling, can be reasonably expected to result in a significant injury of the user.
- A critical component in any component of a life support, device, or system whose failure to perform can be reasonably expected to cause the failure of the life support device or system, or to affect its safety or effectiveness.

#### ANTI-COUNTERFEITING POLICY

Fairchild Semiconductor Corporation's Anti-Counterfeiting Policy. Fairchild's Anti-Counterfeiting Policy is also stated on our external website, www.fairchildsemi.com, under Sales Support.

Counterfeiting of semiconductor parts is a growing problem in the industry. All manufacturers of semiconductor products are experiencing counterfeiting of their parts. Customers who inadvertently purchase counterfeit parts experience many problems such as loss of brand reputation, substandard performance, failed applications, and increased cost of production and manufacturing delays. Fairchild is taking strong measures to protect ourselves and our customers from the proliferation of counterfeit parts. Fairchild strongly encourages customers to purchase Fairchild parts either directly from Fairchild or from Authorized Fairchild Distributors who are listed by country on our web page cited above. Products customers buy either from Fairchild directly or from Authorized Fairchild Distributors are genuine parts, have full traceability, meet Fairchild's quality standards for handling and storage and provide access to Fairchild's full range of up-to-date technical and product information. Fairchild and our Authorized Distributors will stand behind all warranties and will appropriately address any warranty issues that may arise. Fairchild will not provide any warranty coverage or other assistance for parts bought from Unauthorized Sources. Fairchild is committed to combat this global problem and encourage our customers to do their part in stopping this practice by buying direct or from authorized distributors.

#### PRODUCT STATUS DEFINITIONS

#### **Definition of Terms**

Datasheet Identification	Product Status	Definition
Advance Information	Formative / In Design	Datasheet contains the design specifications for product development. Specifications may change in any manner without notice.
Preliminary	First Production	Datasheet contains preliminary data; supplementary data will be published at a later date. Fairchild Semiconductor reserves the right to make changes at any time without notice to improve design.
No Identification Needed	Full Production	Datasheet contains final specifications. Fairchild Semiconductor reserves the right to make changes at any time without notice to improve the design.
Obsolete	Not In Production	Datasheet contains specifications on a product that is discontinued by Fairchild Semiconductor. The datasheet is for reference information only.

Rev. I40

ON Semiconductor and in are trademarks of Semiconductor Components Industries, LLC dba ON Semiconductor or its subsidiaries in the United States and/or other countries. ON Semiconductor owns the rights to a number of patents, trademarks, copyrights, trade secrets, and other intellectual property. A listing of ON Semiconductor's product/patent coverage may be accessed at <a href="www.onsemi.com/site/pdf/Patent-Marking.pdf">www.onsemi.com/site/pdf/Patent-Marking.pdf</a>. ON Semiconductor reserves the right to make changes without further notice to any products herein. ON Semiconductor assume any liability arising out of the application or use of any product or circuit, and specifically disclaims any and all liability, including without limitation special, consequential or incidental damages. Buyer is responsible for its products and applications using ON Semiconductor products, including compliance with all laws, regulations and safety requirements or standards, regardless of any support or applications information provided by ON Semiconductor. "Typical" parameters which may be provided in ON Semiconductor data sheets and/or specifications can and do vary in different applications and actual performance may vary over time. All operating parameters, including "Typicals" must be validated for each customer application by customer's technical experts. ON Semiconductor does not convey any license under its patent rights nor the rights of others. ON Semiconductor products are not designed, intended, or authorized for use as a critical component in life support systems or any FDA Class 3 medical devices or medical devices with a same or similar classification in a foreign jurisdiction or any devices intended for implantation in the human body. Should Buyer purchase or use ON Semiconductor products for any such unintended or unauthorized application, Buyer shall indemnify and hold ON Semiconductor and its officers, employees, subsidiaries, affiliates, and distributors harmless against all claims, costs, damages, and exp

### **PUBLICATION ORDERING INFORMATION**

#### LITERATURE FULFILLMENT:

Literature Distribution Center for ON Semiconductor 19521 E. 32nd Pkwy, Aurora, Colorado 80011 USA Phone: 303-675-2175 or 800-344-3860 Toll Free USA/Canada Fax: 303-675-2176 or 800-344-3867 Toll Free USA/Canada Email: orderlit@onsemi.com N. American Technical Support: 800–282–9855 Toll Free USA/Canada
Europe, Middle East and Africa Technical Support:
Phone: 421 33 790 2910

Phone: 421 33 790 2910

Japan Customer Focus Center

Phone: 81–3–5817–1050

ON Semiconductor Website: www.onsemi.com

Order Literature: http://www.onsemi.com/orderlit

For additional information, please contact your local Sales Representative