

Chipsmall Limited consists of a professional team with an average of over 10 year of expertise in the distribution of electronic components. Based in Hongkong, we have already established firm and mutual-benefit business relationships with customers from, Europe, America and south Asia, supplying obsolete and hard-to-find components to meet their specific needs.

With the principle of "Quality Parts, Customers Priority, Honest Operation, and Considerate Service", our business mainly focus on the distribution of electronic components. Line cards we deal with include Microchip, ALPS, ROHM, Xilinx, Pulse, ON, Everlight and Freescale. Main products comprise IC, Modules, Potentiometer, IC Socket, Relay, Connector. Our parts cover such applications as commercial, industrial, and automotives areas.

We are looking forward to setting up business relationship with you and hope to provide you with the best service and solution. Let us make a better world for our industry!



Contact us

Tel: +86-755-8981 8866 Fax: +86-755-8427 6832

Email & Skype: info@chipsmall.com Web: www.chipsmall.com

Address: A1208, Overseas Decoration Building, #122 Zhenhua RD., Futian, Shenzhen, China







Snap-in panel mount LED indicators



MDOSITIZ

DISTINCTIVE FEATURES

6 mm, 8 mm, 10 mm and 12 mm Ø cut-out sizes Front panel snap-in mounting requires no additional hardware Standard intensity diffused LED or high brightness LED for daylight viewing



GENERAL SPECIFICATIONS

- Operating Temperature Range: -30 °C to +65 °C (-22 °F to +149 °F)
- Max Reverse Voltage: 5 V
- Life Expectancy: 100,000 hours
- Max Panel Thickness: 0.8 to 1.6 mm



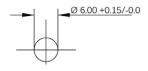
MATERIALS

• Moulded polycarbonate

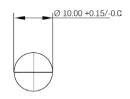


MOUNTING

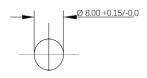
QS6 SERIES PANEL CUT-OUT



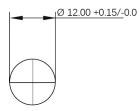
QS10 SERIES PANEL CUT-OUT

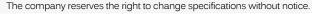


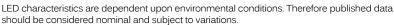
QS8 SERIES PANEL CUT-OUT



QS12 SERIES PANEL CUT-OUT











Snap-in panel mount LED indicators



ELECTRICAL SPECIFICATIONS

STANDARD LED INTENSITY

LED COMPONENT SPECIFICATIONS				
	6 mm Intensity	8, 10 & 12 mm Intensity	Forward Voltage	
HE Red	40 mcd	100 mcd	2.0 V	
Green	40 mcd	60 mcd	2.2 V	
Yellow	30 mcd	50 mcd	2.1 V	
Blue	1,200 mcd	1,600 mcd	3.8 V	
White (clear)	1,200 mcd	1,600 mcd	3.8 V	
Bi-color (Typical) (Red/Green)	60 mcd	45 mcd	2.0 V	
Tri-color (Typical) (Red/Green/Yellow)	-	60/15/13mcd	2.5 V	

Bi-color - The color is changed by reversing the polarity of the supply voltage.

Tri-color - The indicator has red and green LEDs, when both connected yellow is produced.

HIGH BRIGHTNESS LED INTENSITY

LED COMPONENT SPECIFICATIONS				
	6 mm Intensity	8, 10 & 12 mm Intensity	Forward Voltage	
HE Red	3,700 mcd	6,000 mcd	2.2 V	
Green	2,000 mcd	1,900 mcd	3.2 V	
Yellow	1,200 mcd	2,100 mcd	2.0 V	
Orange	4,500 mcd	4,500 mcd	2.2 V	

- The operating voltage must not be exceeded by more that 10% as this will result in reduced life expectancy
- Luminous intensity is measured at 20 mA on a discrete led unless otherwise stated.
- Luminous intensities and color shades of white LEDs may vary within a batch.
- Luminous intensity will be reduced with lower operating current.

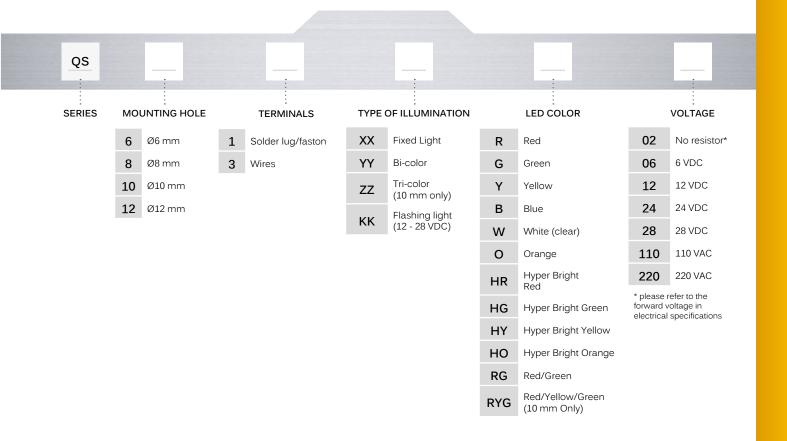
Voltage	Operating Voltage	Operating Current
	(Min to Max)	(Typical All Types)
02 (No Resistor)	2.1 to 3.3 VDC	20 mA max*
6 VDC	5.4 to 6.6 VDC	20 mA
12 VDC	10.8 to 13.2 VDC	20 mA
24 VDC	21.6 to 26.4 VDC	20 mA
28 VDC	25.2 to 30.8 VDC	20 mA
110 VAC (not available on QS6)	99 to 110 VAC	6 mA
220 VAC (not available on QS6)	207 to 253 VAC	3 mA

^{*} Customer to supply resistor for desired operating current.

Snap-in panel mount LED indicators



BUILD YOUR PART NUMBER





ABOUT THIS SERIES

- Notice: please note that not all combinations of above numbers are available.
 - Gold solder lug/Faston terminal denotes Anode (+), silver terminal denotes Cathode (-)
 - Standard wire length is 200mm, QS6 & QS8 24 AWG UL1061, QS10 & QS12 22 AWG UL1061, red wire denotes Anode (+), black wire denotes Cathode (-) for other wire lengths consult APEM
 - For LEDs with alternate voltages and multi-voltage options consult APEM.
 - Bi-color LEDs, by connecting the gold Faston (+) one color is produced, by reversing the supply voltage another color is produced. Bi-color are available up to 28 VDC.
 - Take care when soldering (recommended solder temperature 270 °C 2 sec).
 - The Tri-color LED has red and green LEDs when both are connected yellow is produced
 - We recommend using high brightness LEDs for use at 220 VAC
 - 6 mm not available in 110 VAC or 220 VAC

Snap-in panel mount LED indicators

Ø 6 MM - SOLDER LUG TERMINALS



Ø 6 MM - WIRES TERMINALS

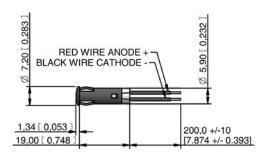


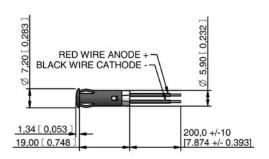
Ø 8 MM - SOLDER LUG / FASTON TERMINALS

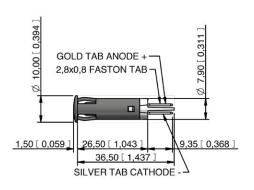


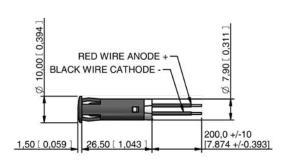
Ø 8 MM - WIRES TERMINALS











APEM

QS series

Snap-in panel mount LED indicators

Ø 10 MM - SOLDER LUG / FASTON TERMINALS



Ø 10 MM - WIRES TERMINALS



Ø 12 MM - SOLDER LUG / FASTON TERMINALS



Ø 12 MM - WIRES TERMINALS



