

Chipsmall Limited consists of a professional team with an average of over 10 year of expertise in the distribution of electronic components. Based in Hongkong, we have already established firm and mutual-benefit business relationships with customers from, Europe, America and south Asia, supplying obsolete and hard-to-find components to meet their specific needs.

With the principle of "Quality Parts, Customers Priority, Honest Operation, and Considerate Service", our business mainly focus on the distribution of electronic components. Line cards we deal with include Microchip, ALPS, ROHM, Xilinx, Pulse, ON, Everlight and Freescale. Main products comprise IC, Modules, Potentiometer, IC Socket, Relay, Connector. Our parts cover such applications as commercial, industrial, and automotives areas.

We are looking forward to setting up business relationship with you and hope to provide you with the best service and solution. Let us make a better world for our industry!



Contact us

Tel: +86-755-8981 8866 Fax: +86-755-8427 6832

Email & Skype: info@chipsmall.com Web: www.chipsmall.com

Address: A1208, Overseas Decoration Building, #122 Zhenhua RD., Futian, Shenzhen, China

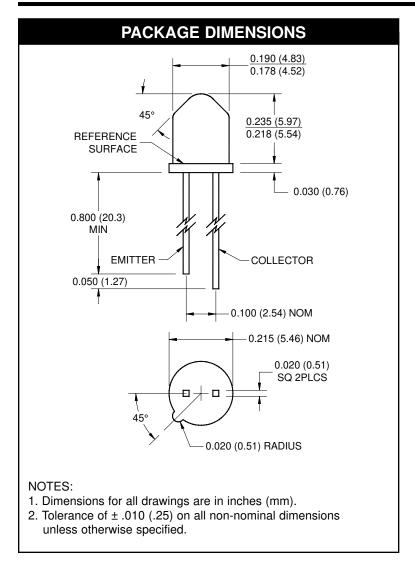


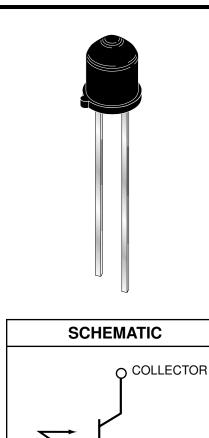






QSD722 QSD723 QSD724





→ EMITTER

DESCRIPTION

The QSD722/723/724 is a silicon phototransistor encapsulated in an infrared transparent, black TO-18 package.

FEATURES

· NPN Silicon Phototransistor

Package Type: Plastic TO-18

• Matched Emitter: QED523

• Narrow Reception Angle, 40°

· Daylight Filter

· Package material and color: black epoxy

· High Sensitivity



QSD722 QSD723 QSD724

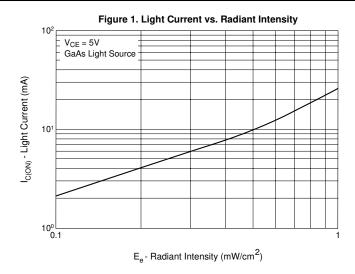
ABSOLUTE MAXIMUM RATINGS (T _A = 25°C unless otherwise specified)							
Parameter	Symbol	Rating	Unit				
Operating Temperature	T _{OPR}	-40 to +100	°C				
Storage Temperature	T _{STG}	-40 to +100	°C				
Soldering Temperature (Iron)(2,3,4)	T _{SOL-I}	240 for 5 sec	°C				
Soldering Temperature (Flow)(2,3)	T _{SOL-F}	260 for 10 sec	°C				
Collector-Emitter Voltage	V _{CE}	30	V				
Emitter-Collector Voltage	V _{EC}	5	V				
Power Dissipation ⁽¹⁾	P _D	100	mW				

- 1. Derate power dissipation linearly 1.33 mW/°C above 25°C.
- 2. RMA flux is recommended.
- 3. Methanol or isopropyl alcohols are recommended as cleaning agents.
- 4. Soldering iron 1/16" (1.6mm) minimum from housing.
- 5. λ = 880 nm, AlGaAs.

ELECTRICAL / OPTICAL CHARACTERISTICS (TA =25°C)								
PARAMETER	TEST CONDITIONS	SYMBOL	MIN	TYP	MAX	UNITS		
Peak Sensitivity Wavelength		λ_{PS}	_	880	_	nm		
Reception Angle		θ	_	±20	_	Deg.		
Collector-Emitter Dark Current	V _{CE} = 10 V, Ee = 0	I _{CEO}	_	_	100	nA		
Collector-Emitter Breakdown	I _C = 1 mA	BV _{CEO}	30	_	_	V		
Emitter-Collector Breakdown	I _E = 100 μA	BV _{ECO}	5	_	_	V		
On-State Collector Current ⁽⁵⁾								
QSD722			0.6	_	3.8			
QSD723	$Ee = 0.5 \text{ mW/cm}^2$, $V_{CE} = 5 \text{ V}$	Ic(on)	2.5	_	10.0	mA		
QSD724			3.5	_	_			
Saturation Voltage ⁽⁵⁾	$Ee = 0.5 \text{ mW/cm}^2$, $I_C = 0.6 \text{ mA}$	V _{CE(sat)}	_	0.4	_	V		
Rise Time	V 5 V D 100 O L 00 mA	t _r	_	8	_			
Fall Time	$V_{CC} = 5 \text{ V}, R_L = 100 \Omega, I_C = 0.2 \text{ mA}$	t _f	_	8	_	μs		



QSD722 QSD723 QSD724



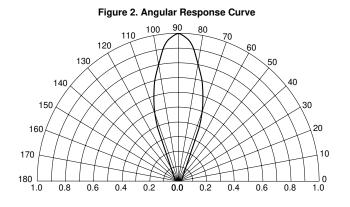
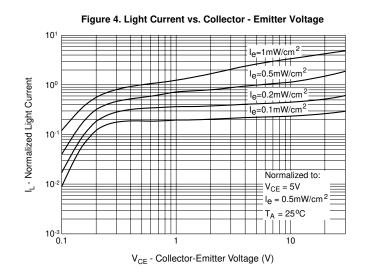
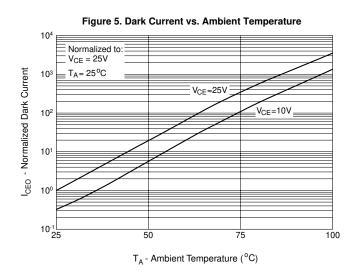


Figure 3. Dark Current vs. Collector - Emitter Voltage

101
100
1002
1001
1002
1002
1002
1003
V_{CE} - Collector-Emitter Voltage (V)







QSD722 QSD723 QSD724

DISCLAIMER

FAIRCHILD SEMICONDUCTOR RESERVES THE RIGHT TO MAKE CHANGES WITHOUT FURTHER NOTICE TO ANY PRODUCTS HEREIN TO IMPROVE RELIABILITY, FUNCTION OR DESIGN. FAIRCHILD DOES NOT ASSUME ANY LIABILITY ARISING OUT OF THE APPLICATION OR USE OF ANY PRODUCT OR CIRCUIT DESCRIBED HEREIN; NEITHER DOES IT CONVEY ANY LICENSE UNDER ITS PATENT RIGHTS, NOR THE RIGHTS OF OTHERS.

LIFE SUPPORT POLICY

FAIRCHILD'S PRODUCTS ARE NOT AUTHORIZED FOR USE AS CRITICAL COMPONENTS IN LIFE SUPPORT DEVICES OR SYSTEMS WITHOUT THE EXPRESS WRITTEN APPROVAL OF THE PRESIDENT OF FAIRCHILD SEMICONDUCTOR CORPORATION. As used herein:

- Life support devices or systems are devices or systems which, (a) are intended for surgical implant into the body,or (b) support or sustain life, and (c) whose failure to perform when properly used in accordance with instructions for use provided in labeling, can be reasonably expected to result in a significant injury of the user.
- A critical component in any component of a life support device or system whose failure to perform can be reasonably expected to cause the failure of the life support device or system, or to affect its safety or effectiveness.