# imall

Chipsmall Limited consists of a professional team with an average of over 10 year of expertise in the distribution of electronic components. Based in Hongkong, we have already established firm and mutual-benefit business relationships with customers from, Europe, America and south Asia, supplying obsolete and hard-to-find components to meet their specific needs.

With the principle of "Quality Parts, Customers Priority, Honest Operation, and Considerate Service", our business mainly focus on the distribution of electronic components. Line cards we deal with include Microchip, ALPS, ROHM, Xilinx, Pulse, ON, Everlight and Freescale. Main products comprise IC, Modules, Potentiometer, IC Socket, Relay, Connector. Our parts cover such applications as commercial, industrial, and automotives areas.

We are looking forward to setting up business relationship with you and hope to provide you with the best service and solution. Let us make a better world for our industry!



# Contact us

Tel: +86-755-8981 8866 Fax: +86-755-8427 6832 Email & Skype: info@chipsmall.com Web: www.chipsmall.com Address: A1208, Overseas Decoration Building, #122 Zhenhua RD., Futian, Shenzhen, China



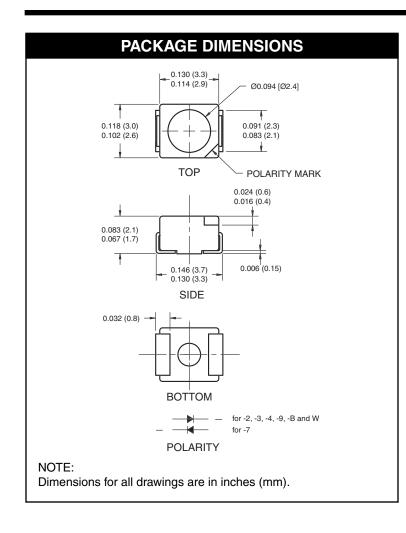


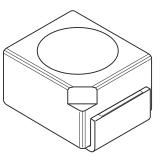
### QTLP670C-2 HER QTLP670C-7 AlGaAs Red

QTLP670C-3 Yellow

QTLP670C-B Blue

QTLP670C-4 Green QTLP670C-W White





#### **APPLICATIONS**

- Automotive interior lighting
- Status indication for consumer electronics and office equipment

#### DESCRIPTION

These surface mount LEDs are designed with flat top and sides for the ease of pick-and-place by automatic placement equipment. They are compatible with convective IR and vapor phase reflow soldering. The package size and configuration conform to EIA-535 BAAC standard specification for case size 3528 tantalum capacitor. These LEDs are ideal for backlighting and optical coupling into light pipes.

#### FEATURES

- GaN/SIC technology for -B and -W
- Wide viewing angle of 120°
- Water clear optics
- Moisture-proof packaging
- Available in 0.315" (8mm) width tape on 7" (178mm) diameter reel; 2,000 units per reel



### QTLP670C-2 HER QTLP670C-7 AlGaAs Red

#### QTLP670C-3 Yellow

QTLP670C-B Blue

QTLP670C-4 Green QTLP670C-W White

ABSOLUTE MAXIMUM RATINGS (T <sub>A</sub> =25°C Unless otherwise specified)										
Parameter	Symbol	QTLP670C								
		-2	-3	-4	-7	-В	-W	- Units		
Continuous Forward Current	I <sub>F</sub>	30	30	30	30	30	30	mA		
Peak Forward Current (f = 1.0 KHz, Duty Factor = 1/10)	I <sub>FM</sub>	160	160	160	180	100	100	mA		
Reverse Voltage ( $I_R = 10 \ \mu A$ )	V <sub>R</sub>	5	5	5	5	5	5	V		
Power Dissipation	PD	84	84	84	72	135	135	mW		
Operating Temperature	T <sub>OPR</sub>	-40 to +85						°C		
Storage Temperature	T <sub>STG</sub>	-40 to +90						°C		
Lead Soldering Time	T <sub>SOL</sub>	260 for 5 sec						°C		

Part Number	Ormehal		O a maliti a m					
	Symbol	-2	-3	-4	-7	-В	-W	Conditior
Luminous Intensity (mcd)								
Minimum		5	5	15	25	20	20	I <sub>F</sub> = 20mA
Typical	– I <sub>V</sub>	10	10	25	40	30	30	
Forward Voltage (V)								
Maximum	V	2.8	2.8	2.8	2.4	4.5	4.5	I <sub>F</sub> = 20mA
Typical	– V <sub>F</sub>	2.0	2.0	2.1	1.9	3.8	3.8	
Wavelength (nm)								
Peak	λ <sub>P</sub>	635	585	565	660	430	—	I <sub>F</sub> = 20mA
Dominant	λ <sub>D</sub>	630	590	570	645	465	—	
Chromatic Coordinate	x,y	_	_	_	_	_	x = 0.26 y = 0.28	I <sub>F</sub> = 20mA
Spectral Line Half Width (nm)	Δλ	45	35	30	20	65	—	I <sub>F</sub> = 20mA
Viewing Angle (°)	2Θ <sub>1/2</sub>	120	120	120	120	120	120	I <sub>F</sub> = 20mA



QTLP670C-2 HER

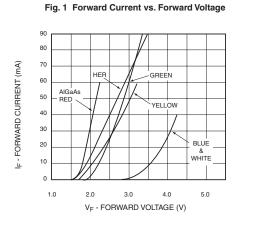
QTLP670C-3 Yellow

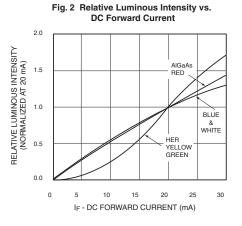
QTLP670C-4 Green QTLP670C-W White

#### QTLP670C-7 AlGaAs Red

### QTLP670C-B Blue

#### TYPICAL PERFORMANCE CURVES





#### Fig. 3 Relative Intensity vs. Peak Wavelength

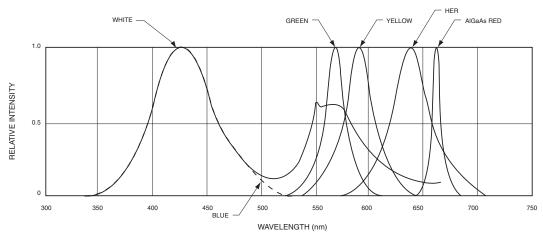
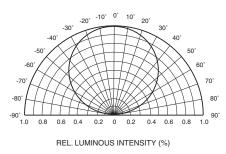
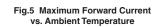
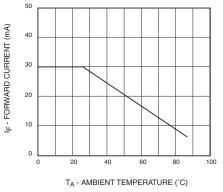


Fig.4 Radiation Diagram









#### QTLP670C-2 HER

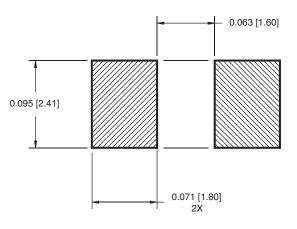
QTLP670C-7 AlGaAs Red

QTLP670C-3 Yellow

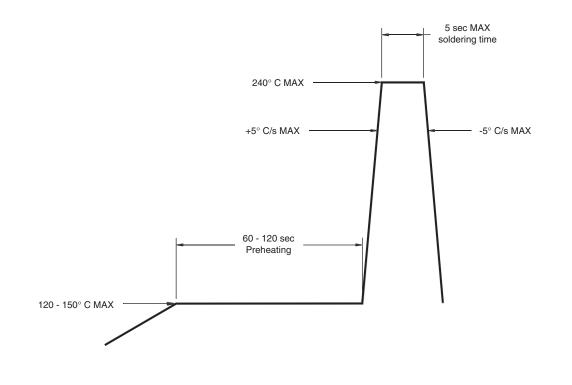
QTLP670C-B Blue

QTLP670C-4 Green QTLP670C-W White

#### RECOMMENDED PRINTED CIRCUIT BOARD PATTERN



#### RECOMMENDED IR REFLOW SOLDERING PROFILE





### QTLP670C-2 HER

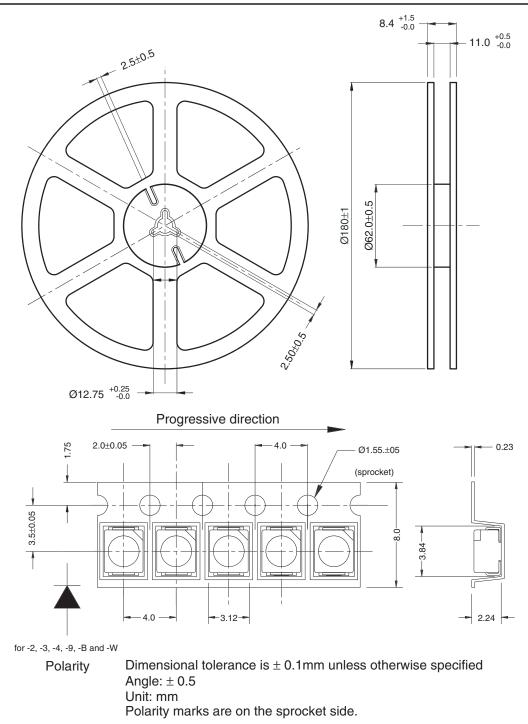
QTLP670C-7 AlGaAs Red

### QTLP670C-3 Yellow

QTLP670C-B Blue

QTLP670C-4 Green QTLP670C-W White

#### TAPE AND REEL DIMENSIONS





### QTLP670C-2 HER

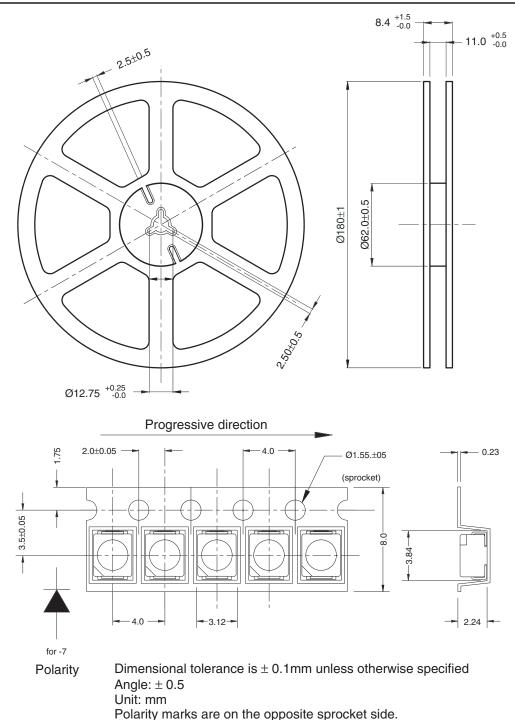
QTLP670C-7 AlGaAs Red

#### QTLP670C-3 Yellow

QTLP670C-B Blue

QTLP670C-4 Green QTLP670C-W White

#### TAPE AND REEL DIMENSIONS





#### QTLP670C-2 HER

### QTLP670C-3 Yellow

QTLP670C-B Blue

QTLP670C-4 Green QTLP670C-W White

# QTLP670C-7 AlGaAs Red

#### DISCLAIMER

FAIRCHILD SEMICONDUCTOR RESERVES THE RIGHT TO MAKE CHANGES WITHOUT FURTHER NOTICE TO ANY PRODUCTS HEREIN TO IMPROVE RELIABILITY, FUNCTION OR DESIGN. FAIRCHILD DOES NOT ASSUME ANY LIABILITY ARISING OUT OF THE APPLICATION OR USE OF ANY PRODUCT OR CIRCUIT DESCRIBED HEREIN; NEITHER DOES IT CONVEY ANY LICENSE UNDER ITS PATENT RIGHTS, NOR THE RIGHTS OF OTHERS.

#### LIFE SUPPORT POLICY

FAIRCHILD'S PRODUCTS ARE NOT AUTHORIZED FOR USE AS CRITICAL COMPONENTS IN LIFE SUPPORT DEVICES OR SYSTEMS WITHOUT THE EXPRESS WRITTEN APPROVAL OF THE PRESIDENT OF FAIRCHILD SEMICONDUCTOR CORPORATION. As used herein:

- Life support devices or systems are devices or systems which, (a) are intended for surgical implant into the body, or (b) support or sustain life, and (c) whose failure to perform when properly used in accordance with instructions for use provided in the labeling, can be reasonably expected to result in a significant injury of the user.
- 2. A critical component in any component of a life support device or system whose failure to perform can be reasonably expected to cause the failure of the life support device or system, or to affect its safety or effectiveness.