imall

Chipsmall Limited consists of a professional team with an average of over 10 year of expertise in the distribution of electronic components. Based in Hongkong, we have already established firm and mutual-benefit business relationships with customers from, Europe, America and south Asia, supplying obsolete and hard-to-find components to meet their specific needs.

With the principle of "Quality Parts, Customers Priority, Honest Operation, and Considerate Service", our business mainly focus on the distribution of electronic components. Line cards we deal with include Microchip, ALPS, ROHM, Xilinx, Pulse, ON, Everlight and Freescale. Main products comprise IC, Modules, Potentiometer, IC Socket, Relay, Connector. Our parts cover such applications as commercial, industrial, and automotives areas.

We are looking forward to setting up business relationship with you and hope to provide you with the best service and solution. Let us make a better world for our industry!



Contact us

Tel: +86-755-8981 8866 Fax: +86-755-8427 6832 Email & Skype: info@chipsmall.com Web: www.chipsmall.com Address: A1208, Overseas Decoration Building, #122 Zhenhua RD., Futian, Shenzhen, China







QZX363C5V6 - QZX363C20

QUAD SURFACE MOUNT ZENER DIODE ARRAY

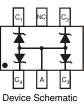
Features

- Nominal Zener Voltages: 5.6V, 6.8V, 12V, 15V, 20V
- Ultra-Small Surface Mount Package •
- Ideal For Transient Suppression
- Lead Free/RoHS Compliant (Note 4)
- "Green" Device (Note 5 and 6)

Mechanical Data

- Case: SOT-363
- Case Material: Molded Plastic. UL Flammability Classification Rating 94V-0
- Moisture Sensitivity: Level 1 per J-STD-020D
- Terminals: Solderable per MIL-STD-202, Method 208
- Lead Free Plating (Matte Tin Finish annealed over Alloy 42 leadframe).
- Orientation: See Diagram
- Marking Information: See Page 3
- Ordering Information: See Page 3
- Weight: 0.006 grams (approximate)





Maximum Ratings @T_A = 25°C unless otherwise specified

Single phase, half wave, 60Hz, resistive or inductive load.

For capacitance load, derate current by 20%.								
Cha	aracteristic	Symbol	Value	Unit				
Forward Voltage	(Note 1) @ I _F = 10mA	V _F	0.9	V				

Thermal Characteristics

Characteristic		Symbol	Value	Unit		
Power Dissipation		PD	200	mW		
Thermal Resistance, Junction to Ambient Air	(Note 3)	R _{θJA}	625	°C/W		
Operating and Storage Temperature Range	(Note 3)	T _J , T _{STG}	-65 to +150	°C		

Electrical Characteristics @T_A = 25°C unless otherwise specified

Type Number	Marking Code	Zener Voltage Range (Note 1)			larking Range (Note 1) (Note 2)				Maximum Current		Temperature Coefficient of Zener Voltage @ I _{ZT} = 5mA	
		Vz	@ Izt = 5.0r	nA	Z _{ZT} @ I _{ZT}		🤉 Izт 🛛 Zzк@Izк		I _R @ V _R		T _C (mV/°C)	
		Nom (V)	Min (V)	Max (V)	Ω	mA	Ω	mA	μΑ	V	Min	Max
QZX363C5V6	K5F	5.6	5.32	5.88	40	5.0	400	1.0	1.0	2.0	-2.0	2.5
QZX363C6V8	K6F	6.8	6.47	7.14	15	5.0	80	1.0	2.0	4.0	1.2	4.5
QZX363C12	KFF	12	11.4	12.7	25	5.0	150	1.0	0.1	8.0	6.0	10.0
QZX363C15	KJF	15	13.8	15.6	30	5.0	200	1.0	0.1	10.5	9.2	13.0
QZX363C20	KMF	20	19.0	21.0	55	5.0	225	1.0	0.1	14	14.4	18.0

Notes: Short duration pulse test used to minimize self-heating effect. 1.

f = 1KHz. 2.

Device mounted on FR-4 PC board with recommended pad layout, which can be found on our website at 3.

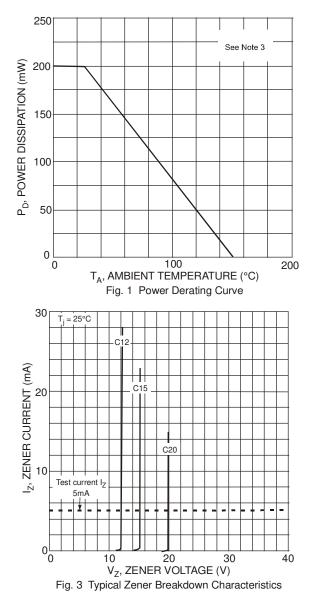
http://www.diodes.com/datasheets/ap02001.pdf.

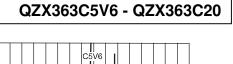
No purposefully added lead. 4.

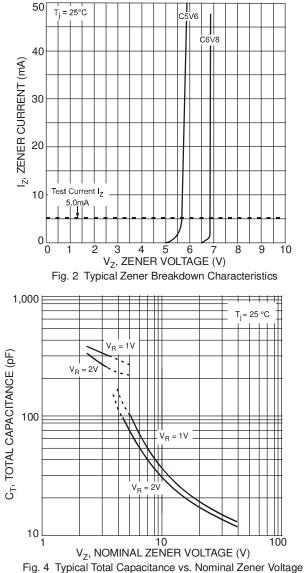
5.

Diodes Inc.'s "Green" policy can be found on our website at http://www.diodes.com/products/lead_free/index.php. Product manufactured with Date Code UO (week 40, 2007) and newer are built with Green Molding Compound. Product manufactured prior to Date 6. Code UO are built with Non-Green Molding Compound and may contain Halogens or Sb2O3 Fire Retardants.









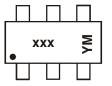


Ordering Information (Note 7)

Device	Packaging	Shipping
QZX363C5V6-7-F	SOT-363	3000/Tape & Reel
QZX363C6V8-7-F	SOT-363	3000/Tape & Reel
QZX363C12-7-F	SOT-363	3000/Tape & Reel
QZX363C15-7-F	SOT-363	3000/Tape & Reel
QZX363C20-7-F	SOT-363	3000/Tape & Reel

Notes: 7. For packaging details, go to our website at http://www.diodes.com/datasheets/ap02007.pdf.

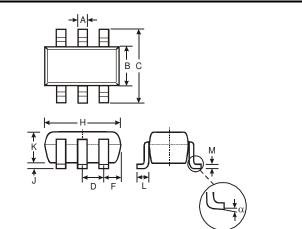
Marking Information



xxx= Product Type Marking Code (See Electrical Characteristics Table) YM = Date Code Marking Y = Year (ex: N = 2002) M = Month (ex: 9 = September)

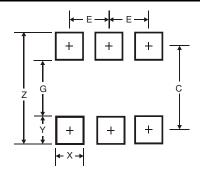
Date Code Key			-				•					-		
Year	2000	2001	2002	2003	2004	2005	200	6 2	007	2008	2009	2010	2111	2012
Code	L	М	Ν	Р	R	S	Т		U	V	W	Х	Y	Z
Month	Jan	Feb	Mar	Apr	Ма	v J	un	Jul		Aug	Sep	Oct	Nov	Dec
Code	1	2	3	4	5		6	7		8	9	0	N	D

Package Outline Dimensions



SOT-363						
Dim	Min	Max				
Α	0.10	0.30				
в	1.15	1.35				
С	2.00	2.20				
D	0.65 No	ominal				
F	0.40	0.45				
Н	1.80	2.20				
J	0	0.10				
К	0.90	1.00				
L	0.25	0.40				
М	0.10	0.22				
α	0°	8°				
All Di	mensions	in mm				

Suggested Pad Layout



Dimensions	Value (in mm)
Z	2.5
G	1.3
Х	0.42
Y	0.6
С	1.9
E	0.65



IMPORTANT NOTICE

Diodes Incorporated and its subsidiaries reserve the right to make modifications, enhancements, improvements, corrections or other changes without further notice to any product herein. Diodes Incorporated does not assume any liability arising out of the application or use of any product described herein; neither does it convey any license under its patent rights, nor the rights of others. The user of products in such applications shall assume all risks of such use and will agree to hold Diodes Incorporated and all the companies whose products are represented on our website, harmless against all damages.

LIFE SUPPORT

Diodes Incorporated products are not authorized for use as critical components in life support devices or systems without the expressed written approval of the President of Diodes Incorporated.