

Chipsmall Limited consists of a professional team with an average of over 10 year of expertise in the distribution of electronic components. Based in Hongkong, we have already established firm and mutual-benefit business relationships with customers from, Europe, America and south Asia, supplying obsolete and hard-to-find components to meet their specific needs.

With the principle of "Quality Parts, Customers Priority, Honest Operation, and Considerate Service", our business mainly focus on the distribution of electronic components. Line cards we deal with include Microchip, ALPS, ROHM, Xilinx, Pulse, ON, Everlight and Freescale. Main products comprise IC, Modules, Potentiometer, IC Socket, Relay, Connector. Our parts cover such applications as commercial, industrial, and automotives areas.

We are looking forward to setting up business relationship with you and hope to provide you with the best service and solution. Let us make a better world for our industry!



Contact us

Tel: +86-755-8981 8866 Fax: +86-755-8427 6832

Email & Skype: info@chipsmall.com Web: www.chipsmall.com


Address: A1208, Overseas Decoration Building, #122 Zhenhua RD., Futian, Shenzhen, China











TIP SENSITIVE BEARING RTD PROBE

Temperature Sensor

Specifications

- · Variety of Configurations
- Cut-To-Length
- Fast Response
- Tip Sensitive
- Single and Dual Elements
- Custom Designs Available

The Tip Sensitive Bearing RTD Probe is a tubular sensor in which the sensing element is encased in a copper alloy tip. This allows for increased accuracy and sensitivity to temperature changes at the point of contact in bearings. Inserted at an opening on the bearing housing, they are used in electric motors and generators for continuous sensing of the bearing temperature.

Bearing sensors can be used with a fluid sealed adjustable spring loaded holder for proper loading in any depth hole to maintain contact with the bearing surface.

Features

- Variety Sheath Styles:
 - » Stainless Steel, Isolated Stainless Steel, Insulated Epoxy Glass
 - » Copper Tip
- Elements, Single and Dual:
 - » Platinum, Copper, Nickel
- Sheath Diameters:
 - » 0.188", 0.250", 0.215"
- Leadwire/Cable Options

Applications

- Industrial
- Electric Motors
- Generators

Performance Specifications

Insulation Resistance:

Single or Dual Elements:

1,000 megohms @ 500 VDC, leads to case **Dual Elements:**

100 megohms @ 50 VDC between elements

Time Constant (typical in 3 ft/sec moving water): Stainless Steel Sheath and Isolated Stainless Steel Sheath: Single Element: 2.0 seconds

Dual Element: 3.0 seconds Insulated Epoxy Glass Sheath: 2.5 seconds

Pressure Rating:

Standard Stainless Steel Sheath: 100 psi (6.9 bar) Isolated Stainless Steel Sheath: 100 psi (69. bar) Insulated Epoxy Glass Sheath: 30 psi (2.1 bar)

Fluid Sealed Holder: 50 psi

Repeatability:

Less than ± .06% change in ice point resistance after 10 consecutive cycles between ice point and 250°C

Long Term Stability:

Less than ± .2% ice point resistance shift after 1,000 hours at 250°C


Self-Heating:

10 mW/C in water moving 3 feet/sec


RTD Temperature Accuracy Specifications:

Element Material	TCR	±.12%	Standard Tolerances a ±.2%	t 0°C ±.5%
Platinum	0.00385	0.30°C, .12Ω	N/A	1.20°C, .46Ω
Platinum	0.00392	N/A	N/A	1.20°C, 0.46Ω
Copper	0.00427	N/A	0.71°C, 0.028Ω	1.49°C, .058Ω
Nickel	0.00672	N/A	N/A	0.85°C, .68Ω

Dimensions



'D' = Sheath Diameter 'L' = Sheath Length 'Y' = Leadwire/Cable Length





Ordering Information

Tip Sensit	tive Bearing RTD Probe		
Model	Sheath Style	Temperature Range	Minimum / Maximum Lengths
310A 310B 310C	Insulated Epoxy Glass Standard Stainless Steel Isolated Stainless Steel	-50 to 155°C (-58 to 311°F) -50 to 250°C (-58 to 482°F) -50 to 250°C (-58 to 482°F)	3.0" Minimum / 48.0" Maximum 3.0" Minimum / 96.0" Maximum 5.0" Minimum / 96.0" Maximum
Model	Element	Accuracy	Temperature Coefficient
P2B P2C G2C C1D N3C	Platinum Platinum Platinum Copper Nickel	100 Ohm ±.12% at 0°C 100 Ohm ±.5% at 0°C 100 Ohm ±.5% at 0°C 10 Ohm ±.2% at 25°C 120 Ohm ±.5% at 0°C	.00385 .00385 .00392 .00427 .00672
Model	Leadwires, Element Configuration	on	Typical Color Code
3S 3D 4S	Three Wire, Single Three Wire, Dual Four Wire, Single		Red/White/White Red/White/White // Blue/Yellow/Yellow Red/Red/White/White
Model	'L' Sheath Length		
	Define 'L' Length in Inches (See a Example: 10.0 = 10.0"; 6.3 = 6.3"	bove for Minimum / Maximum Lengths)	
Model	'D' Sheath Diameter		
B C D	.188" Diameter .250" Diameter (Standard SS and .215" Diameter	Isolated SS Only)	
Model	'Y' Leadwire/Cable Options		
N W	No Options, Stranded TFE Leadwine Options	res (36.0" Standard)	

Stocked Part Numbers*						
Part Number	Model Number	Part Number	Model Number			
R-8580-360	310B P2B 3S 24.0 B W=96.0" Leads	R-10192-16	310C N3C 3S 36.0 B N			
R-8580-361	310B P2B 3S 24.0 D W=96.0" Leads	R-10192-106	310C C1D 3S 36.0 B N			
R-8580-362	310B P2B 3S 24.0 C W=96.0" Leads	R-10192-89	310C G2C 3S 36.0 D W=4.0" Leads			
R-8580-363	310B P2B 3S 36.0 B W=96.0" Leads	R-10192-213	310C P2B 3S 36.0 B W=96.0" Leads			
R-8580-364	310B P2B 3S 36.0 D W=96.0" Leads	R-10192-214	310C P2B 3S 36.0 D W=96.0" Leads			
R-8580-365	310B P2B 3S 36.0 C W=96.0" Leads	R-10192-215	310C P2B 3S 36.0 C W=96.0" Leads			
R-8573-18	310B N3C 3S 36.0 D N	R-11705-8	310C P2B 3D 36.0 D N			
R-10137-6	310B P2C 3D 36.0 C N	R-8608-106	310A P2B 3S 36.0 B W=96.0" Leads			
R-10137-66	310B P2B 3D 36.0 B W=6.0" Leads	R-8608-107	310A P2B 3S 36.0 D W=96.0" Leads			

^{*} Please consult factory for availability.

NORTH AMERICA

Measurement Specialties, Inc., a TE Connectivity Company 1711 139th Lane NW Andover, MN 55304 Tel +1 763 689 4870 Fax +1 763 689 5033 temp.eng.us@meas-spec.com

EUROPE

Measurement Specialties (Europe), Ltd., a TE Connectivity Company 4 Rue Gaye Marie 31027 Toulouse, France Tel +33 (0) 582 082 200 Fax +33 (0) 582 082 151

ASIA

Measurement Specialties (China), Ltd., a TE Connectivity Company No. 26 Langshan Road Shenzhen High-Tech Park (North) Nanshan District, Shenzhen 518057 China Tel +86 755 3330 5088 Fax +86 755 3330 5099

TE.com/sensorsolutions

Measurement Specialties, Inc., a TE Connectivity company.

Measurement Specialties, TE Connectivity, TE connectivity (logo) and EVERY CONNECTION COUNTS are trademarks. All other logos, products and/or company names referred to herein might be trademarks of their respective owners.

The information given herein, including drawings, illustrations and schematics which are intended for illustration purposes only, is believed to be reliable. However, TE Connectivity makes no warranties as to its accuracy or completeness and disclaims any liability in connection with its use. TE Connectivity's obligations shall only be as set forth in TE Connectivity's Standard Terms and Conditions of Sale for this product and in no case will TE Connectivity be liable for any incidental, indirect or consequential damages arising out of the sale, resale, use or misuse of the product. Users of TE Connectivity products should make their own evaluation to determine the suitability of each such product for the specific application.

© 2015 TE Connectivity Ltd. family of companies All Rights Reserved.