

Chipsmall Limited consists of a professional team with an average of over 10 year of expertise in the distribution of electronic components. Based in Hongkong, we have already established firm and mutual-benefit business relationships with customers from, Europe, America and south Asia, supplying obsolete and hard-to-find components to meet their specific needs.

With the principle of "Quality Parts, Customers Priority, Honest Operation, and Considerate Service", our business mainly focus on the distribution of electronic components. Line cards we deal with include Microchip, ALPS, ROHM, Xilinx, Pulse, ON, Everlight and Freescale. Main products comprise IC, Modules, Potentiometer, IC Socket, Relay, Connector. Our parts cover such applications as commercial, industrial, and automotives areas.

We are looking forward to setting up business relationship with you and hope to provide you with the best service and solution. Let us make a better world for our industry!



Contact us

Tel: +86-755-8981 8866 Fax: +86-755-8427 6832

Email & Skype: info@chipsmall.com Web: www.chipsmall.com

Address: A1208, Overseas Decoration Building, #122 Zhenhua RD., Futian, Shenzhen, China







Features

Unregulated Converters

- +20/-5V & +15/-3V asymmetric outputs for SiC driver applications
- Qualified with 65kV/µs @ Vcommon mode =1KV
- +15/-9V asymmetric outputs for IGBT driver applications
- Pot-core transformer with separated windings
- High 6.4kVDC isolation in compact SIP7 size
- Low isolation capacitance (10pF max.)
- Optional continuous short circuit protected
- IEC/EN62368-1 certfified, UL pending

Description

High slew rate SiC transistor drivers require an isolated asymmetric supply of $\pm 20/-5V$ or $\pm 15/-3V$ with high isolation voltage and low isolation capacitance. The RxxPxxyyD series have been specially designed to fulfill this demanding requirement with 6400VDC isolation and ± 10 pF isolation capacitance. The DC/DC converters can be used with equal power (1W + 1W) or equal current (1.6W + 0.4W) driver applications as the dual outputs feature automatic power sharing. The internal transformer uses a pot-core to physically separate the input and output windings, yet the converter still fits into an industry standard SIP7 case. Input voltage options of 5, 12, 15 or 24V are available and the RxxP2xxyyD series is safety certified to the latest UL/IEC62368 standard.

Selection Guid	le				
Part Number	Input Voltage [VDC]	Output Voltage [VDC]	Output Current [mA]	Efficiency typ. typ. [%]	max. Capacitive Load ⁽¹⁾ [μF]
R12P21503D	12	+15/-3	+93/-185	84	150/680
R15P21503D	15	+15/-3	+93/-185	81	150/680
R24P21503D	24	+15/-3	+66/-333	82	150/680
R05P21509D	5	+15/-9	+67/-111	82	±330
R12P21509D	12	+15/-9	+67/-111	84	±330
R24P21509D	24	+15/-9	+67/-111	86	±330
R05P22005D	5	+20/-5	50/-200	82	47/680
NUJF 2200JD	3	+20/-3	+/-80	83	
R12P22005D	12	+20/-5	50/-200	82	47/680
N12F22003D	12		+/-80		
R15P22005D	15	+20/-5	50/-200	83	47/680
	10	+20/-3	+/-80	84	41/000
D04D0000ED	24	+20/-5	50/-200	84	47/680
R24P22005D		+20/-3	+/-80	85	47/000

Notes:

Note1: Max. capacitive load is tested at nominal input voltage and full load

RECOM DC/DC Converter

RxxP2xxyy

2 Watt SIP7 for SiC and IGBT Application's









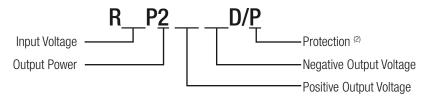






UL60950-1 certified CAN/CSA-C22.2 No. 60950-1-07 certified UL62368-1 certified CAN/CSA-C22.2 No. 62368-1-14 certified IEC/EN62368-1 certified CB Report

Model Numbering



Notes:

Note2: add suffix "/P" for continuous short circuit protection (not available for RxxP21503D) without suffix no short circuit protection





www.recom-power.com/bier

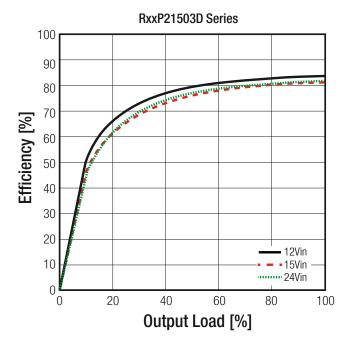


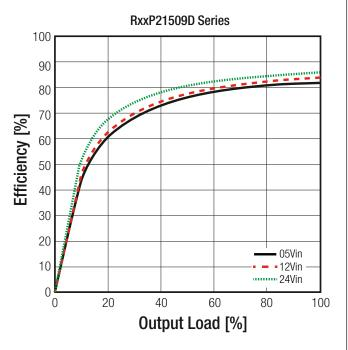
RxxP2xxyy Series

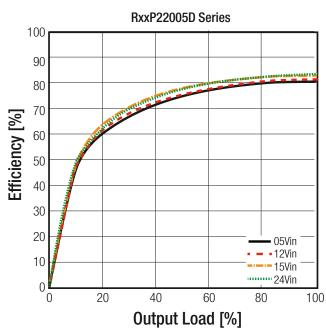
Specifications (measured @ Ta= 25°C, nominal Input and full load after warm-up time unless otherwise noted)

Parameter	Cond	Condition		Тур.	Max.
Internal Input Filter					capacitor type
		5Vin	4.5VDC		5.5VDC
Input Voltage Range	nom. Vin=	12Vin	10.8VDC		13.2VDC
	110111. VIII=	15Vin	13.5VDC		16.5VDC
		24Vin	21.6VDC		26.4VDC
Minimum Load			0%		
Start-up Time				5ms	
Internal Operating Frequency			20kHz	50kHz	
Output Ripple and Noise	20MHz t	pandwidth			200mVp-p

Efficiency vs. Load









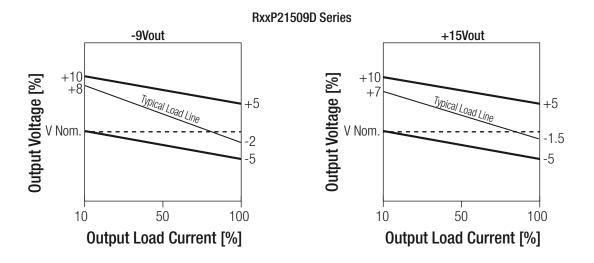
RxxP2xxyy

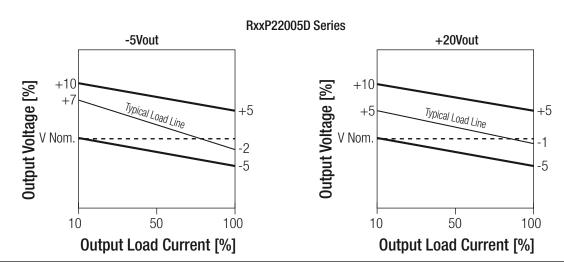
Series

Specifications (measured @ Ta= 25°C, nominal Input and full load after warm-up time unless otherwise noted)

REGULATIONS				
Parameter	Condition	Values		
Output Accuracy		±5.0% max.		
Line Regulation	low line to high line, full load	1.2%/1% Vin typ.		
Load Regulation	10% to 100% load	10.0% max.		

Tolerance Envelope RxxP21503D Series -3Vout +15Vout +10Output Voltage [%] Output Voltage [%] +5 +5 Nom -5 -5 10 50 100 10 50 100 Output Load Current [%] **Output Load Current [%]**







RxxP2xxyy Series

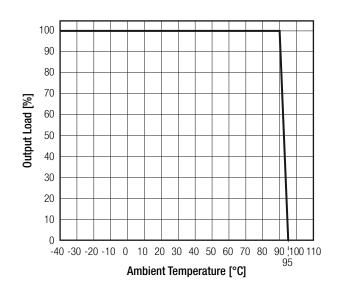
Specifications (measured @ Ta= 25°C, nominal Input and full load after warm-up time unless otherwise noted)

PROTECTIONS			
Parameter	Col	ndition	Value
Short Circuit Protection	RxxP21509D RxxP22005D	only with suffix "/P"	continuous, automatic recovery
		tested for 1 second	6.4kVDC
Isolation Voltage ⁽³⁾	I/P to O/P	tested for 1 minute	5.2kVDC
		tested for 1 minute	3kVAC
Isolation Capacitance			3pF typ. / 10pF max.
Isolation Resistance			15G Ω min.
Insulation Grade			basic
Internal	clearan	ce/creepage	0.4mm
External	clearan	ce/creepage	7.0mm
1	Note3: For repeat Hi-Pot testing,	reduce the time and/or the test volta	ige

ENVIRONMENTAL				
Parameter	Condition		Value	
Operating Temperature Penge	without derating		-40°C to +90°C	
Operating Temperature Range	with derating		-40°C to +95°C	
Maximum Case Temperature			+105°C max.	
Temperature Coefficient			±0.02%/°C	
Thermal Impedance			30°C/W	
Operating Humidity	non-condensing		5-95% RH max.	
Vibration			according to MIL-STD-202G	
Pollution Degree			PD2	
MTDF	according to MIL HDDV 217E C.P.	+25°C	14600 x 10 ³ hours	
MTBF	according to MIL-HDBK-217F, G.B.	+90°C	4000 x 10 ³ hours	

Derating Graph

(@ Chamber and free air convection)





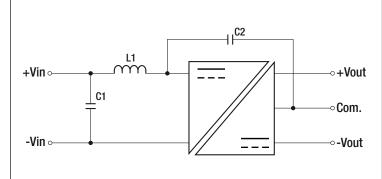
RxxP2xxyy

Series

Specifications (measured @ Ta= 25°C, nominal Input and full load after warm-up time unless otherwise noted)

SAFETY AND CERTIFICATIONS				
Certificate Type	Report / File Number	Standard		
Information Technology Equipment, General Requirements for Safety	E224736-A56-UL	UL60950-1:2014, 2nd Edition CAN/CSA-C22.2 No. 60950-1-07:2014, 2nd Edition		
Audio/Video, information and communication technology equipment - Part1: Safety requirements (CB Scheme)	ATTCB106076	IEC62368-1:2014, 2nd Edition		
Audio/Video, information and communication technology equipment - Part1: Safety requirements	ALICETU0070	EN62368-1: 2014 + A11:2017		
Audio/Video, information and communication technology equipment - Part1: Safety requirements	E224736-A56-UL	UL62368-1, 2nd Edition CAN/CSA-C22.2 No. 62368-1-14, 2014		
EAC	RU-AT.49.09571	TP TC 004/2011		
RoHs 2+		RoHS 10/10, 2011/65/EU + AM-2015/863		
EMI Compliance	Condition	Standard / Criterion		
Electromagnetic compatibility of multimedia equipment - Emission requirements	with external components (see filter suggestions)	EN55032, Class B		

EMC Filtering according to EN55032 Class B



Component List Class B

Series	Vin	C1	L1	C2 (3)
	12VDC		47μH Choke	
RxxP21503D	15VDC	2.2µF		
	24VDC			
RxxP21509D	12VDC	10µF	10µH Choke	
	15VDC	4.7µF	22µH Choke	470pF
	24VDC	2.2µF	47µH Choke	6kVDC
	5VDC	10µF	10µH Choke	
RxxP22005D	12VDC	47.5	OOull Obalca	
	15VDC	4.7μF	22µH Choke	
	24VDC	2.2µF	47µH Choke	

Notes

Note3: For SiC or IGBT application's, don't use C2 to decrease system isolation capacitance. Adapt primary filter according specific application

DIMENSION and PHYSICAL CHARACTERISTICS				
Parameter	Туре	Value		
	case	plastic, (UL94 V-0)		
Material	potting	silicone, (UL94 V-0)		
	PCB	FR4, (UL94 V-0)		
Package Dimension (LxWxH)		19.5 x 9.8 x 12.5mm		
Package Weight		4.3g typ.		

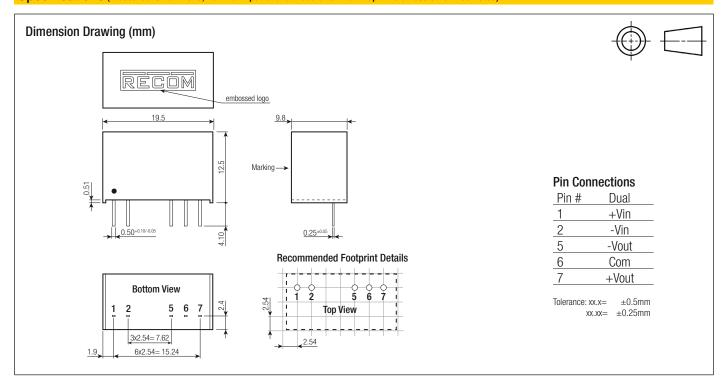
continued on next page

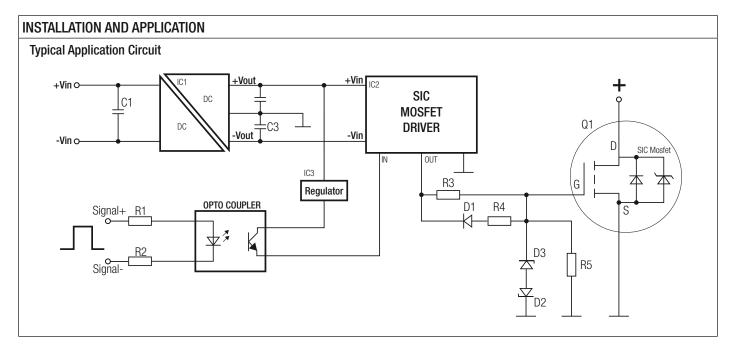


RxxP2xxyy

Series

Specifications (measured @ Ta= 25°C, nominal Input and full load after warm-up time unless otherwise noted)





PACKAGING INFORMATION				
Packaging Dimension (LxWxH)	tube	520.0 x 22.3 x 12.0mm		
Packaging Quantity		25pcs		
Storage Temperature Range		-55°C to +125°C		
Storage Humidity		5-95% RH max.		

The product information and specifications may be subject to changes even without prior written notice. The product has been designed for various applications; its suitability lies in the responsibility of each customer. The products are not authorized for use in safety-critical applications without RECOM's explicit written consent. A safety-critical application is an application where a failure may reasonably be expected to endanger or cause loss of life, inflict bodily harm or damage property. The applicant shall indemnify and hold harmless RECOM, its affiliated companies and its representatives against any damage claims in connection with the unauthorized use of RECOM products in such safety-critical applications.