

Chipsmall Limited consists of a professional team with an average of over 10 year of expertise in the distribution of electronic components. Based in Hongkong, we have already established firm and mutual-benefit business relationships with customers from, Europe, America and south Asia, supplying obsolete and hard-to-find components to meet their specific needs.

With the principle of "Quality Parts, Customers Priority, Honest Operation, and Considerate Service", our business mainly focus on the distribution of electronic components. Line cards we deal with include Microchip, ALPS, ROHM, Xilinx, Pulse, ON, Everlight and Freescale. Main products comprise IC, Modules, Potentiometer, IC Socket, Relay, Connector. Our parts cover such applications as commercial, industrial, and automotives areas.

We are looking forward to setting up business relationship with you and hope to provide you with the best service and solution. Let us make a better world for our industry!



### Contact us

Tel: +86-755-8981 8866 Fax: +86-755-8427 6832

Email & Skype: info@chipsmall.com Web: www.chipsmall.com

Address: A1208, Overseas Decoration Building, #122 Zhenhua RD., Futian, Shenzhen, China







### 4-Pin Super Flux Red LED Lamp Orca R Series (5mm Dome)

### BIVVR

#### R50RED-5-0080

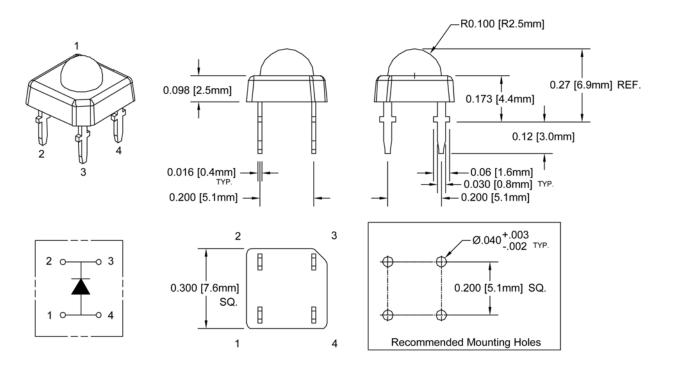
- **RoHS Compliant**
- **Low Profile Dome Lens**
- Automatic Insertion Compatible Tubular Packaging
- **Automatic Placement Compatible**
- **High Intensity Output**
- **High Power Efficiency**



Bivar R50RED-5-0080 comes with low profile package design incorporating higher forward current to maximize intensity while minimizing the number of LEDs required to achieve uniform and enhanced light distribution. Low power consumption with quick response time means savings in electricity.

Bivar **R50RED-5-0080** can be coupled with reflectors or lenses for optimal light distribution needs. Typical applications are automotive exterior lighting, decorative interior or exterior lighting, specialty stage lighting, and electronic signage.

Part Number	Material	Emitted Color	Intensity Typ. mcd	Lens Color	Viewing Angle
R50RED-5-0080	AlGaInP/GaAs	Red	2000	Water Clear	80°



- Outline Drawings Notes:
  1. All dimensions are in inches [millimeters].
- 3. Standard tolerance: ±0.010" unless otherwise noted.

  3. Tolerance of overall epoxy outline: ±0.020" unless otherwise noted.

  4. Epoxy meniscus may extend to 0.060" max.







**CAUTION: LOOKING DIRECTLY AT** LED WITHOUT SHIELDED EYES MAY CAUSE DAMAGE TO RETINA.

# 4-Pin Super Flux Red LED Lamp R50RED-5-0080



#### **Absolute Maximum Ratings**

 $T_A = 25^{\circ}C$  unless otherwise noted

Power Dissipation	140 mW
Forward Current ( DC )	80 mA
Peak Forward Current <sup>1</sup>	160 mA
Electrostatic Discharge ( Class1 )	1000 V
Reverse Voltage	5 V
Operating Temperature Range	-25 ~ +80°C
Storage Temperature Range	-30 ~ +80°C
Lead Soldering Temperature ( 3 mm from the base of the epoxy bulb ) <sup>2</sup>	260°C

Notes: 1. 10% Duty Cycle, Pulse Width ≤ 0.1 msec.

#### **Electrical Characteristics**

 $T_A = 25$ °C &  $I_F = 50$  mA unless otherwise noted

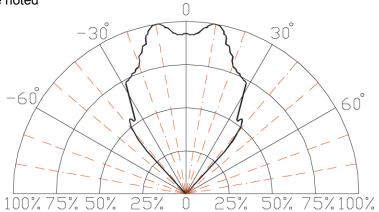
Emitting Color	Forward Voltage (V) <sup>1</sup>		Recommend Forward Current (mA)	Reverse Current (μΑ) V <sub>R</sub> =5V	Dominant Wavelength (nm) <sup>2</sup>		Luminous Intensity (mcd) <sup>3</sup>		Viewing Angle 2 Θ ½ (deg)	
	MIN	TYP	MAX	TYP	MAX	MIN	MAX	MIN	TYP	TYP
Red	2.0	2.4	2.8	50	10	620	635	1500	2000	80

Notes: 1. Tolerance of Forward Voltage: ±0.05V.

- 2. Tolerance of Dominant Wavelength: ±0.1nm.
- 3. Tolerance of Luminous Intensity: ±15%.

### **Directivity Radiation**

 $T_A = 25^{\circ}C$  unless otherwise noted



Relative Luminous Intensity vs. Radiation Angle

Bivar reserves the right to make changes at any time

<sup>2.</sup> Solder time less than 5 seconds at temperature extreme.

# 4-Pin Super Flux Red LED Lamp R50RED-5-0080



#### Typical Electrical / Optical Characteristics Curves

 $T_A = 25$ °C unless otherwise noted

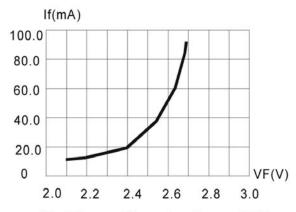


Fig.1 Forward Current vs.Forward Voltage

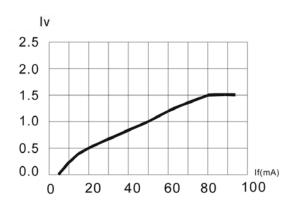


Fig.2 Relative Luminous Intensity vs. Forward Current

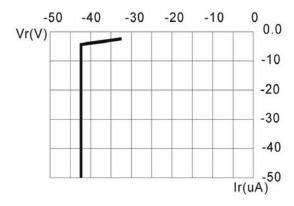
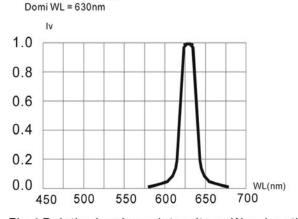


Fig. 3 Reverse Current vs. Reverse Voltage



Half Width = △ 20nm

Fig.4 Relative Luminous Intensity vs. Wavelength

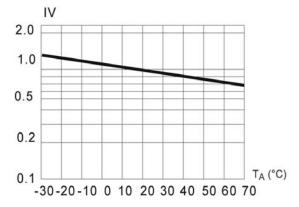


Fig.5 Relative Luminous Intensity vs. Ambient Temperature

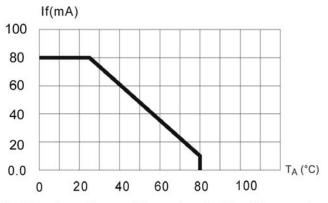
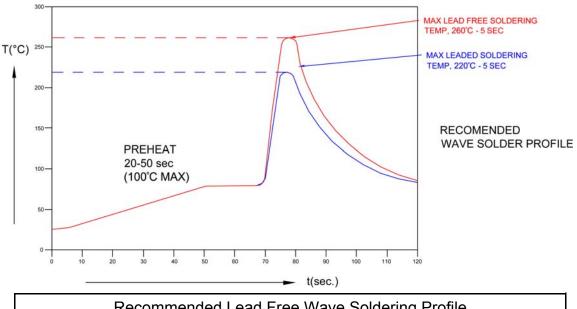


Fig.6 Maximun Forward Current vs. Ambient Temperature

# 4-Pin Super Flux Red LED Lamp R50RED-5-0080



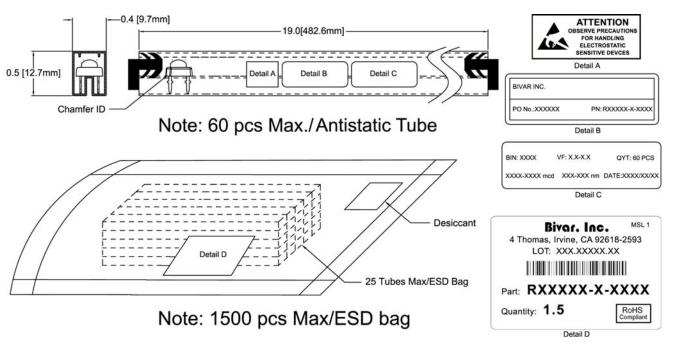
#### **Recommended Soldering Conditions**



Recommended Lead Free Wave Soldering Profile			
Preheat Temperature: 100°C Max.	Peak Temperature: 260°C Max.		
Preheat Time: 20 ~ 50 Seconds	Solder Time Above 217°C: 5 Seconds Max.		
Note: Turn off top heater at preheat to prevent the lamp body directly exposed to the heat source.			

#### **Packaging and Labeling Plan**

Bivar Orca R series Super Flux LEDs are packaged in tubes, each of which contains 60 LEDs; and each tube contains a rubber stopper at each end.



Bivar reserves the right to make changes at any time