

Chipsmall Limited consists of a professional team with an average of over 10 year of expertise in the distribution of electronic components. Based in Hongkong, we have already established firm and mutual-benefit business relationships with customers from, Europe, America and south Asia, supplying obsolete and hard-to-find components to meet their specific needs.

With the principle of "Quality Parts, Customers Priority, Honest Operation, and Considerate Service", our business mainly focus on the distribution of electronic components. Line cards we deal with include Microchip, ALPS, ROHM, Xilinx, Pulse, ON, Everlight and Freescale. Main products comprise IC, Modules, Potentiometer, IC Socket, Relay, Connector. Our parts cover such applications as commercial, industrial, and automotives areas.

We are looking forward to setting up business relationship with you and hope to provide you with the best service and solution. Let us make a better world for our industry!



# Contact us

Tel: +86-755-8981 8866 Fax: +86-755-8427 6832

Email & Skype: info@chipsmall.com Web: www.chipsmall.com

Address: A1208, Overseas Decoration Building, #122 Zhenhua RD., Futian, Shenzhen, China





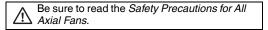


CSM\_R87F\_R87T\_DS\_E\_8\_2

# Optimum Cooling with a Comprehensive Lineup of Axial Fans

- Low noise level, long service life, and resistance to the environment.
- Shaft supported by ball bearings for highly-reliable operation.
- Plastic-bladed models (44 type) and metal-bladed models (28 type) included in series.
- R87T-A□A15H-WR Water-resistant AC Axial Fans (IP X7 degree of protection) added to series.
- CE marking compliant and certified by UL and CSA.

**Note:** The compliant standards and certified safety standards depend on the product. Check the information given for available models of Axial fans and the information in *Characteristics*.





For the most recent information on models that have been certified for safety standards, refer to your OMRON website.

# **Model Number Structure**

## **Model Number Legend**

R87 🔃 -	·						-
1	2	3	4	5	6	7	Ω

### 1. Basic series

R87F: Plastic blade R87T: Metal blade

## 2. Rated voltage

A1: 100 VAC A3: 115 VAC A4: 200 VAC A6: 230 VAC

## 3. Frame material

A: Die-cast

**4. Frame size** 0: 150 dia.

1: 120 × 120 9: 92 × 92 8: 80 × 80

## 5. Frame thickness

3: 25 5: 38 7: 55

### 6. Rotational speed

H: High
M: Medium
L: Low

## 7. Terminal type

No marking: Lead wires

P: Terminals (See note 1.)

### 8. Type

No marking: Standard WR: Water-resistant

Note: 1. A Plug Cord (R87F-PC) is available as an option for models with terminals.

2. These tables show only how to read product markings. They do not indicate which products are available. Refer to "Ratings and Ordering Information" when ordering.

# **Ordering Information**

## **Available Models**

## **AC Axial Fans**

Series	Size (mm)	Model	Datasheet available
	$120\times120\timest38$	R87F-A□A15	Refer to page 2.
R87F	$120\times120\times t25$	R87F-A□A13	Refer to page 4.
(plastic	$92 \times 92 \times t25$	R87F-A□A93	Refer to page 6.
blades)	$80 \times 80 \times t38$	R87F-A□A85	Refer to page 8.
	$80 \times 80 \times t25$	R87F-A□A83	Refer to page 10.
	$120\times120\times t38$	R87T-A□A15H-WR	Refer to page 12.
	150-dia. × t55	R87T-A□A07	Refer to page 14.
R87T (metal	150-dia. × t38	R87T-A□A05	Refer to page 16.
blades)	$120\times120\timest38$	R87T-A□A15	Refer to page 18.
	80 × 80 × t38	R87T-A□A85	Refer to page 20.
	$80 \times 80 \times t25$	R87T-A□A83	Refer to page 22.

## **Options (Order Separately)**

Product name	Model	Datasheet available
Plug Cord	R87F-PC	Refer to page 24.
Finger Guard	R87F-FG□	Refer to page 25.
Filter	R87F-FL□(S)	Refer to page 26.

Note: Mounting screws are not provided.

# **Safety Precautions**

Refer to the "Safety Precautions for All Axial Fans".

# AC Axial Fans with Terminals (120 $\times$ 120 $\times$ t38 mm) $R87F-A\square A15$

# **Specifications**

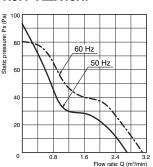
# **Ratings and Ordering Information**

Note: An asterisk (\*) indicates a nominal value.

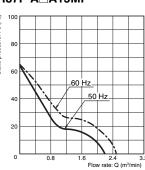
Item	Rated voltage (V)	Permitted voltage fluctuation	Frequency (Hz)		ted rent ) *	Rated (W	•	rotat	ted ional eed in) *	Maxi flow (m³/m		sta pres	mum itic sure i) *		e (dB) *
Model		range (%)		50 Hz	60 Hz	50 Hz	60 Hz	50 Hz	60 Hz	50 Hz	60 Hz	50 Hz	60 Hz	50 Hz	60 Hz
R87F-A1A15HP	100			0.230	0.220										
R87F-A3A15HP	115	85% to 110%	50/60	0.200	0.180	15	14	0.750	2 200	0.7	3.1	93.1	99.0	42	46
R87F-A4A15HP	200	rated voltage	30/60	0.110	0.100	15	14	2,750	3,200	2.7	3.1	93.1	99.0	42	40
R87F-A6A15HP	230			0.100	0.085										
R87F-A1A15MP	100			0.210	0.180										
R87F-A3A15MP	115	85% to 110%	50/00	0.190	0.160	15	14	0.450	2,700	2.2	2.5	63.7	63.7	39	42
R87F-A4A15MP	200	rated voltage	50/60	0.100	0.090	15		2,450							
R87F-A6A15MP	230			0.085	0.075										
R87F-A1A15LP	100			0.170	0.150										
R87F-A3A15LP	115	85% to 110% rated voltage 50/60	F0/00	0.150	0.130	11	10	0.400	0.050	0.0	0.1			36	00
R87F-A4A15LP	200		0.080	0.070	11	10	10  2,100	2,100   2,250	2.0 2.	2.1	44.1	44.1	30	38	
R87F-A6A15LP	230			0.072	0.064										

Motor type	Single-phase shading coil induction motor (2-pole, open type)
Terminal type	Terminals
Insulation class	IEC class B (130°C) UL class A (105°C) CSA class A (105°C)
Insulation resistance	100 M $\Omega$ min. (at 500 VDC) between all power supply connections and uncharged metal parts.
Insulation withstand voltage	2,000 VAC (1 minute) between all power supply connections and uncharged metal parts.
Ambient operating temperature	-30 to 70°C (no icing)
Ambient storage temperature	-40 to 85°C (no icing)
Ambient humidity	25% to 85%
Protection	Impedance protection
Materials	Frame: Die-cast aluminum Blades: Glass polycarbonate
Bearings	Ball bearings
Weight	Approx. 540 g
Compliant standards	PSE, EN/IEC 60335 (CE marking compliant)
Certified standards	UL/CSA



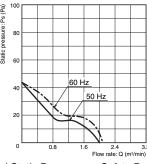


R87F-A□A15MP



R87F-A

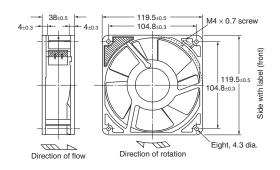
A15LP



Note: For details on measurement conditions, refer to Flow Rate and Static Pressure on Safety Precautions for All Axial Fans.

Dimensions (Unit: mm)





Screw hole for grounding

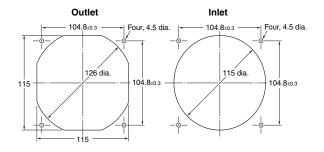


Terminal shape



Faston #110 terminals (or equivalent)

## **Panel Cutouts**



# **Options**

Name	Model	Datasheet available
Plug Cord	R87F-PC	Refer to page 24.
Finger Guard	R87F-FG120	Refer to page 25.
Filter	R87F-FL120(S)	Refer to page 26.

ALL DIMENSIONS SHOWN ARE IN MILLIMETERS.

To convert millimeters into inches, multiply by 0.03937. To convert grams into ounces, multiply by 0.03527.

# AC Axial Fans with Terminals (120 $\times$ 120 $\times$ t25 mm) R87F-A A13

# **Specifications**

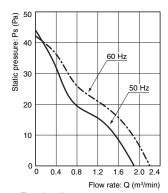
# **Ratings and Ordering Information**

Note: An asterisk (\*) indicates a nominal value.

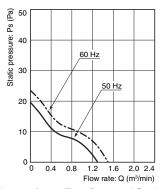
Item	Voltage fluctuation (Hz)		Rated voltage Frequency Frequency Rated current (W) * speed		rotational speed (r/min) *  Maximum flow rate (m³/min) *		Maximum static pressure (Pa) *		Noise (dB)						
Model		range ( /o)		50 Hz	60 Hz	50 Hz	60 Hz	50 Hz	60 Hz	50 Hz	60 Hz	50 Hz	60 Hz	50 Hz	60 Hz
R87F-A1A13HP	100			0.180	0.150										
R87F-A3A13HP	115	85% to 110%	50/60	0.160	0.130	14	12	2.400	0.000	1.9	2.2	44.1	42.2	39	43
R87F-A4A13HP	200	rated voltage	50/60	0.096	0.078	14	12	2,400	2,800	1.9	2.2	44.1	42.2	39	43
R87F-A6A13HP	230			0.085	0.068										
R87F-A1A13LP	100			0.140	0.110										
R87F-A3A13LP	115	85% to 110%	50/00	0.130	0.100	10	10	1 700	0 000	4.0	4.5	10.0	00.5	00	0.4
R87F-A4A13LP	200	rated voltage	50/60	0.070	0.055	12	10	1,700	2,000	1.3	1.5	19.6	23.5	32	34
R87F-A6A13LP	230			0.052	0.045										

Motor type	Single-phase shading coil induction motor (2-pole, open type)
Terminal type	Terminals
Insulation class	IEC class B (130°C) UL class A (105°C) CSA class A (105°C)
Insulation resistance	100 MΩ min. (at 500 VDC) between all power supply connections and uncharged metal parts.
Insulation withstand voltage	2,000 VAC (1 minute) between all power supply connections and uncharged metal parts.
Ambient operating temperature	−30 to 70°C (no icing)
Ambient storage temperature	-40 to 85°C (no icing)
Ambient humidity	25% to 85%
Protection	Impedance protection
Materials	Frame: Die-cast aluminum Blades: Glass polycarbonate
Bearings	Ball bearings
Weight	Approx. 350 g
Compliant standards	PSE, EN/IEC 60335 (CE marking compliant)
Certified standards	UL/CSA

## R87F-A□A13HP



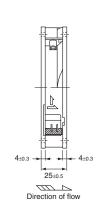
R87F-A□A13LP

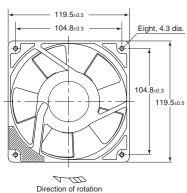


Note: For details on measurement conditions, refer to Flow Rate and Static Pressure on Safety Precautions for All Axial Fans.

Dimensions (Unit: mm)







## Screw hole for grounding

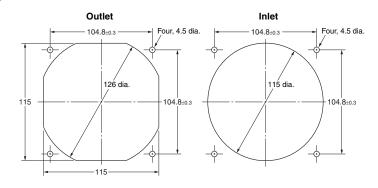


Terminal shape



Faston #110 terminal (or equivalent)

## **Panel Cutouts**



# **Options**

Name	Model	Datasheet available
Plug Cord	R87F-PC	Refer to page 24.
Finger Guard	R87F-FG120	Refer to page 25.
Filter	R87F-FL120(S)	Refer to page 26.

ALL DIMENSIONS SHOWN ARE IN MILLIMETERS.

To convert millimeters into inches, multiply by 0.03937. To convert grams into ounces, multiply by 0.03527.

# AC Axial Fans with Terminals (92 $\times$ 92 $\times$ t25 mm) $R87F\text{-}A\square A93$

# **Specifications**

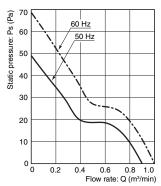
# **Ratings and Ordering Information**

Note: An asterisk (\*) indicates a nominal value.

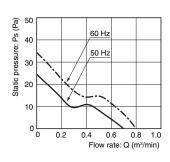
Item	Rated voltage (V)  Rated voltage (V)  Permitted voltage fluctuation range (%)		•	Rated rotational speed (r/min) *		rotational speed Maximum flow rate		Maximum static pressure (Pa) *		Noise (dB)					
Model		range (%)		50 Hz	60 Hz	50 Hz	60 Hz	50 Hz	60 Hz	50 Hz	60 Hz	50 Hz	60 Hz	50 Hz	60 Hz
R87F-A1A93HP	100			0.150	0.130										
R87F-A3A93HP	115	85% to 110%	50/60	0.125	0.100	13	11	2.550	2.050	0.9	1.0	49.0	68.6	33	36
R87F-A4A93HP	200	rated voltage	50/60	0.070	0.060	13	11	2,550	3,050	0.9	1.0	49.0	00.0	33	36
R87F-A6A93HP	230			0.055	0.050						ĺ				
R87F-A1A93LP	100			0.100	0.085										
R87F-A3A93LP	115	85% to 110%	50/00	0.090	0.075	7	_	1 000	0.000	0.7	0.0	04.5	04.0	00	00
R87F-A4A93LP	200	rated voltage	50/60	0.050	0.043	1	6	1,900	2,200	0.7	8.0	24.5	34.3	29	32
R87F-A6A93LP	230			0.045	0.040										

Motor type	Single-phase shading coil induction motor (2-pole, open type)
Terminal type	Terminals
Insulation class	IEC class B (130°C) UL class A (105°C) CSA class A (105°C)
Insulation resistance	100 MΩ min. (at 500 VDC) between all power supply connections and uncharged metal parts.
Insulation withstand voltage	2,000 VAC (1 minute) between all power supply connections and uncharged metal parts.
Ambient operating temperature	−30 to 70°C (no icing)
Ambient storage temperature	-40 to 85°C (no icing)
Ambient humidity	25% to 85%
Protection	Impedance protection
Materials	Frame: Die-cast aluminum Blades: Glass polycarbonate
Bearings	Ball bearings
Weight	Approx. 300 g
Compliant standards	PSE, EN/IEC 60335 (CE marking compliant)
Certified standards	UL/CSA

# R87F-A□A93HP



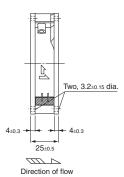
R87F-A□A93LP

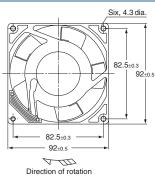


Note: For details on measurement conditions, refer to Flow Rate and Static Pressure on Safety Precautions for All Axial Fans.

Dimensions (Unit: mm)







## Screw hole for grounding

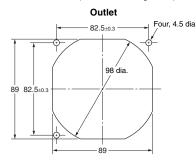


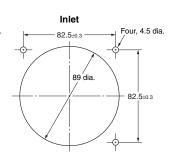
## Terminal shape



## **Panel Cutouts**

Panel cutting reference dimensions (note 3 mounting holes)





# **Options**

Name	Model	Datasheet available
Plug Cord	R87F-PC	Refer to page 24.
Finger Guard	R87F-FG90	Refer to page 25.
Filter	R87F-FL90	Refer to page 26.

ALL DIMENSIONS SHOWN ARE IN MILLIMETERS.

To convert millimeters into inches, multiply by 0.03937. To convert grams into ounces, multiply by 0.03527.

# AC Axial Fans with Terminals (80 $\times$ 80 $\times$ t38 mm) $R87F-A \square A85$

# **Specifications**

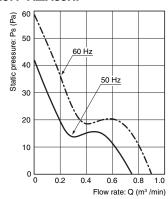
# **Ratings and Ordering Information**

Note: An asterisk (\*) indicates a nominal value.

Item	Item Rated voltage (V)		Frequency (Hz)	cur	ted rent ) *		linput ') *	rotat	ted ional eed in) *	Maxi flow (m³/m	rate	sta pres	mum itic sure i) *		e (dB) *
Model		range (%)		50 Hz	60 Hz	50 Hz	60 Hz	50 Hz	60 Hz	50 Hz	60Hz	50 Hz	60 Hz	50 Hz	60 Hz
R87F-A1A85HP	100		50/60	0.140	0.115	10									
R87F-A3A85HP	115	85% to 110%		0.120	0.100		9 2,7	2,700 3,200	2 200	0.8 0.9	0.0	42.1	58.8	32	36
R87F-A4A85HP	200	rated voltage		0.080	0.060				3,200		0.9	42.1			
R87F-A6A85HP	230			0.060	0.050										
R87F-A1A85LP	100			0.090	0.080										
R87F-A3A85LP	115	85% to 110% rated voltage	F0/00	0.080	0.070	7	_	0.000	0.500	0.0	0.7	05.0	32.0	00	00
R87F-A4A85LP	200		50/60	0.050	0.040	7	6	2,200	2,500	0.6	0.7	25.0		26	29
R87F-A6A85LP	230			0.040	0.040										

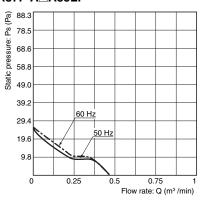
Motor type	Single-phase shading coil induction motor (2-pole, open type)
Terminal type	Terminals
Insulation class	IEC class B (130°C) UL class A (105°C) CSA class A (105°C)
Insulation resistance	100 M $\Omega$ min. (at 500 VDC) between all power supply connections and uncharged metal parts.
Insulation withstand voltage	2,000 VAC (1 minute) between all power supply connections and uncharged metal parts.
Ambient operating temperature	-30 to 70°C (no icing)
Ambient storage temperature	-40 to 85°C (no icing)
Ambient humidity	25% to 85%
Protection	Impedance protection
Materials	Frame: Die-cast aluminum Blades: Glass polycarbonate
Bearings	Ball bearings
Weight	Approx. 280 g
Compliant standards	PSE, EN/IEC 60335 (CE marking compliant)
Certified standards	UL/CSA

## R87F-A A85HP



R87F-A

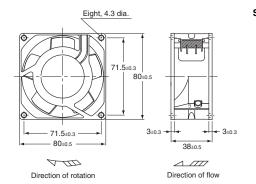
A85LP



Note: For details on measurement conditions, refer to Flow Rate and Static Pressure on Safety Precautions for All Axial Fans.

Dimensions (Unit: mm)





Screw hole for grounding

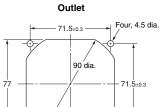


### Terminal shape

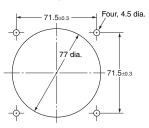


Faston #110 terminal (or equivalent)

### **Panel Cutouts**



### Inlet



# **Options**

Name	Model	Datasheet available				
Plug Cord	R87F-PC	Refer to page 24.				
Finger Guard	R87F-FG80	Refer to page 25.				
Filter	R87F-FL80	Refer to page 26.				

ALL DIMENSIONS SHOWN ARE IN MILLIMETERS.

To convert millimeters into inches, multiply by 0.03937. To convert grams into ounces, multiply by 0.03527.

# AC Axial Fans with Lead Wires (80 $\times$ 80 $\times$ t25 mm) $R87F-A \square A83$

# **Specifications**

# **Ratings and Ordering Information**

Note: An asterisk (\*) indicates a nominal value.

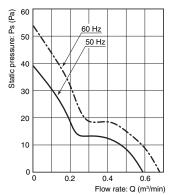
Item	Rated voltage (V)		Rated voltage Frequency Current (W) *			Rated rotational speed (r/min) *		Maximum flow rate (m³/min) *		Maximum static pressure (Pa) *		Noise (dB)			
Model		range (78)		50 Hz	60 Hz	50 Hz	60 Hz	50 Hz	60 Hz	50 Hz	60 Hz	50 Hz	60 Hz	50 Hz	60 Hz
R87F-A1A83H	100			0.097	0.080										
R87F-A3A83H	115	85% to 110%	50/60	0.085	0.070	7	6 2	2,600	3,000	0.6	0.7	39.2	53.9	32	36
R87F-A4A83H	200	rated voltage		0.048	0.041										
R87F-A6A83H	230			0.046	0.039										
R87F-A1A83L	100			0.063	0.055										
R87F-A3A83L	115	85% to 110% rated voltage 5	50/00	0.055	0.048	_	4	1,900	0.400	0.4	0.5	40.5	00.5	28 3	00
R87F-A4A83L	200		50/60	0.033	0.030	5			2,100	0.4 0.5	0.5	19.5	23.5		30
R87F-A6A83L	230			0.028	0.024										

Motor type	Single-phase shading coil induction motor (2-pole, open type)
Terminal type	Lead wires
Insulation class	IEC class B (130°C) UL class A (105°C) CSA class A (105°C)
Insulation resistance	100 M $\Omega$ min. (at 500 VDC) between all power supply connections and uncharged metal parts.
Insulation withstand voltage	2,000 VAC (1 minute) between all power supply connections and uncharged metal parts.
Ambient operating temperature	-30 to 70°C (no icing)
Ambient storage temperature	-40 to 85°C (no icing)
Ambient humidity	25% to 85%
Protection	Impedance protection
Materials	Frame: Die-cast aluminum Blades: Glass polycarbonate
Bearings	Ball bearings
Weight	Approx. 230 g
Compliant standards	EN/IEC 60335 (CE marking compliant)
Certified standards	UL/CSA

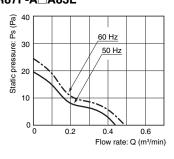
Screw hole for grounding M4 screw: 0.7 pitch

# Flow Rate and Static Pressure Characteristics (Reference Values)

## R87F-A□A83H



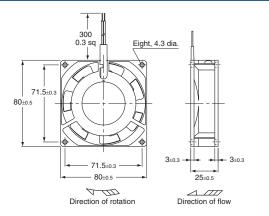
## R87F-A□A83L



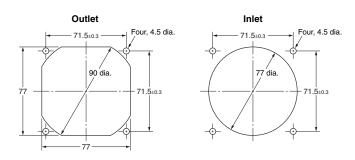
Note: For details on measurement conditions, refer to Flow Rate and Static Pressure on Safety Precautions for All Axial Fans.

Dimensions (Unit: mm)





## **Panel Cutouts**



# **Options**

Names	Model	Datasheet available
Finger Guard	R87F-FG80	Refer to page 25.
Filter	R87F-FL80	Refer to page 26.

ALL DIMENSIONS SHOWN ARE IN MILLIMETERS.

To convert millimeters into inches, multiply by 0.03937. To convert grams into ounces, multiply by 0.03527.

# R87T-A A15H-WR

# **Specifications**

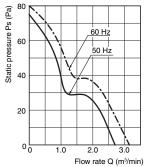
# **Ratings and Ordering Information**

Note: An asterisk (\*) indicates a nominal value.

Item	Rated voltage fluctuation range (%)  Rated voltage (V)  Permitted voltage fluctuation range (%)		Rated input (W) * Rated rotational speed (r/min) *		Maximum flow rate (m³/min) *		Maximum static pressure (Pa) *		Noise (dB)						
Model		range ( /o)		50 Hz	60 Hz	50 Hz	60 Hz	50 Hz	60 Hz	50 Hz	60Hz	50 Hz	60 Hz	50 Hz	60 Hz
R87T-A1A15H-WR	100			0.350	0.280										_
R87T-A3A15H-WR	115	85% to 110%	50/60	0.300	0.240	22	20	0.550	2,900	0.7	0.0	75.0	80.0	42	40
R87T-A4A15H-WR	200	rated voltage		0.170	0.135			2,550		2.7	3.2	75.0			46
R87T-A6A15H-WR	200 to 230			0.145	0.115	15 to 2	22								

Motor type		Single-phase shading coil induction motor (2-pole, open type)					
Terminal type		Lead wires					
Insulation class		IEC class B (130°C) UL class A (105°C) CSA class A (105°C)					
Insulation resista	ance	100 $M\Omega$ min. (at 500 VDC) between all power supply connections and uncharged metal parts.					
Insulation withst	and voltage	2,000 VAC (1 minute) between all power supply connections and uncharged metal parts.					
Degree of protection		P X7					
Ambient operating temperature		-40 to 70°C (no icing)					
Ambient storage temperature		-40 to 85°C (no icing)					
Ambient humidit	у	95% max.					
Protection		Impedance protection					
Materials	Frame	Die-cast aluminum Black coating					
	Blades	Zinc die-cast					
Bearings	<u> </u>	Ball bearings					
Weight		Approx. 650 g					
Standards		EN/IEC 60335 (CE marking compliant)					
Certified standar	ds	cUL					

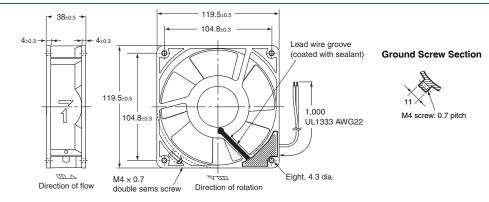
## R87T-A A15H-WR



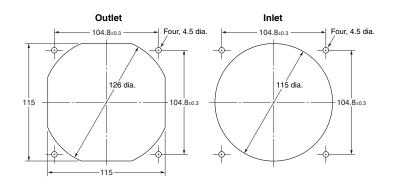
Note: For details on measurement conditions, refer to Flow Rate and Static Pressure on Safety Precautions for All Axial Fans.

Dimensions (Unit: mm)





## **Panel Cutouts**



# **Options**

Name	Model	Page number
Finger Guard	R87F-FG120	Refer to page 25.
Filter	R87F-FL120(S)	Refer to page 26.

ALL DIMENSIONS SHOWN ARE IN MILLIMETERS.

To convert millimeters into inches, multiply by 0.03937. To convert grams into ounces, multiply by 0.03527.

# AC Axial Fans with Lead Wires (150-dia. $\times$ t55 mm) $R87T-A\Box A07$

# **Specifications**

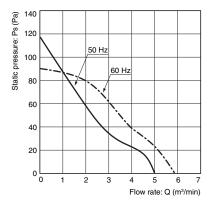
# **Ratings and Ordering Information**

Note: An asterisk (\*) indicates a nominal value.

Item	Rated voltage (V)	Permitted voltage fluctuation range (%)	Frequency (Hz)	(A) *		current Rated input		Rated rotational speed (r/min) *		Maximum flow rate (m³/min) *		Maximum static pressure (Pa) *		Noise (dB)	
Model		range (70)		50 Hz	60 Hz	50 Hz	60 Hz	50 Hz	60 Hz	50 Hz	60 Hz	50 Hz	60 Hz	50 Hz	60 Hz
R87T-A1A07H	100		0.420	0.480	0.420	10	40	0.000		50 50 5		440			
R87T-A3A07H	115	85% to 110%		0.420	0.370				0.050		F 0		00	F0	56
R87T-A4A07H	200	rated voltage 50/60	0.240	0.210	43	40 2,8	2,800	3,250	250 5.0	5.8	118	88	52	56	
R87T-A6A07H	230			0.210	0.190										

Motor type	Single-phase shading coil induction motor (2-pole, open type)
Terminal type	Lead wires
Insulation class	IEC class B (130°C) UL class A (105°C)
Insulation resistance	100 MΩ min. (at 500 VDC) between all power supply connections and uncharged metal parts.
Insulation withstand voltage	2,000 VAC (1 minute) between all power supply connections and uncharged metal parts.
Ambient operating temperature	-20 to 70°C (no icing)
Ambient storage temperature	-40 to 85°C (no icing)
Ambient humidity	25% to 85%
Protection	Thermal protection
Materials	Frame: Die-cast aluminum Blades: Steel plate (black coating)
Bearings	Ball bearings
Weight	Approx. 1,200 g
Compliant standards	EN/IEC 60335 (CE marking compliant)
Certified standards	UL

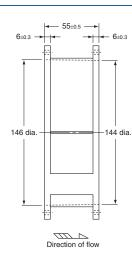
## R87T-A□A07H

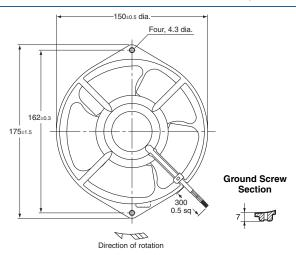


Note: For details on measurement conditions, refer to Flow Rate and Static Pressure on Safety Precautions for All Axial Fans.

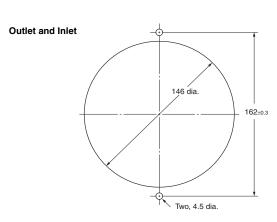
Dimensions (Unit: mm)







**Panel Cutouts** 



# **Options**

Name	Model	Datasheet available
Finger Guard	R87F-FG150	Refer to page 25.

ALL DIMENSIONS SHOWN ARE IN MILLIMETERS.

To convert millimeters into inches, multiply by 0.03937. To convert grams into ounces, multiply by 0.03527.

# AC Axial Fans with Lead Wires (150-dia. $\times$ t38 mm) $R87T\text{-}A\Box A05$

# **Specifications**

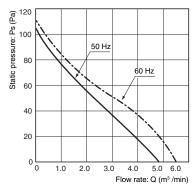
# **Ratings and Ordering Information**

Note: An asterisk (\*) indicates a nominal value.

Item	Rated voltage (V)	Permitted voltage fluctuation range (%)	Frequency (Hz)	Rated current (A) *		current		current (A) *		Rated input (W) *		Rated rotational speed (r/min) *		Maximum flow rate (m³/min) *		Maximum static pressure (Pa) *		Noise (dB)	
Model		range ( /o)		50 Hz	60 Hz	50 Hz	60 Hz	50 Hz	60 Hz	50 Hz	60Hz	50 Hz	60 Hz	50 Hz	60 Hz				
R87T-A1A05H	100			0.550	0.460														
R87T-A3A05H	115	85% to 110%	E0/60	0.470 0.390		40	0.050	0.100	4.0		1404	407	56	58					
R87T-A4A05H	200	rated voltage		0.260	0.220		48	2,650	3,100 4.8	4.0	5.7	104	107	90	56				
R87T-A6A05H	230			0.220	0.190														

Motor type	Single-phase shading coil induction motor (2-pole, open type)
Terminal type	Lead wires
Insulation class	IEC class B (130°C) UL class A (105°C)
Insulation resistance	100 MΩ min. (at 500 VDC) between all power supply connections and uncharged metal parts.
Insulation withstand voltage	2,000 VAC (1 minute) between all power supply connections and uncharged metal parts.
Ambient operating temperature	-20 to 70°C (no icing)
Ambient storage temperature	-40 to 85°C (no icing)
Ambient humidity	25% to 85%
Protection	Thermal protection
Materials	Frame: Die-cast aluminum Blades: Steel plate (mat black baked coating)
Bearings	Ball bearings
Weight	Approx. 840 g
Compliant standards	EN/IEC 60335 (CE marking compliant)
Certified standards	UL

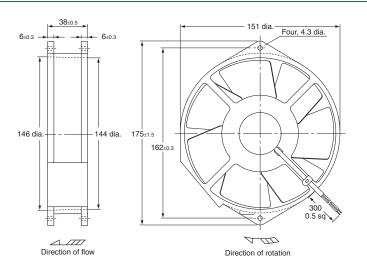
## R87T-A□A05H



Note: For details on measurement conditions, refer to Flow Rate and Static Pressure on Safety Precautions for All Axial Fans.

Dimensions (Unit: mm)

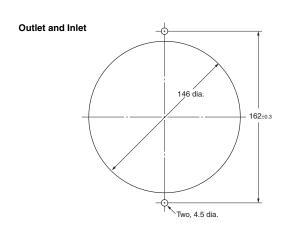








### **Panel Cutouts**



# **Options**

Name	Model	Datasheet available
Finger Guard	R87F-FG150	Refer to page 25.

ALL DIMENSIONS SHOWN ARE IN MILLIMETERS.

To convert millimeters into inches, multiply by 0.03937. To convert grams into ounces, multiply by 0.03527.

# AC Axial Fans with Terminals (120 $\times$ 120 $\times$ t38 mm) R87T-A A 5

# **Specifications**

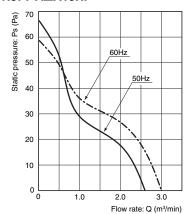
# **Ratings and Ordering Information**

Note: An asterisk (\*) indicates a nominal value.

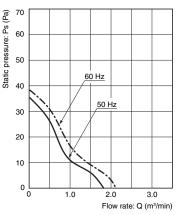
Item	Rated voltage (V)	Permitted voltage fluctuation range (%)	Frequency (Hz)	cur	ted rent ) *		input ) *	spe	ted ional eed in) *		mum rate nin) *	Maxi sta pres (Pa	tic sure	Noise	e (dB) k
Model		range (70)		50 Hz	60 Hz	50 Hz	60 Hz	50 Hz	60 Hz	50 Hz	60 Hz	50 Hz	60 Hz	50 Hz	60 Hz
R87T-A1A15HP	100			0.250	0.210										
R87T-A3A15HP	115	85% to 110%	50/60	0.215	0.190	20	18	0.700	3,100 2.6	2.6	3.0	66.6	58.8	42	46
R87T-A4A15HP	200	rated voltage		0.130	0.110			2,700		2.0					40
R87T-A6A15HP	230			0.105	0.095										
R87T-A1A15MP	100			0.220	0.190										
R87T-A3A15MP	115	85% to 110%	F0/00	0.200	0.170	10	14	0.050	0.750	4 7	0.0	00.7	07.0	00	40
R87T-A4A15MP	200	rated voltage	50/60	0.110	0.100	16		2,350	2,750	1.7 2.0	2.0	36.7	37.3	36	40
R87T-A6A15MP	230			0.100	0.085										

Motor type	Single-phase shading coil induction motor (2-pole, open type)
Terminal type	Terminals
Insulation class	IEC class B (130°C) UL class A (105°C)
Insulation resistance	$100~\text{M}\Omega$ min. (at 500 VDC) between all power supply connections and uncharged metal parts.
Insulation withstand voltage	2,000 VAC (1 minute) between all power supply connections and uncharged metal parts.
Ambient operating temperature	-20 to 70°C (no icing)
Ambient storage temperature	-40 to 85°C (no icing)
Ambient humidity	25% to 85%
Protection	Impedance protection
Materials	Frame: Die-cast aluminum Blades: Steel plate (black coating)
Bearings	Ball bearings
Weight	Approx. 570 g
Compliant standards	PSE, EN/IEC 60335 (CE marking compliant)
Certified standards	UL

# R87T-A□A15HP



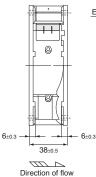
R87T-A□A15MP

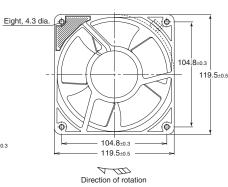


Note: For details on measurement conditions, refer to Flow Rate and Static Pressure on Safety Precautions for All Axial Fans.

Dimensions (Unit: mm)







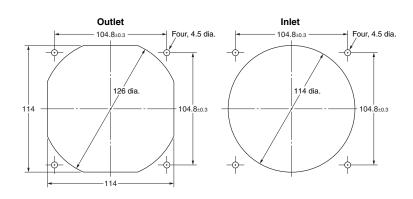
### Screw hole for grounding



Terminal shape



### **Panel Cutouts**



# **Options**

Name	Model	Datasheet available
Plug Cord	R87F-PC	Refer to page 24.
Finger Guard	R87F-FG120	Refer to page 25.
Filter	R87F-FL120(S)	Refer to page 26.

ALL DIMENSIONS SHOWN ARE IN MILLIMETERS.

To convert millimeters into inches, multiply by 0.03937. To convert grams into ounces, multiply by 0.03527.

# AC Axial Fans with Lead Wires (80 $\times$ 80 $\times$ t38 mm) $R87T\text{-}A\Box A85$

# **Specifications**

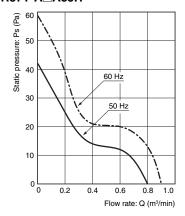
# **Ratings and Ordering Information**

Note: An asterisk (\*) indicates a nominal value.

Item	Rated voltage (V)	Permitted voltage fluctuation range (%)	Frequency (Hz)	(A) *		current (A) *		current (A) *		Rated input (W) *		Rated rotational speed (r/min) *		Maximum flow rate (m³/min) *		Maximum static pressure (Pa) *		Noise (dB)	
Model		range ( /o)		50 Hz	60 Hz	50 Hz	60 Hz	50 Hz	60 Hz	50 Hz	60 Hz	50 Hz	60 Hz	50 Hz	60 Hz				
R87T-A1A85H	100			0.180	0.160		10	0.000											
R87T-A3A85H	115	85% to 110%	50/60	0.155	0.155 0.135				2 200	0.00	0.00	40		07	40				
R87T-A4A85H	200	rated voltage	50/00	0.085	0.075	12		2,800	3,300	0.80	0.90	42	58	37	40				
R87T-A6A85H	230			0.080	0.070	)													

Motor type	Single-phase shading coil induction motor (2-pole, open type)
Terminal type	Lead wires
Insulation class	IEC class B (130°C) UL class A (105°C)
Insulation resistance	100 MΩ min. (at 500 VDC) between all power supply connections and uncharged metal parts.
Insulation withstand voltage	2,000 VAC (1 minute) between all power supply connections and uncharged metal parts.
Ambient operating temperature	−20 to 70°C (no icing)
Ambient storage temperature	-40 to 85°C (no icing)
Ambient humidity	25% to 85%
Protection	Impedance protection
Materials	Frame: Die-cast aluminum Blades: Steel plate (black coating)
Bearings	Ball bearings
Weight	Approx. 440 g
Compliant standards	EN/IEC 60335 (CE marking compliant)
Certified standards	UL

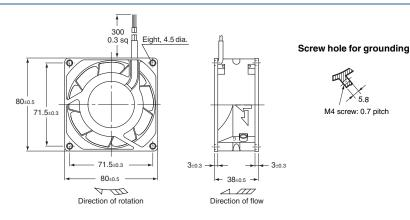
## R87T-A□A85H



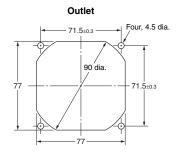
Note: For details on measurement conditions, refer to Flow Rate and Static Pressure on Safety Precautions for All Axial Fans.

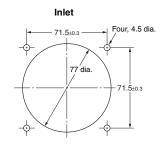
Dimensions (Unit: mm)





## **Panel Cutouts**





# **Options**

Name	Model	Datasheet available
Finger Guard	R87F-FG80	Refer to page 25.
Filter	R87F-FL80	Refer to page 26.

ALL DIMENSIONS SHOWN ARE IN MILLIMETERS.

To convert millimeters into inches, multiply by 0.03937. To convert grams into ounces, multiply by 0.03527.

# AC Axial Fans with Lead Wires (80 $\times$ 80 $\times$ t25 mm) $R87T\text{-}A\Box A83$

# **Specifications**

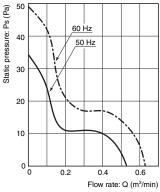
# **Ratings and Ordering Information**

Note: An asterisk (\*) indicates a nominal value.

Item	Rated voltage (V)	Permitted voltage fluctuation range (%)	Frequency (Hz)	(A)*		current		current (A)*		Rated input (W)*		Rated rotational speed (r/min)*		Maximum flow rate (m³/min)*		Maximum static pressure (Pa)*		Noise (dB)*	
Model		range (76)		50 Hz	60 Hz	50 Hz	60 Hz	50 Hz	60 Hz	50 Hz	60Hz	50 Hz	60 Hz	50 Hz	60 Hz				
R87T-A1A83H	100			0.180	0.150														
R87T-A3A83H	115	85% to 110%	E0/60	0.150 0.130			0.500	2 000	0.5	0.0	04.0	40.0	00	36					
R87T-A4A83H	200	rated voltage		0.087	0.075	-	11	2,500	3,000	0.5	0.6	34.0	49.0	33	36				
R87T-A6A83H	230			0.075	0.065														

Motor type		Single-phase shading coil induction motor (2-pole, open type)				
Terminal type		Lead wires				
Insulation class		IEC class B (130°C) UL class A (105°C)				
Insulation resist	ance	100 M $\Omega$ min. (at 500 VDC) between all power supply connections and uncharged metal parts.				
Insulation withs	tand voltage	2,000 VAC (1 minute) between all power supply connections and uncharged metal parts.				
Ambient operating temperature		-20 to 70°C (no icing)				
Ambient storage temperature		-40 to 85°C (no icing)				
Ambient humidity		25% to 85%				
Protection		Impedance protection				
Materials	Frame	Die-cast aluminum				
wateriais	Blades	Steel plate (black coating)				
Bearings		Ball bearings				
Weight		Approx. 330 g				
Standards		EN/IEC 60335 (CE marking compliant)				
Certified standards		UL				

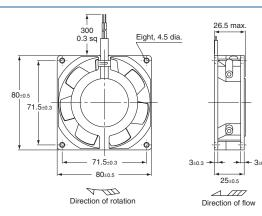
## R87T-A□A83H



Note: For details on measurement conditions, refer to Flow Rate and Static Pressure on Safety Precautions for All Axial Fans.

Dimensions (Unit: mm)

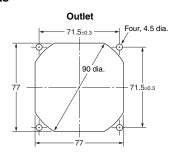


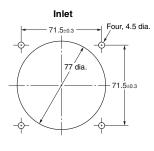


### Screw hole for grounding



## **Panel Cutouts**





# **Options**

Name	Model	Datasheet available
Finger Guard	R87F-FG80	Refer to page 25.
Filter	R87F-FL80	Refer to page 26.

ALL DIMENSIONS SHOWN ARE IN MILLIMETERS.

To convert millimeters into inches, multiply by 0.03937. To convert grams into ounces, multiply by 0.03527.

# Plug Cord R87F-PC

# **Accessories (Order Separately)**

# **Available Models**

Cord length	Model number	Weight (g)
1 m	R87F-PC	39
2 m	R87F-PC-20	69

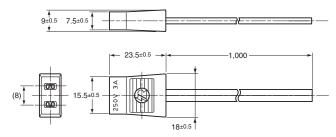
R87F-PC Rating: 250 VAC, 3 A

**UL-certified Plug Cord** 



Dimensions (Unit: mm)

### R87F-PC



Connectable to Faston #110 terminals (or equivalent).

Note: This Plug Cord is used for Axial Fans with terminals.

ALL DIMENSIONS SHOWN ARE IN MILLIMETERS.

To convert millimeters into inches, multiply by 0.03937. To convert grams into ounces, multiply by 0.03527.

# Finger Guards R87F-FG

# **Accessories (Order Separately)**

# **Available Models**

Size	Model number	Weight (g)
150 dia.	R87F-FG150	Approx. 58
120 × 120	R87F-FG120	Approx. 45
92 × 92	R87F-FG90	Approx. 25
80 × 80	R87F-FG80	Approx. 20

# **Applicable Axial Fans**

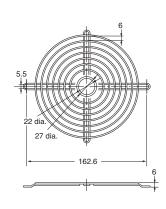
AC Axial Fan		Finger Guard	
Size	Model	Filiger Guard	
150 dia.	R87T-A□A0 Series	R87F-FG150	
120 × 120	R87F-A□A1 Series R87T-A□A1 Series	R87F-FG120	
92 × 92	R87F-A□A9 Series	R87F-FG90	
80 × 80	R87F-A□A8 Series R87T-A□A8 Series	R87F-FG80	

Note: Finger Guards reduce the flow rate by approximately 2% to 5%.

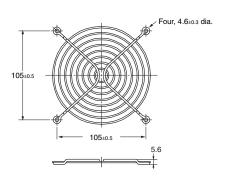
Dimensions (Unit: mm)

Material: steel, Joints: spot welded, Surface: nickel-chrome plated

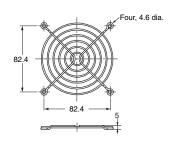
### R87F-FG150



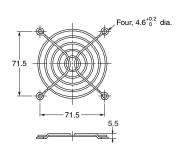
### R87F-FG120



## **R87F-FG90**



R87F-FG80



ALL DIMENSIONS SHOWN ARE IN MILLIMETERS.

To convert millimeters into inches, multiply by 0.03937. To convert grams into ounces, multiply by 0.03527.