

Chipsmall Limited consists of a professional team with an average of over 10 year of expertise in the distribution of electronic components. Based in Hongkong, we have already established firm and mutual-benefit business relationships with customers from, Europe, America and south Asia, supplying obsolete and hard-to-find components to meet their specific needs.

With the principle of "Quality Parts, Customers Priority, Honest Operation, and Considerate Service", our business mainly focus on the distribution of electronic components. Line cards we deal with include Microchip, ALPS, ROHM, Xilinx, Pulse, ON, Everlight and Freescale. Main products comprise IC, Modules, Potentiometer, IC Socket, Relay, Connector. Our parts cover such applications as commercial, industrial, and automotives areas.

We are looking forward to setting up business relationship with you and hope to provide you with the best service and solution. Let us make a better world for our industry!



Contact us

Tel: +86-755-8981 8866 Fax: +86-755-8427 6832

Email & Skype: info@chipsmall.com Web: www.chipsmall.com

Address: A1208, Overseas Decoration Building, #122 Zhenhua RD., Futian, Shenzhen, China







Features

Regulated Converters

- Compact AC-DC Power Supply
- 20 Watt PCB Mount Package
- Universal Input Voltage Range
- 3000VAC Isolation
- Low Output Ripple and Noise
- Short Circuit Protected
- Low Temperature Operation
- Anti-Vibration Mechanical Fixing
- CE Marked

Description

Compact switching AC/DC power module for PCB, screw-terminal connection or DIN-rail mounting. The converter is pin compatible with the RAC05-SB and RAC10-SB models. A threaded insert is provided for additional mechanical fixing.

Selection Guide						
Part Number	Input Range (VAC)	Output Voltage (VDC)	Output Current (mA)	Typical Efficiency (%)	Maximum Power (W)	Max. Capacitive Load
RAC20-3.3SB	90-264	3.3	3600	74	11.9W	4500µF
RAC20-05SB	90-264	5	3600	78	18W	3500µF
RAC20-12SB	90-264	12	1660	82	20W	1800µF
RAC20-15SB	90-264	15	1330	83	20W	1500µF
RAC20-24SB	90-264	24	833	83	20W	1200µF
						· ·

^{*}add suffix "-ST" for screw terminal module e.g. RAC20-05SB-ST

Specifications (typical at 25°C and after warm up time unless otherwise specified)

Input Voltage Range		90-264VAC or 120-370VDC
Rated Power		20 Watts max.
Input Frequency Range (for AC Input)		47-440Hz
Input Current (full load)	115VAC/230VAC	385mA / 250mA max.
No Load Power Consumption	115VAC/230VAC	470mW max.
Inrush Current (<2ms)	115VAC	20A max.
	230VAC	40A max.
Leakage Current		0.75mA max.
Output Voltage Accuracy (Full load)		±2%
Line Voltage Regulation (low line, high	line at full load)	±0.5% typ.
Load Voltage Regulation (5% to 100%	full load)	±1% typ.
Output Ripple and Noise (2)	Ripple (3.3V, 5V)	75mVp-p max.
	Noise (3.3V, 5V)	120mVp-p max.
	Others (Ripple and Noise)	1% Vout
Operating Frequency		100 - 130kHz typ.
Minimum Load		0%
Isolation Voltage (input to output)		3000VAC min.
Temperature Coefficient		±0.02%/°C typ.
Isolation Resistance		100 MΩ min.
Short Circuit Protection		Continuous, Automatic Restart
Over Voltage Category		OVC II
Operating Temp. Range (Natural Conve	-40°C to +70°C	
	3.3V, 5V (no derating)	-40°C to $+40$ °C
	Others (no derating)	-40°C to +45°C
Storage Temperature Range		-40°C to +85°C
Humidity		95% RH max.
Case Material		Epoxy with Fibreglass (UL94V-0)
Package Weight		59g
Packing Quantity		5 pcs (-ST Version: 1 pc)
EMC	designed to me	eet EN 55022 Class B / EN 55024
MTBF (+25°C)	using MIL-HDBK-217I	F >250 x 10 ³ hours
		continued on next page

POWERLINE

AC/DC-Converter with 3 year Warranty



20 Watt Single Output





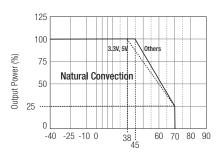
 $C \in$

CE Marked

RAC20-B

Derating-Graph

(Ambient Temperature)



Ambient Temperature Range (°C)

Refer to Application Notes

RAC20-SB Series

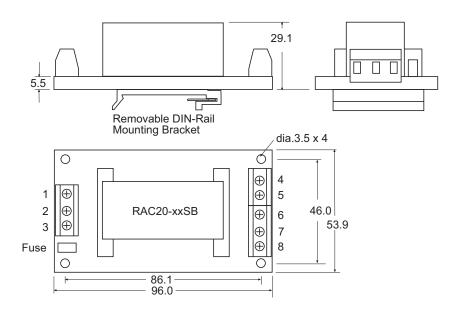
Specifications (typical at 25°C and after warm up time unless otherwise specified)

Notes:

Note 1: Ripple & Noise measured with 20MHz BW probe and 0.47µF capacitor in parallel across the outputs.

Note 2: Suggested input fuse rating 2A Slow Blow

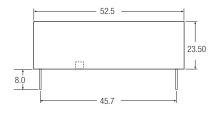
Screw Terminal Module Option (suffix -ST)

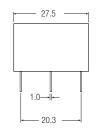


Pin#	Single Out		
1	NC		
2	VAC in (L)		
3	VAC in (N)		
4	NC		
5	+VDC out		
6	-VDC out		
7	NC		
8	NC		

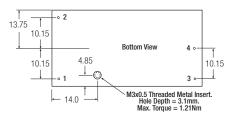
NC = No Connection

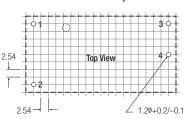
Standard Package Style and Pinning





Recommended Footprint Details





Pin Connections

Pin#	Single Out
1	VAC in (L)
2	VAC in (N)
3	+VDC out
4	-VDC out

 $\begin{array}{c} \text{XX.X} & \pm \ 0.5 \ \text{mm} \\ \text{XX.XX} & \pm \ 0.25 \ \text{mm} \end{array}$