

Chipsmall Limited consists of a professional team with an average of over 10 year of expertise in the distribution of electronic components. Based in Hongkong, we have already established firm and mutual-benefit business relationships with customers from, Europe, America and south Asia, supplying obsolete and hard-to-find components to meet their specific needs.

With the principle of "Quality Parts, Customers Priority, Honest Operation, and Considerate Service", our business mainly focus on the distribution of electronic components. Line cards we deal with include Microchip, ALPS, ROHM, Xilinx, Pulse, ON, Everlight and Freescale. Main products comprise IC, Modules, Potentiometer, IC Socket, Relay, Connector. Our parts cover such applications as commercial, industrial, and automotives areas.

We are looking forward to setting up business relationship with you and hope to provide you with the best service and solution. Let us make a better world for our industry!



## Contact us

Tel: +86-755-8981 8866 Fax: +86-755-8427 6832

Email & Skype: info@chipsmall.com Web: www.chipsmall.com

Address: A1208, Overseas Decoration Building, #122 Zhenhua RD., Futian, Shenzhen, China







# Features LED DRIVER

Operating Input Voltage Range

- Buck-Boost LED Driver up to Vout=40V
- Constant Current Output (350 or 500mA)
- Digital PWM and Analogue Voltage Dimming
- High Efficiency to 92%
- EN60950-1 and UL60950-1 Certified
- EMC Class A Without Extern Components
- Pinned or Wired Version
- 5 Year Warranty

#### **Description**

The RBD-12 series is a Buck-Boost constant current source designed for driving high power LED applications. Two output currents are available, 350mA and 500mA, and the maximum output voltage is 40V. The drivers have digital and analogue voltage dimming control and a regulated reference 5V output. Typical applications are solar, off-grid lighting, mobile traffic signs and battery-powered lighting. The wired version is IP67 rated.

Selection Guide					
Part	Input	Output	Output	Dimming	Efficiency
Number	Range	Current	Voltage	Control	typ.
	(VDC)	(mA)	(VDC)		(%)
RBD-12-0.35*	8-36	0-350	2-40	Digital + Analogue	92
RBD-12-0.50*	8-36	0-500	2-40	Digital + Analogue	92

<sup>\*</sup>add suffix "/W" for wired version with Vref output and analogue + PWM dimming control (seven wires)

#### **Specifications** (typical at 25°C, nominal input voltage, rated output current unless otherwise specified)

operating input vertage riange			0 00100
Absolute Maximum Input Voltage			38VDC
Output LED String Voltage Range			2V min. / 40V max.
(depending on the input voltage, see Safe	e Ope	rating Area)	
Input Filter			Capacitor
Max. Capacitance Load			100μF max.
Output Current Accuracy	(Note	: 1)	±5% typ. / ±6.5% max.
Internal Power Dissipation	350n	nA (Vin=36V, Vout=40V)	1.63W typ.
	500n	nA (Vin=36V, Vout=40V)	2.33W typ.
Output Current Stability (Note 2)	Vin=	24V, Vout=2-40V	±2% max.
Output Current Ripple and Noise (20MHz	BW)	350mA (Vin=24V, Vout=40V)	35mAp-p typ.
		500mA (Vin=24V, Vout=40V)	45mAp-p typ.
Reflected Back Ripple Current (20MHz B)	W)	Vin=24V, Vout=6-40V	70mAp-p max.
Switching Frequency			350kHz typ.
Efficiency at Full Load	Vin=	24V	92% typ.
Vref	Nomi	nal 5V	0.8mA max.
PWM DIMMING CONTROL & REMOTE ON	V/OFF	CONTROL	
Input Voltage Range			0V min. / 5V typ. / 10V max.
Threshold Voltage	Devic	ce ON	2V min.
	Devic	ce OFF	0.1V max.
Frequency			1000Hz max.
ANALOGUE DIMMING CONTROL			
Input Voltage Range			0V min. / 10V max.
Control Voltage Range		(	0.2±0.1V min. / 1.5±0.1V max.
Operating Temperature	350n	nA	-40°C to +75°C
(see Derating Graph)	500n	nA	-40°C to +65°C
Case Temperature			115°C max.
Storage Temperature			-55°C to +125°C
Case Thermal Impedance			10°C/W
Soldering Temperature	Pinne	ed Version	265°C/10sec. max.
Relative Humidity			95% RH max.
Short Circuit Protection	Conti	nuous	Auto Recovery
	(Auto	Recovery)	125°C ± 5°C (MOSFET)
Case Material			Non Conductive Black Plastic
			continued on next page

LIGHTLINE DC/DC-Converter with 5 year Warranty



# Constant Current Buck-Boost LED Driver



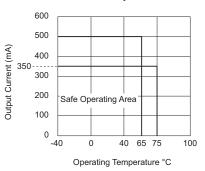
8-36VDC

EN-60950-1 certified UL-60950-1 certified

**RBD-12** 

# **Derating-Graph**

#### (Ambient Temperature)



**Refer to Application Notes** 

## **LIGHTLINE**

#### DC/DC-Converter

# **RBD-12** Series

Potting Material		Silicone Potting Material (UL94V-0)
Case Dimensions		32.60 x 16.65 x 11.10 mm
Package Weight	pinned version	13g
	wired version	17g
Packing Quantity	pinned version	29 pcs.
	wired version	12 pcs.
MTBF (using MIL-HDBK217F at 25°C)		1700 x 10 <sup>3</sup> hours
Certification		
EN General Safety	Report: SPCLVD1111102	EN60950-1:2006 + A12:2011
IEC General Safety	Report: SPCLVD1111102	IEC60950-1:2005

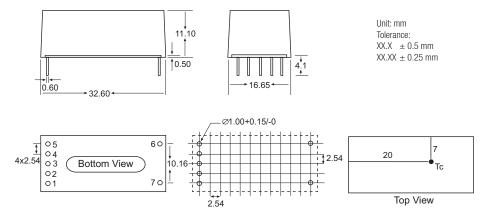
**UL General Safety** Report: E224736 UL60950-1, 2nd Edition All LED Drivers may not be used without a load. They must be switched on the primary side only. Noncompliance may damage the LED or reduce its lifetime.

Note 1: Output Current Accuracy is defined as: [(lout - lout "rated") / lout "rated"] x 100

Note 2: Output Current Stability is defined as: [(lout "deviation" - lout "nominal") / lout "nominal"] x 100 lout (deviation) = maximum Deviation (min. Load, max. Load)

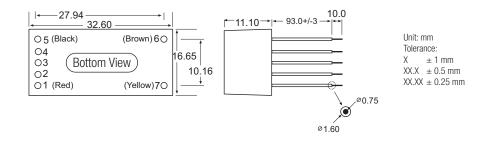
#### **Package Style and Pinning**

#### RBD-12-x.xx - Through Hole Case



Pin Connections		RBD-12-X.XX	
Pin#	Function	Comments	
1	+Vin	DC Supply	
2	Vref	Vref Voltage 5V typ.	
3	Analogue Dimming	Leave open if not used	
4	PWM/ON/OFF	Leave open if not used	
5	GND	Do not connect to -Vout	
6	-Vout	LED Cathode Connection	
7	+Vout	LED Anode Connection	

#### RBD-12-x.xx/W - Wired Version



Wire C Pin#	onnections Function	RBD-12-x.xx/W Wire color
1	+Vin	Red
2	Vref (5V typ.)	Yellow
3	Analogue Dimming	Green
4	PWM/ON/OFF	Blue
5	GND	Black
6	LED-	Brown
7	LED+	Yellow
Wires:	UL/CSA approved (22)	AWG/300V)

#### **Standard Applications**

EN55022 Class A without external filter

EN55015 without filter

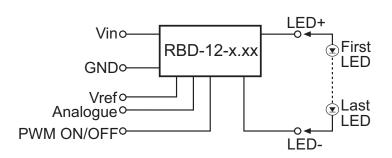
Class B with filter: EN55022 L1 WE-744774127 L2 WE-744206 60uH 27uH ∫1uF 4u7F 1uF **RBD-12 Series** Vin C3 MLCC MLCC T MLCC 60uH



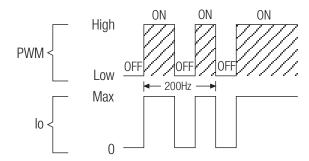
# RBD-12 Series

#### **Standard Application**

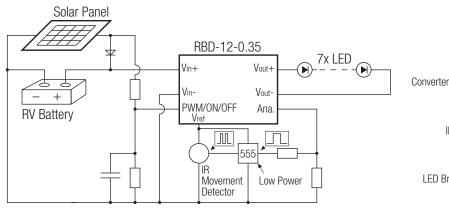
#### Single String Application

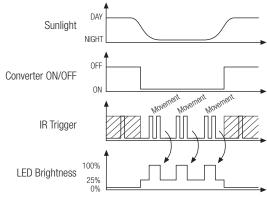


#### **PWM Dimming Controlled**



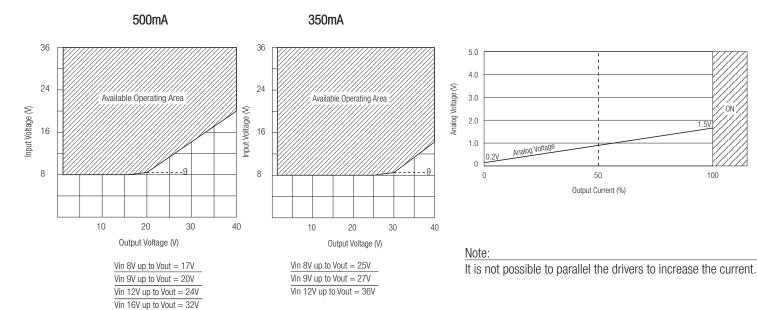
#### **Solar Lighting Application**





#### Safe Operating Area

#### Dimming Controlled by Analog Voltage



The product information and specifications are subject to change without prior notice. RECOM products are not authorized for use in safety-critical applications (such as life support) without RECOM's explicit written consent. A safety-critical application is defined as an application where a failure of a RECOM product may reasonably be expected to endanger or cause loss of life, inflict bodily harm or damage property. The buyer shall indemnify and hold harmless RECOM, its affiliated companies and its representatives against any damage claims in connection with the unauthorized use of RECOM products in such safety-critical applications.