

Chipsmall Limited consists of a professional team with an average of over 10 year of expertise in the distribution of electronic components. Based in Hongkong, we have already established firm and mutual-benefit business relationships with customers from, Europe, America and south Asia, supplying obsolete and hard-to-find components to meet their specific needs.

With the principle of "Quality Parts, Customers Priority, Honest Operation, and Considerate Service", our business mainly focus on the distribution of electronic components. Line cards we deal with include Microchip, ALPS, ROHM, Xilinx, Pulse, ON, Everlight and Freescale. Main products comprise IC, Modules, Potentiometer, IC Socket, Relay, Connector. Our parts cover such applications as commercial, industrial, and automotives areas.

We are looking forward to setting up business relationship with you and hope to provide you with the best service and solution. Let us make a better world for our industry!



Contact us

Tel: +86-755-8981 8866 Fax: +86-755-8427 6832

Email & Skype: info@chipsmall.com Web: www.chipsmall.com

Address: A1208, Overseas Decoration Building, #122 Zhenhua RD., Futian, Shenzhen, China







Features

Regulated Converters

- SMD Constant Current LED Driver
- Built-in Class A or Class B EMC Filter
- Wide Input and Output Voltage Range
- Digital PWM and Analogue Voltage Dimming
- **Short Circuit and Overtemperature Protected**
- Low Cost
- **EN/RAILWAYS** Certified
- 5 Year Warranty

Description

The RCD-24-xxx/PL series is a step-down constant current source designed for driving high power LEDs. The converter uses a pinless SMD open frame design to reduce cost and size. Output currents available are 300mA, 350mA, 500mA, 600mA, 700mA and 1000mA with either Class A (Suffix /A) or Class B (suffix /B) built-in EMC filtering. Despite its compact size, the RCD-PL series is fully featured with very high efficiency, wide input voltage range, high ambient operating temperature and two means of LED dimming: PWM/digital control and analogue voltage dimming. Both dimming controls are independent and can be combined. The driver is also designed to be as reliable as the LEDs it is driving, even at the full ambient operating temperature and is designed for strip lighting, wall washers and flourescent tube replacement designs, where a low profile and narrow width are demanded.

Selection Guide

Part Number	Input Range (VDC)	Output Current (mA)	Output Voltage (Vmin-Vmax)	Dimming Control	Mounting Style
RCD-24-0.30/PL*	4.5-36V	0-300	2-35	Digital + Analogue	Pinless SMD
RCD-24-0.35/PL*	4.5-36V	0-350	2-35	Digital + Analogue	Pinless SMD
RCD-24-0.50/PL*	4.5-36V	0-500	2-35	Digital + Analogue	Pinless SMD
RCD-24-0.60/PL*	4.5-36V	0-600	2-35	Digital + Analogue	Pinless SMD
RCD-24-0.70/PL*	4.5-36V	0-700	2-35	Digital + Analogue	Pinless SMD
RCD-24-1.00/PL/A	6-36V	0-1000	2-32	Digital + Analogue	Pinless SMD

^{* /}A for EMC Class A input Filter

add -R for Tape and Reel Packaging

e.g. RCD-24-0.35/PL/B-R

* /B for EMC Class B input Filter

Note: RCD-24-1.00/PL/A only available with Class A Filter

Specifications (typical at 25°C, nominal input voltage, rated output current unless otherwise specified)

Input Voltage (absolute maximum)		40VDC max
Recommended Input Voltage	6V min. / 24V typ. / 36VDC max	
Input Filter	Suffix /A	Capacitor
	Suffix /B	Class B with Pi Filter
	RCD-24-1.00/PL/A	Class A with Pi Filter
Output Current Accuracy (Vin=24V)	300-700mA	±2% typ, ±3% max
	1000mA	±3% typ, ±5% max
Internal Power Dissipation	Worst case load of 5 LEDs (300-700mA)	700mW max.
	Worst case load of 8 LEDs (1000mA), Vin=36V	1.6W typ.
Output Current Stability	Vin = 36V, Vout = 1-9 LEDs (300-700mA)	±1% max
	Vin = 36V, Vout = 1-8 LEDs (1000mA)	± 1.5% max.
Output Ripple and Noise (20MHz BW)	Vin=36V, Vout =1-9 LEDs (300-700mA)	
	Vin=36V, Vout =1-8 LEDs (1000mA)	300mVp-p max
Temperature Coefficient	-40°C to +85°C ambient	±0.015%/°C max
Maximum Capacitive Load		100µF
Operating Frequency	300-1000mA 212kHz min/ 250	kHz typ/ 280kHz max
Efficiency at Full Load	300-700mA	96% typ.
	Vin=36V, Vout=8 LEDs (1000mA)	94% typ.
Short Circuit Protection	nort Circuit Protection Regulated at rated output curi	
Operating Temperature Range	300/350mA	-40°C to +85°C
	500mA	-40°C to +80°C
	600/700mA	-40°C to +75°C
	1000mA	-40°C to $+65$ °C
Storage Temperature Range		-55°C to +125°C
Relative Humidity	5% to 95%	RH, non-condensing
	CC	ontinued on next page

LIGHTLINE

DC/DC-Converter with 5 year Warranty



Constant **Current LED** Driver





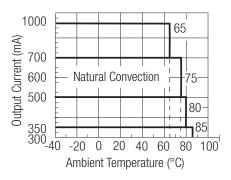


EN-50121-3-2 Certified EN-60950-1 Certified **UL-60950-1** Certified

RCD-24/PL

Derating-Graph

(Ambient Temperature)



Refer to Application Notes



RCD-24-PL Series

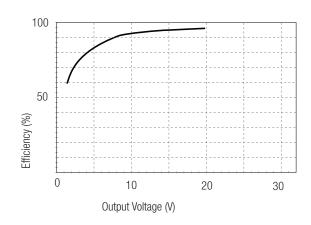
pecifications (typical at 25°C, nominal input voltage, rated output current unless otherwise specified)		
Dimensions		31.0 x 11.4 x 6.6mm
Weight		1.9g
Packing Quantity		12 pcs per Tube / 400 pcs per Reel
Reflow Soldering Profile		265°C/10 sec max
MTBF	(using MIL HDBK 217F) +25°C	>600 khours
PWM Dimming and ON/OFF Control (Leave open if not us	ed)	
Remote ON/OFF	DC/DC ON	Open or 0V <vr<0.6v< td=""></vr<0.6v<>
Threshold Voltages	DC/DC OFF (Standby)	0.6 <vr<2.9v< td=""></vr<2.9v<>
	DC/DC OFF (Full Shutdown)	2.9V <vr<6v< td=""></vr<6v<>
Remote Pin Drive Current	Vr=5V	1mA max
Quiescent Input Current in Shutdown Mode	Vin=36V	200µA max
Recommended PWM Frequency	For Linear Operation	200Hz
(measured 10%~90% Dimming)	Maximum Frequency	1000Hz
Analogue Dimming Control (leave open if not used)		
Input Voltage Range	300-1000mA	-0.3V - 15V
Control Voltage Range Limits (see Graph)	300-1000mA / Full On	0.13V ± 50mV
	300-700mA / Full Off	$4.2V \pm 150 \text{mV}$
	1000mA / Full Off	$4.35V \pm 100 \text{mV}$
Analogue Pin Drive Current	300-1000mA / Vc=5V	0.2mA max.
Environmental		
Shock / Vibration		EN61373
EMC Railways		EN50121-3-2:2006
Conducted Emissions	300-1000mA (/A Suffix)	EN55022, Class A
	300-700mA (/B Suffix)	EN55022, Class B
Radiated Emissions		EN55022, Class B
ESD		EN61000-4-2, Criterion A
Radiated Immunity		EN61000-4-3, Criterion A
Fast Transient		EN61000-4-4, Criterion A
Conducted Immunity		EN61000-4-6, Criterion A

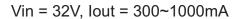
Note

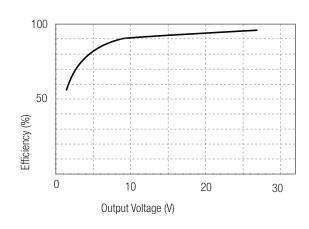
- 1. All LED Drivers may not be used without a load. They must be switched on the primary side only. Noncompliance may damage the LED or reduce its lifetime.
- 2. It is not possible to parallel the drivers to increase the current.

Typical Characteristics

Vin = 24V, lout = 300~1000mA





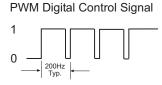




RCD-24-PL Series

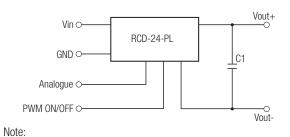
Dimming

Digital Dimming



Output Current (LED appears dim)





3. If PWM dimming is used, a capacitor on output in parallel is required.

PWM Digital Control Signal

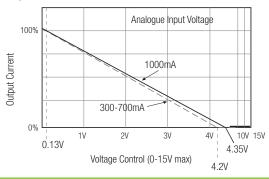


Output Current (LED appears bright)



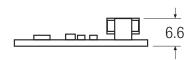
P/N	C1	
RCD-24-0.30/PL/X		
RCD-24-0.35/PL/X	33µF	
RCD-24-0.50/PL/X		
RCD-24-0.60/PL/X	47uE	
RCD-24-0.70/PL/X	47μF	
RCD-24-1.00/PL/A	150µF	

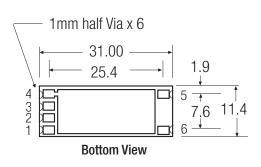
Analogue Dimming



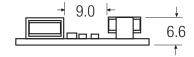
Package Style and Pinning

Class A Version

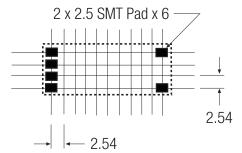




Class A (1.00A-Version) Class B Version



PCB Layout Top View



Pad Connections		RCD-24-PL Series	
Pad #	Out	Comments	
1	+Vin	DC Supply	
2	Analogue Dimming	Leave open if not used	
3	PWM/ON/OFF	Leave open if not used	
4	GND	Do not connect to -Vout	
5	-Vout	LED Cathode Connection	
6	+Vout	LED Anode Connection	

 $XX.X \pm 0.5 \text{ mm}$ $XX.XX \pm 0.25 \text{ mm}$

The product information and specifications are subject to change without prior notice. RECOM products are not authorized for use in safety-critical applications (such as life support) without RECOM's explicit written consent. A safety-critical application is defined as an application where a failure of a RECOM product may reasonably be expected to endanger or cause loss of life, inflict bodily harm or damage property. The buyer shall indemnify and hold harmless RECOM, its affiliated companies and its representatives against any damage claims in connection with the unauthorized use of RECOM products in such safety-critical applications.