mail

Chipsmall Limited consists of a professional team with an average of over 10 year of expertise in the distribution of electronic components. Based in Hongkong, we have already established firm and mutual-benefit business relationships with customers from, Europe, America and south Asia, supplying obsolete and hard-to-find components to meet their specific needs.

With the principle of "Quality Parts, Customers Priority, Honest Operation, and Considerate Service", our business mainly focus on the distribution of electronic components. Line cards we deal with include Microchip, ALPS, ROHM, Xilinx, Pulse, ON, Everlight and Freescale. Main products comprise IC, Modules, Potentiometer, IC Socket, Relay, Connector. Our parts cover such applications as commercial, industrial, and automotives areas.

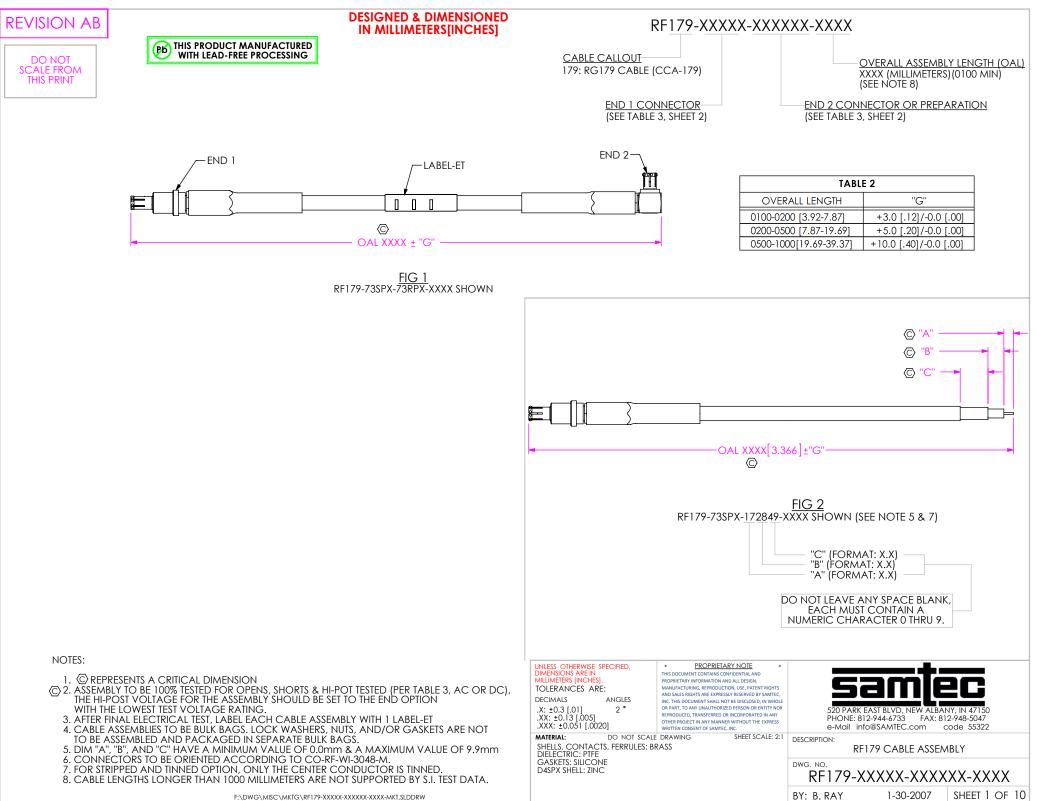
We are looking forward to setting up business relationship with you and hope to provide you with the best service and solution. Let us make a better world for our industry!



Contact us

Tel: +86-755-8981 8866 Fax: +86-755-8427 6832 Email & Skype: info@chipsmall.com Web: www.chipsmall.com Address: A1208, Overseas Decoration Building, #122 Zhenhua RD., Futian, Shenzhen, China





		TAE	BLE 1							TABLE 3				
END OPTION	SUBTRACTOR	STR	RIP DIMENS	IONS	HI F	РОТ	END OPTION	SERIES	GENDER	CONFIGURATION		PLATING		FIGURE
	"Y"	"A"	"D"	"E"	"DC"	"AC"					CENTER CONTACT	OUTER CONTACT	OTHER COMPONENTS	
-74BJ3 -74BJ2	13.4 [0.53]	4.6 [0.18]	8.2 [0.32]	17.9 [0.70]	1000	1200	-74BJ3 -74BJ2	BNC BNC	JACK JACK	STRAIGHT BULKHEAD STRAIGHT BULKHEAD	10u" GOLD 30u" GOLD	100u" NICKEL 100u" NICKEL	100u" NICKEL 100u" NICKEL	SHT 3, FIG 3
-74SP3 -D4SP3	10.3 [0.41]	3.2 [0.13]	5.4 [0.21]	12.1 [0.48]	1000	1200	-74SP3 -D4SP3	BNC BNC	PLUG PLUG	STRAIGHT STRAIGHT DIE CAST	10u" GOLD 10u" GOLD	100u" NICKEL 100u" NICKEL	100u" NICKEL 100u" NICKEL	SHT 3, FIG 4
-D4SP3 -78SP4 -78SP5 -78SP6 -78SP8	15.7 [0.62]	2.6 [0.10]	5.0 [0.20]	12.3 [0.48]	1000	250	-78SP4 -78SP5 -78SP6 -78SP8	DIN 1.0 / 2.3 DIN 1.0 / 2.3 DIN 1.0 / 2.3 DIN 1.0 / 2.3	PLUG PLUG PLUG PLUG	STRAIGHT STRAIGHT STRAIGHT STRAIGHT	10u" GOLD 10u" GOLD 30u" GOLD 30u" GOLD	3u" GOLD 10u" GOLD 30u" GOLD 3u" GOLD	100u" NICKEL 100u" NICKEL 100u" NICKEL 100u" NICKEL	SHT 4, FIG 5
-72RP1 -72RP2	2.0 [0.08]	1.0 [0.04]	3.1 [0.12]	7.9 [0.31]	1000	500	-72RP1 -72RP2	MCX MCX	PLUG PLUG	RIGHT ANGLE RIGHT ANGLE	30u" GOLD 30u" GOLD	3u" GOLD 3u" GOLD	3u" GOLD 100u" NICKEL	SHT 4, FIG 6
-72SP1 -72SP2	7.3 [0.29]	2.0 [0.08]	3.3 [0.13]	8.6 [0.34]	1000	500	-72SP1 -72SP2	MCX MCX	PLUG PLUG	STRAIGHT STRAIGHT	30u" GOLD 30u" GOLD	3u" GOLD 3u" GOLD	3u" GOLD 100u" NICKEL	SHT 5, FIG 7
**-79RP3	5.3 [0.21]	1.1 [0.04]	6.8 [0.27]	13.3 [0.52]	1000	500	**-79RP3 **-79RP2 **-79SP3	MINI BNC MINI BNC	PLUG PLUG	RIGHT ANGLE RIGHT ANGLE	10u" GOLD 30u" GOLD	100u" NICKEL 100u" NICKEL	100u" NICKEL 100u" NICKEL	SHT 5, FIG 8
**-79SP3 **-79SP2	8.7 [0.34]	2.5 [0.10]	4.9 [0.19]	10.7 [0.42]	1000	500	**-79SP2	MINI BNC MINI BNC	PLUG PLUG	STRAIGHT STRAIGHT	10u" GOLD 30u" GOLD	100u" NICKEL 100u" NICKEL	100u" NICKEL 100u" NICKEL	SHT 6, FIG 9
-73SJ4 -73SJ1	4.7 [0.19]	1.7 [0.07]	4.5 [0.18]	9.4 [0.37]	1000	250	-73SJ4 -73SJ1 -73RP4	MMCX MMCX MMCX	JACK JACK PLUG	STRAIGHT STRAIGHT RIGHT ANGLE	10u" GOLD 30u" GOLD 10u" GOLD	3u" GOLD 3u" GOLD 3u" GOLD	100u" NICKEL 3u" GOLD 100u" NICKEL	SHT 6, FIG 10
-73RP4 -73RP1	1.7 [0.07]	1.7 [0.07]	3.0 [0.12]	8.0 [0.31]	1000	250	-73RP1 -73SP4	MMCX MMCX	PLUG	RIGHT ANGLE STRAIGHT	30u" GOLD 10u" GOLD	3u" GOLD 3u" GOLD 3u" GOLD	3u" GOLD 100u" NICKEL	SHT 7, FIG 11
-73SP4 -73SP1	5.5 [0.22]	1.7 [0.07]	4.5 [0.18]	9.4 [0.37]	1000	250	-73SP1 -77RP1	MMCX SMB	PLUG	STRAIGHT RIGHT ANGLE	30u" GOLD 30u" GOLD	3u" GOLD 3u" GOLD 3u" GOLD	3u" GOLD 3u" GOLD	SHT 7, FIG 12
-77RP1 -77RP2	2.9 [0.11]	1.9 [0.07]	4.9 [0.19]	10.1 [0.40]	1000	1000	-77RP2 -77SP1	SMB SMB SMB	PLUG	RIGHT ANGLE STRAIGHT	30u" GOLD 30u" GOLD	3u" GOLD 3u" GOLD 3u" GOLD	100u" NICKEL 3u" GOLD	SHT 8, FIG 13
-77SP1 -77SP2	7.5 [0.30]	2.0 [0.08]	4.2 [0.17]	9.5 [0.37]	1000	1000	-77SP2 *-SING	SMB SMB SINGLE ENDED	PLUG	STRAIGHT -	30u" GOLD	3u" GOLD	100u" NICKEL	SHT 8, FIG 14
*-SING	0.0 [0.00]	-	-	-	1000	N/A		STRIPPED & TINNED	-	-	-	-	-	SHT 1, FIG 2
*-XXXXXX	0.0 [0.00]	"A"	"A"+"B"	"A"+"B"+"C"	1000	N/A				ı		1	1	, , · - J

* = END 2 OPTION ONLY

** - FOR EXISTING CUSTOMERS ONLY

** - FOR EXISTING CUSTOMERS ONLY

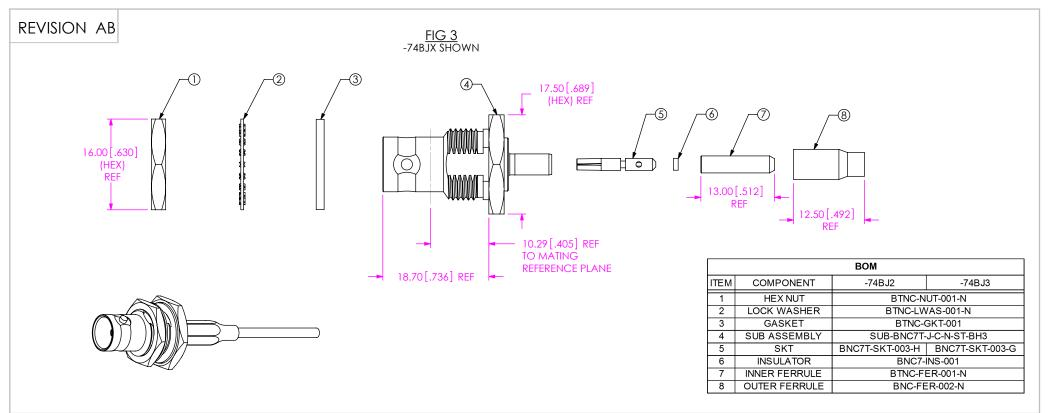
PROPRIETARY NOTE
 THIS DOCUMENT CONTINUES CONFIDENTIAL AND
PROPRIETARY INFORMATION AND ALL DESIGN,
MANUTACTURING, REPRODUCTION, USE, PATENT RIGHTS
MON SALES RIGHTS ARE EVAPRESSY DESIGNED REINTLY NOR
REPRODUCED, TRANSFERRED OR INCORPORATED IN ANY
OTHER PROLECT IN ANY MANNER WITHOUT THE EVAPRESS
WRITTEN CONSENT OF SAMTEC, INC.

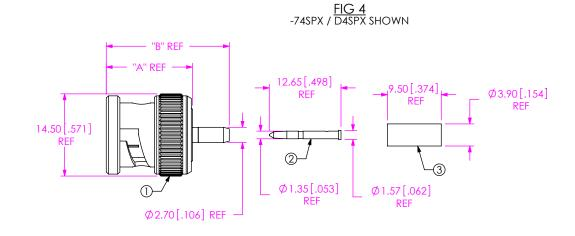
DO NOT SCALE DRAWING

SHEET SCALE: 2:1




F:\DWG\MISC\MKTG\RF179-XXXXX-XXXXX-XXXX-MKT.SLDDRW





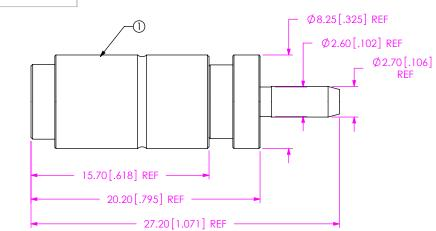
	BOM 1						
ITEM	COMPONENT	-74SP3 / D4SP3					
1	SUB ASSEMBLY	SUB-BNC7T-P-C-N-ST-CA3X (SEE BOM 2)					
2	PIN	BNC7T-P-C-G-ST-CA3-PIN					
3	FERRULE	SMA-FER-001-N					

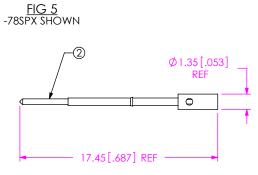
	BOM 2		
OPTION	SUB ASSEMBLY	"A"	"B"
-74SP3	SUB-BNC7T-P-C-N-ST-CA3	15.20 [0.598]	21.70 [0.854]
-D4SP3	SUB-BNC7T-P-C-N-ST-CA3D	15.12 [0.595]	21.62 [0.851]

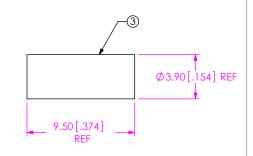


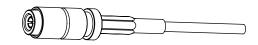
F:\DWG\MISC\MKTG\RF179-XXXXX-XXXXX-XXXX-MKT.SLDDRW

REVISION AB

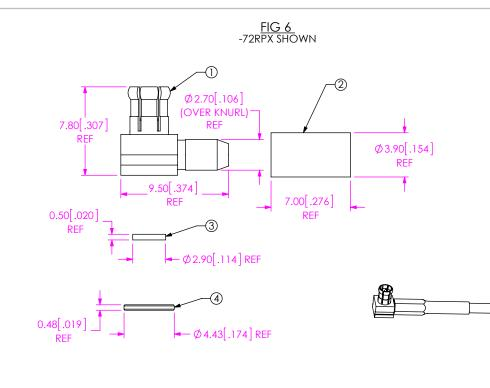









			BOM		
ITEM	COMPONENT	-78SP4	-78SP5	-78SP6	-78SP8
1	SUB ASSEMBLY	SUB-DIN7A-PP-C-FN-ST-CA3	SUB-DIN7A-PP-C-GN-ST-CA3	SUB-DIN7A-PP-C-HN-ST-CA3	SUB-DIN7A-PP-C-FN-ST-CA3
2	PIN	DIN7A-P-C-G	-ST-CA3-PIN	DIN7A-P-C-H	-ST-CA3-PIN
3	FERRULE		SMA-FE	R-001-N	

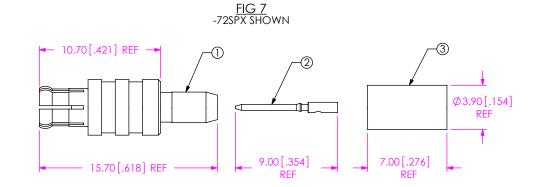


	BOM					
ITEM	COMPONENT	-72RP1	-72RP2			
1	SUB ASSEMBLY	SUB-MCX7-P-C-H-RA-CA3	SUB-MCX7-P-C-HN-RA-CA3			
2	FERRULE	MCX-FER-001-F	MCX-FER-001-N			
3	INSULATOR	MCX-I	NS-001			
4	CAP	MCX-CAP-001-F	MCX-CAP-001-N			

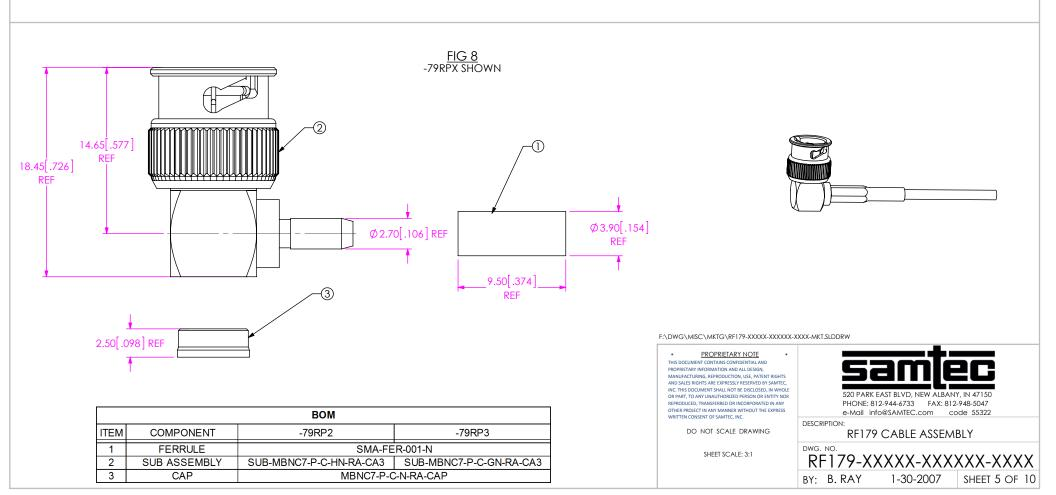


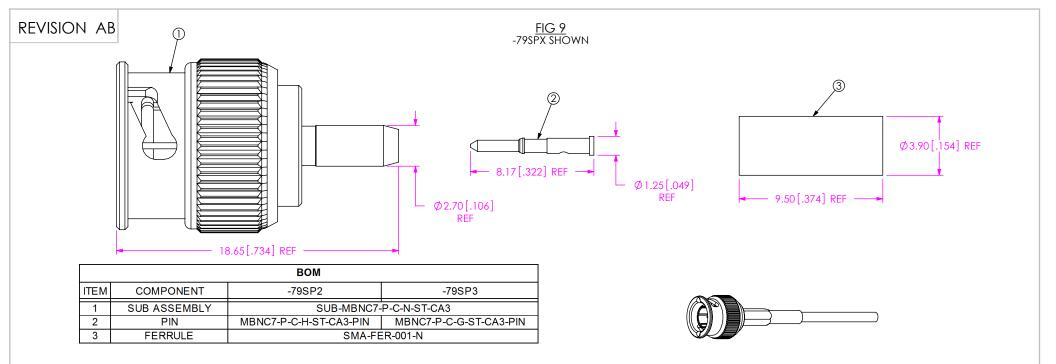
F:\DWG\MISC\MKTG\RF179-XXXXX-XXXXX-XXXX-MKT.SLDDRW

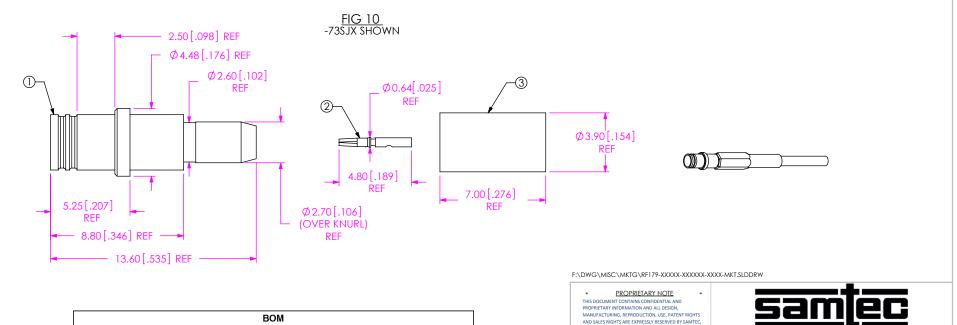
REVISION AB



ВОМ						
ITEM	COMPONENT	-72SP1	-72SP2			
1	SUB ASSEMBLY	SUB-MCX7-P-C-F-ST-CA3	SUB-MCX7-P-C-FN-ST-CA3			
2	PIN	MCX7-P-C-H	-ST-CA3-PIN			
3	OUTER FERRULE	MCX-FER-001-F	MCX-FER-001-N			







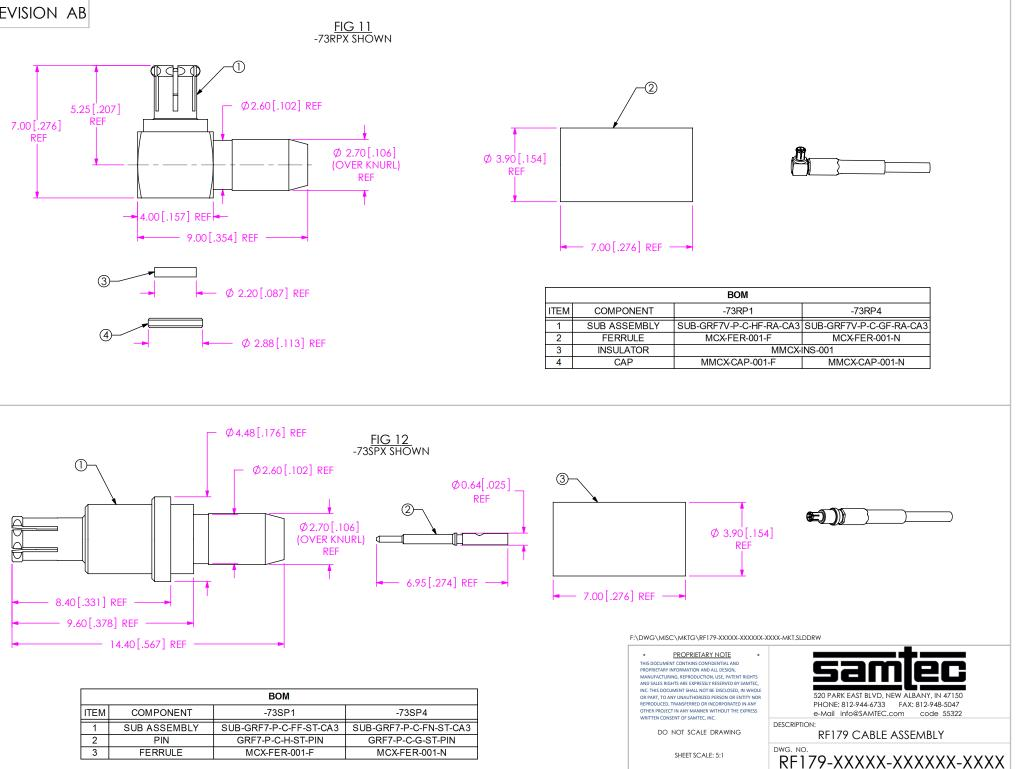
WRITTEN CONSENT OF SAMTEC, INC.

SHEET SCALE: 4:1

		ВОМ	
ITEM	COMPONENT	-73SJ1	-73SJ4
1	SUB ASSEMBLY	SUB-GRF7V-J-C-FF-ST-CA3	SUB-GRF7V-J-C-FN-ST-CA3
2	SOCKET	GRF7-J-C-H-ST-SKT	GRF7-J-C-G-ST-SKT
3	FERRULE	MCX-FER-001-F	MCX-FER-001-N



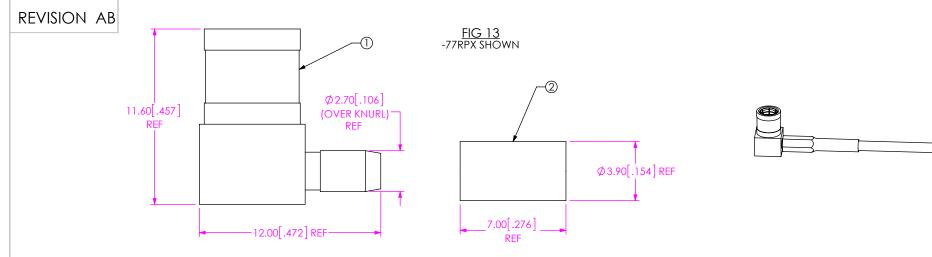


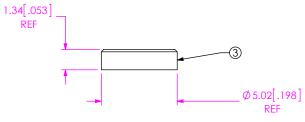


1-30-2007

SHEET 7 OF 10

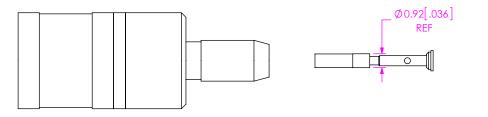
BY: B. RAY





	ВОМ							
ITEM	COMPONENT	-77RP1	-77RP2					
1	SUB ASSEMBLY	SUB-SMB7H-P-C-H-RA-CA3	SUB-SMB7H-P-C-HN-RA-CA3					
2	FERRULE	MCX-FER-001-F	MCX-FER-001-N					
3	CAP	SMB7-CAP-001-F	SMB7-CAP-001-N					

FIG 14 -77SPX SHOWN





	ВОМ						
ITEM	COMPONENT	-77SP2	-77SP1				
1	SUB ASSEMBLY	SUB-SMB7H-P-C-FN-ST-CA3	SUB-SMB7H-P-C-F-ST-CA3				
2	2 SOCKET SMB7H-P-C-H-ST-CA3-SKT						
3	FERRULE	MCX-FER-001-N	MCX-FER-001-F				



SHEET SCALE: 4:1



F:\DWG\MISC\MKTG\RF179-XXXXX-XXXXXX-XXXX-MKT.SLDDRW

