

Chipsmall Limited consists of a professional team with an average of over 10 year of expertise in the distribution of electronic components. Based in Hongkong, we have already established firm and mutual-benefit business relationships with customers from, Europe, America and south Asia, supplying obsolete and hard-to-find components to meet their specific needs.

With the principle of "Quality Parts, Customers Priority, Honest Operation, and Considerate Service", our business mainly focus on the distribution of electronic components. Line cards we deal with include Microchip, ALPS, ROHM, Xilinx, Pulse, ON, Everlight and Freescale. Main products comprise IC, Modules, Potentiometer, IC Socket, Relay, Connector. Our parts cover such applications as commercial, industrial, and automotives areas.

We are looking forward to setting up business relationship with you and hope to provide you with the best service and solution. Let us make a better world for our industry!



# Contact us

Tel: +86-755-8981 8866 Fax: +86-755-8427 6832

Email & Skype: info@chipsmall.com Web: www.chipsmall.com

Address: A1208, Overseas Decoration Building, #122 Zhenhua RD., Futian, Shenzhen, China







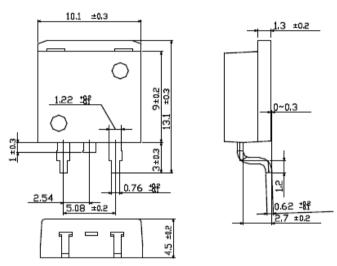


Product	IGBT	Package	TO-263S(LPDS)

## 1.Scope

This specification covers the tape packing requirements for TO-263S For individual diodes the applicable specification shall be referred to.

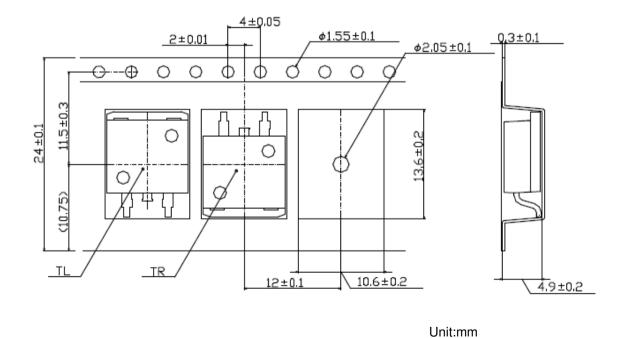
# 2.Compornents description Unit:mm



Note) The applicable specification discribes in detail for individual SiC.

This figure is only for reference.

# 3. Taping dimensions



Note) Feed holes might be cover with the adhesive tape, but nothing will affect for using by that.

Packing-TO-263S-IGBT\_E

# 4. Taping packaging specification

## 4-1 Direction of tape winding.

TL Connection heat radiation fin comes to feeding hole side.

Unless specified otherwise piease place order with TL trend.

## 4-2 Cumulative pitch tolerance.

The cumulative pitch tolerance of the mold for producing the carrier tape shall be within 0.2mm per 10 pitches.

## 4-3 The minimum radius to bend the carrier tape.

Carrier tape shall be flexible enough to protect from no component and damage under a minimum radiu: However, it shall be defined only inside of carrier tape.

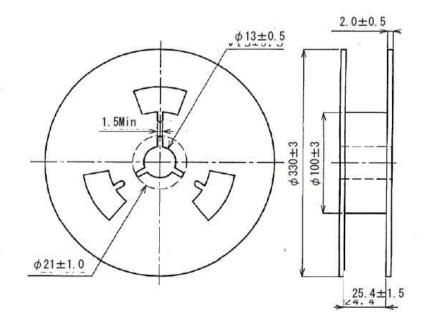
## 4-4 The material of carrier tape.

PET

## 4-5. Failure Rate

	Rate of occurrence	Remarks
Continuous missing	0%	Except leader and trail portion
Uncontinuous missing	MAX 0.1%/reel	

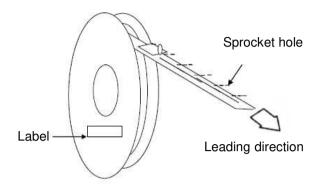
#### 5.Reel dimensions Unit:mm



## 6. Reeling specification

## 6-1 Leading direction

Leading direction of carrier tape shall be indicated as below.



6-2 Leader Unit:mm

Leader tape shall be separated into two parts.

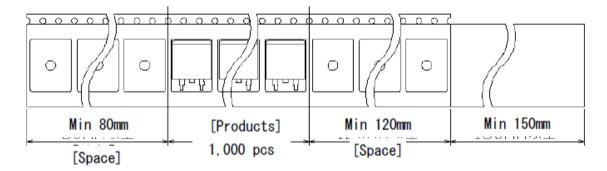
(adhesive tape at first part and carrier tape without products)

## 6-3 Trail

Trail tape shall remain with no product and trail tape shall not be stuck directly on a reel.

#### 6-4.Treatment

The end of leader tape shall be fixed with the white adhesive tape.



# 7.Type Product code of taping shall be composed as indicated below.

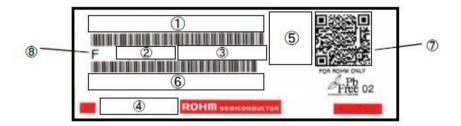
Ex: <u>RFE10BM3S</u> <u>TL</u>

Type code Taping code

## 8. Quantity Quantity per one reel is 1,000pcs.

Packing-TO-263S-IGBT E

# 9.Marking

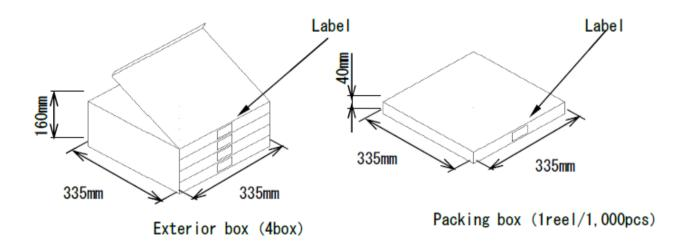


- 1.Part No.
- 2.Quantity
- 3.Lot No.
- 4. The Place of origin
- 5.Inspector mark
- 6.Type No.(ROHM use only)
- 7.QR code (ROHM use only)
- 8.Pb free sign

# 10.Package

The reel shall be packed in the paper case.

And put the top on it by the adhesive tape at 2position.



Packing-TO-263S-IGBT E