

Chipsmall Limited consists of a professional team with an average of over 10 year of expertise in the distribution of electronic components. Based in Hongkong, we have already established firm and mutual-benefit business relationships with customers from, Europe, America and south Asia, supplying obsolete and hard-to-find components to meet their specific needs.

With the principle of "Quality Parts, Customers Priority, Honest Operation, and Considerate Service", our business mainly focus on the distribution of electronic components. Line cards we deal with include Microchip, ALPS, ROHM, Xilinx, Pulse, ON, Everlight and Freescale. Main products comprise IC, Modules, Potentiometer, IC Socket, Relay, Connector. Our parts cover such applications as commercial, industrial, and automotives areas.

We are looking forward to setting up business relationship with you and hope to provide you with the best service and solution. Let us make a better world for our industry!



Contact us

Tel: +86-755-8981 8866 Fax: +86-755-8427 6832

Email & Skype: info@chipsmall.com Web: www.chipsmall.com

Address: A1208, Overseas Decoration Building, #122 Zhenhua RD., Futian, Shenzhen, China







Ethernet Connection System for Harsh Environment – Industrial Ethernet



RJF allows you to use an Ethernet Class D / Cat. 5e connection for 10 BaseT,100 BaseTX or 1000 BaseT networks in harsh environments:

With the patented RJStop®system you can use a standard RJ45 cordset in a metallic plug which will protect it from shocks, dust and fluids.

No hazardous on-field cabling and grounding!

Applications

- Robotics
- Industrial Process Control
- CNC Machines
- Special Machines
- Oil & Gas
- Motion Control
- Data Acquisition and Transmission in Harsh Environment
- Tele-maintenance

Data Transmission

10 BaseT, 100 BaseTX and 1000 BaseT networks Cat 5e per TIA/EIA 568B and ClassD per ISO/IEC 11801

MAIN CHARACTERISTICS

- Compliant with IEC 60603-7 variant 11
- Bayonet coupling ("Audible & Visual" coupling signal)
- Robust metallic shells based on MIL-DTL-26482 H
- RJ45 cordset retention in the plug: 100 N in the axis
- Mating cycles: 500 min
- Sealed against fluids and dust (IP68)
- Shock, Vibration and Traction resistant
- No cabling operation in field and no tools required
- Mechanical Coding / Polarization (4 positions)
- Compatible with cable diameter from 5,5 mm [0.216 in] to 13 mm [0.512 in]

Environmental Protection

■ Sealing: IP6

■ Salt Spray: 48 h with Nickel plating

> 96 h with black coating > 500 h with Oliv Drab Cadmium

■ Fire Retardant/Low Smoke: UL94 V0 and NF F 16 101 & 16 102

■ Vibrations: 10 - 500 Hz, 10 g, 3 axes: no discontinuity > 10 nano s.

Shocks: IK06: weight of 250 g drop from 40 cm [15.75 in] onto connectors (mated pair)

■ Humidity: 21 days, 43°C, 98% humidity
■ Thermal Shock: 5 cycles at - 40°C / +100°C

■ Temperature Range: - 40°C / +85°C

Part Number Code

Series	RJF	2	2	В	03 100BTX
RJField					

Shell Type

6: Plug, Plastic Gland6M: Plug, Metal Gland2: Square Flange Receptacle

2PE: Square Flange Receptacle, IP68 backshell, Plastic gland **2PEM:** Square Flange Receptacle, IP68 backshell, Metal gland

7: Jam Nut Receptacle

7PE: Jam Nut Receptacle, IP68 backshell, Plastic gland
 7PEM: Jam Nut Receptacle, IP68 backshell, Metal gland
 2SA, 7SA: Transversally sealed receptacle (unmated) see page 22

Back Terminations (For Receptacles only)

1: Female RJ45 1RA: Right Angle Female RJ45 2: RJ45 Cordset

Shell Finishes

Black Coating - ROHS compliant

N: Nickel (Note: with this version, the inserts are metallized) - ROHS compliant
G: Olive Drab Cadmium (Note: with this version, the inserts are metallized)

Cordset Length (For Receptacles with "2" Back Termination only)

03 100 BTX: 0.3m [11.81 inches] 05 100 BTX: 0.5m [19.68 inches] 10 100 BTX: 1m [39.37 inches] 15 100 BTX: 1.5m [59.05 inches]

8 tinned holes at the rear of the PCB to solder the cable

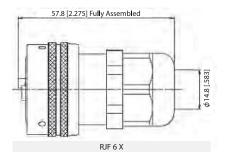
Remark: Cabling configuration: 100 BTX = 568B (Ethernet specification)

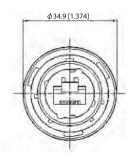
Examples:

- Nickel plug: RJF 6 N
- Black square flange receptacle, female RJ45 back termination: RJF 2 1 B
- Olive drab cadmium jam nut receptacle, 1.5m [59.05"] 100 BTX cordset termination: RJF 7 2 G 15 100BTX
- Black in line square flange receptacle, 30cm [11.81"] 100BTX cordset termination: RJF 2PE 2 B 03 100BTX
- Nickel jam nut receptacle, solder termination: RJF 72 N 00 $\,$

Plug:

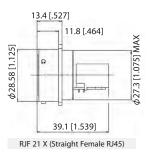
■ Shell type 6 with Plastic or Metal Gland

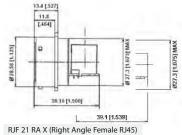


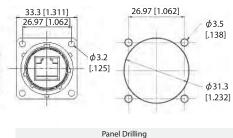


Receptacles:

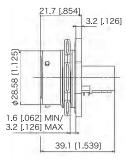
■ Square flange receptacle • 4 mounting holes: Shell type 2

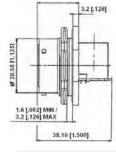


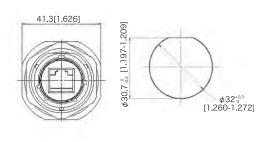




■ Jam nut receptacle • Hexagonal Nut mounting: Shell type 7





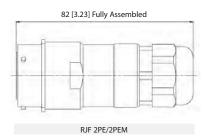


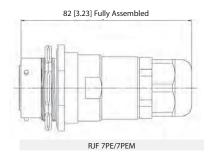
RJF 71 X (Straight Female RJ45)


RJF 71 RA X (Right Angle Female RJ45)

Panel Drilling

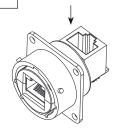
■ Receptacles with IP68 backshell: • Shell type 2PE and 7PE with Plastic or Metal Gland

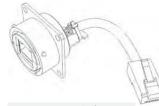














Type 1: Female RJ45 Type 1RA: Right Angle Female RJ45

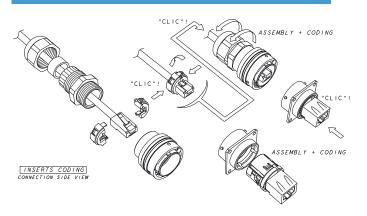
Type 2: RJ45 Cordset Type 2 - 00: Solder - 8 tinned holes

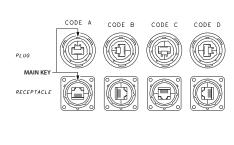
Notes: • Type 2 without RJ45 plug at the end of the cable is also available: consult factory

Universal: Can be used with all standard RJ45 Cat.5e cordset brands

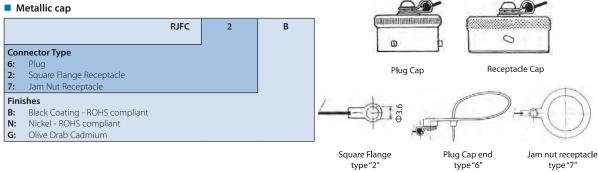
AUDIBLE Assembly instructions LOCKING 1. Push down the RJ45 cordset latch, and fix it inside the insert 2. Press in and click the other part of the insert 3. Insert in the metallic housing 2 RJ45 PLUG HALF INSULATOR STOPPER RJ STOP® Patent STOPPER HALF INSULATOR

Easy and Safe: No field cabling tools required





Accessories:



■ Panel gasket for square flange « 2 »thickness: 0,6 mm - P/N: JE 18



Insert removal tool for receptacle and plug P/N = RJF ODE

