

Chipsmall Limited consists of a professional team with an average of over 10 year of expertise in the distribution of electronic components. Based in Hongkong, we have already established firm and mutual-benefit business relationships with customers from, Europe, America and south Asia, supplying obsolete and hard-to-find components to meet their specific needs.

With the principle of "Quality Parts, Customers Priority, Honest Operation, and Considerate Service", our business mainly focus on the distribution of electronic components. Line cards we deal with include Microchip, ALPS, ROHM, Xilinx, Pulse, ON, Everlight and Freescale. Main products comprise IC, Modules, Potentiometer, IC Socket, Relay, Connector. Our parts cover such applications as commercial, industrial, and automotives areas.

We are looking forward to setting up business relationship with you and hope to provide you with the best service and solution. Let us make a better world for our industry!



Contact us

Tel: +86-755-8981 8866 Fax: +86-755-8427 6832

Email & Skype: info@chipsmall.com Web: www.chipsmall.com

Address: A1208, Overseas Decoration Building, #122 Zhenhua RD., Futian, Shenzhen, China







Features

Regulated **Converters**

- 2:1 and 3:1 Wide Input Voltage Ranges
- 1kVDC, 2kVDC and3kVDC Isolation
- UL94V-O Package Material
- Continuous Short Circuit Protection
- Low Ripple and Noise
- Remote On/Off Control
- Efficiency to 83 %

Description

Very high power density, 2:1 or 3:1 input voltage range and a wide operating temperature range -40°C to +71°C and extra features such as On/Off control are just some of the characteristics of this converter which is ideal for highly sophisticated industrial designs. The RS3 is available with 2kV or 3kV isolation options (1kVDC is standard)

Selection Guide						
Part Number	•	Input	Rated Output	Output Current	Efficiency	Max
SIP8		Voltage Range (VDC)	Voltage (VDC)	Full Load (mA)	typ. (%)	Capacitive Load ⁽¹⁾
RS3-xx3.3S	(H2/H3)	4.5-9, 9-18	3.3	600	73-75	4700µF
		18-36, 36-72			77-78	
RS3-xx05S	(H2/H3)	4.5-9, 9-18	5	600	76-79	4700µF
		18-36, 36-72			80-81	
RS3-xx09S	(H2/H3)	4.5-9, 9-18	9	333	77-80	3300µF
		18-36, 36-72			81-82	
RS3-xx12S	(H2/H3)	4.5-9, 9-18	12	250	80-81	2200µF
		18-36, 36-72			83	
RS3-xx15S	(H2/H3)	4.5-9, 9-18	15	200	80-81	2200µF
		18-36, 36-72			83	
RS3-xx3.3D	(H2/H3)	4.5-9, 9-18	±3.3	±300	73-75	±2200μF
		18-36, 36-72			75	
RS3-xx05D	(H2/H3)	4.5-9, 9-18	±5	±300	76-80	±2200µF
		18-36, 36-72			80-81	
RS3-xx09D	(H2/H3)	4.5-9, 9-18	±9	±167	77-81	±2200µF
		18-36, 36-72			81	
RS3-xx12D	(H2/H3)	4.5-9, 9-18	±12	±125	78-83	±1000µF
		18-36, 36-72			83	
RS3-xx15D	(H2/H3)	4.5-9, 9-18	±15	±100	79-83	±1000µF
		18-36, 36-72			83	
RS3-xx3.3SZ	(H2/H3)	9-27	3.3	600	73	4700µF
		20-60			74	
RS3-xx05SZ	(H2/H3)	9-27	5	600	76-79	4700µF
		20-60			78	
RS3-xx09SZ	(H2/H3)	9-27	9	333	77	3300µF
		20-60			79	
RS3-xx12SZ	(H2/H3)	9-27	12	250	80	2200µF
		20-60			80	
RS3-xx15SZ	(H2/H3)	9-27	15	200	80	2200µF
		20-60			80	
RS3-xx3.3DZ	(H2/H3)	9-27	±3.3	±300	73	±2200µF
		20-60			74	
RS3-xx05DZ	(H2/H3)	9-27	±5	±300	77	±2200µF
		20-60			78	
RS3-xx09DZ	(H2/H3)	9-27	±9	±167	79	±2200µF
		20-60			79	
RS3-xx12DZ	(H2/H3)		±12	±125	80	±1000μF
	,	20-60			80	•
RS3-xx15DZ	(H2/H3)	9-27	±15	±100	80	±1000µF
	,	20-60			80	•

No suffix is standard isolation (1kVDC) e.g, RS3-0505S

ECONOLINE

DC/DC-Converter with 3 year Warranty



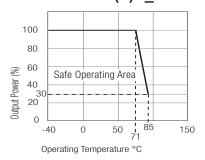
3 Watt **SIP8** Isolated Single & Dual **Output**



UL-60950-1 Certified EN-60950-1 Certified EN-60601-1 Certified* (*/H suffix)

Derating-Graph

(Ambient Temperature) RS3-(Z)S D



2:1 Input (RS3-S/D)

xx = 4.5-9Vin = 05

xx = 9-18Vin = 12

xx = 18-36Vin = 24xx = 36-72Vin = 48

3:1 Input (RS3-SZ/DZ) xx = 9-27Vin = 24

xx = 20-60Vin = 48

^{*}add suffix /H2 or /H3 for 2kVDC or 3kVDC isolation, e.g, RS3-0505S/H2, R3S-0505DZ/H3

ECONOLINE

DC/DC-Converter

RS3-S_D/(Z) Series

Typical Application

(see note)

to our Application Notes.

→ +Vout

O -Vout

Electrical Specifications (measured at T_A = 25°C, at nominal input voltage and rated output current unless otherwise specified)

Input Voltage Range			2:1 and 3:1		
Output Accuracy		Nominal Vin and full load	±2% typ.	-	
Line Voltage Regulation		LL to HL, full load	±0.5% max.	-	
Load Voltage Regulation	า	20% to 100% full load	±0.5% typ.	-	
Minimum Load			10% (2)	-	
Output Ripple and Noise)	20MHz limited	50mVp-p max.	-	
Switching Frequency		20% to 100% full load	200kHz typ.	-	
Efficiency at Full Load			see Selection Guide	-	
Quiescent Current		RS3-05xxS_D	35mA typ.	-	
Nominal input Voltage		RS3-12xxS_D	25mA typ.	Туріс	
(Standard, /H2 and /H3)		RS3-24xxS_D, SZ_DZ	20mA typ.	1,761	
		RS3-48xxS_D, SZ_DZ	10mA typ.		
Isolation Voltage	Standard	(tested for 1 second)	1000VDC	+Vin ()	
· ·		(rated for 1 minute*)	500VAC / 60Hz	Input Fus	
	/H2 Version	(tested for 1 second)	2000VDC	(see note	
		(rated for 1 minute*)	1000VAC / 60Hz		
	/H3 Version	(tested for 1 second) 3000V			
		(rated for 1 minute*)	1500VAC / 60Hz	-Vin ()	
Isolation Capacitance (2:1 and 3:1)		H1	200pF max.	0	
(tested at 100kHz)		H2/H3	30pF max.		
Isolation Resistance			1GΩ min.	-	
Short Circuit Protection	(see note)		Continuous	-	
Operating Temperature I	Range		-40°C to +71°C	-	
Storage Temperature Ra	inge	−55°C to +125°C	-		
Relative Humidity		95% RH	-		
Package Weight		4.7g	•		
Packing Quantity		22 pcs per Tube	***************************************		
	ed Information see	using MIL-HDBK 217F	3303 x10 ³ hours	**Any data referbased on our pra	
(+71°C) \[\int Application Notes chapter "MTBF" using MIL-HDBK 2171			745 x10 ³ hours	to our Applicatio	
Certifications				=	

**Any data referred to in this datasheet are of indicative nature and based on our practical experience only. For further details, please refer

RS3

Report: SPCLVD1605077-10 EN60950-1, AM2:2013 **EN General Safety EN Medical Safety** Report: MDD1205098-3 + RM1205098-3 IEC/EN 60601-1 3rd Edition

Medical Report + ISO14971 Risk Assessment

UL General Safety Report: E224736-A34 UL60950-1, 2nd Edition 2014

CSA C22.2 60950-1-07, 2nd Edition 2014

Note: To protect the converter under all fault conditions, an input fuse is required. Quick-blow fuses should be rated at 2x-3x the normal input current, time-delay fuses at 1.5x the normal input current.

Notes

Note 1:	Maximum capacitive load is defined as the capacitive load that will allow start up in under 1 second without damage to the converter
Note 2:	The RS3 series requires a minimum of 10% load on the output to maintain specified regulation. Operating under no-load conditions
	will not damage these devices; however, they may not meet all listed specifications.

Certifications

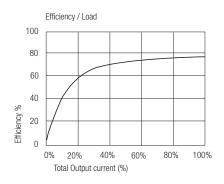
ECONOLINE

DC/DC-Converter

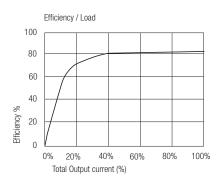
RS3-S_D/(Z) Series

Typical Characteristics

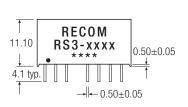
RS3-0505S




RS3-4805D




Package Style and Pinning (mm)

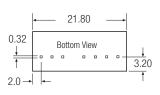


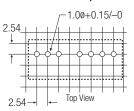






Recommended Footprint Details





XX.X ± 0.5 mm XX.XX ± 0.25 mm

Pin Connections

Pin#	Single	Dual
1	–Vin	–Vin
2	+Vin	+Vin
3	CTRL	CTRL
5	NC	NC
6	+Vout	+Vout
7	–Vout	Com
8	NC	–Vout

NC = No Connection

Pin 8 (NC*) This pin is used internally and must have no external connection.

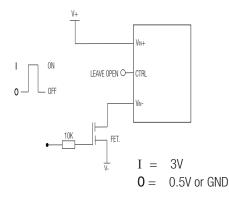
Pin 5 (NC) Not connected internally.

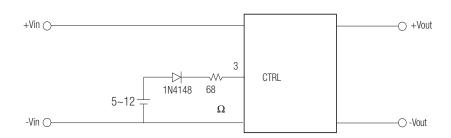
Pin 3 (CTRL)

This pin provides an Off function which puts the converter into a low power mode. When the pin is 'high' the converter is OFF and when the pin is high 'Z' the converter is ON. There is no allowed low state for this pin.

Application Examples

ON/OFF CONTROL





Remote ON/OFF

ON: open or high impendance

OFF: external 5~12 Vdc and 1N4148+ 68Ω resistor

The product information and specifications are subject to change without prior notice. RECOM products are not authorized for use in safety-critical applications (such as life support) without RECOM's explicit written consent. A safety-critical application is defined as an application where a failure of a RECOM product may reasonably be expected to endanger or cause loss of life, inflict bodily harm or damage property. The buyer shall indemnify and hold harmless RECOM, its affiliated companies and its representatives against any damage claims in connection with the unauthorized use of RECOM products in such safety-critical applications.