

Chipsmall Limited consists of a professional team with an average of over 10 year of expertise in the distribution of electronic components. Based in Hongkong, we have already established firm and mutual-benefit business relationships with customers from, Europe, America and south Asia, supplying obsolete and hard-to-find components to meet their specific needs.

With the principle of "Quality Parts, Customers Priority, Honest Operation, and Considerate Service", our business mainly focus on the distribution of electronic components. Line cards we deal with include Microchip, ALPS, ROHM, Xilinx, Pulse, ON, Everlight and Freescale. Main products comprise IC, Modules, Potentiometer, IC Socket, Relay, Connector. Our parts cover such applications as commercial, industrial, and automotives areas.

We are looking forward to setting up business relationship with you and hope to provide you with the best service and solution. Let us make a better world for our industry!



# Contact us

Tel: +86-755-8981 8866 Fax: +86-755-8427 6832

Email & Skype: info@chipsmall.com Web: www.chipsmall.com

Address: A1208, Overseas Decoration Building, #122 Zhenhua RD., Futian, Shenzhen, China









## **Power PCB Relay RT1**

- 1 pole 12A/16A, 1 form C (CO) or 1 form A (NO) contact
- Sensitive coil 400mW
- 5kV/10mm coil-contact, reinforced insulation
- Ambient temperature 85°C





Typical applications

Boiler control, timers, garage door control, POS automation, interface modules

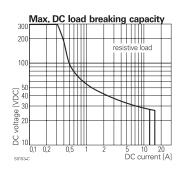
### **Approvals**

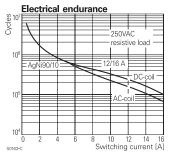
VDE REG.-Nr. 6106, UL E214025, cCSAus 14385

Technical data of approved types on request

Contact Data	12A	16A	
Contact arrangement	1 form C (CO)	or 1 form A (NO)	
Rated voltage	250VAC		
Max. switching voltage	400VAC		
Rated current	12A	16A	
Limiting continuous current	12A	16A, UL: 20A	
Limiting making current			
max. 4s, duty factor 10%	25A	30A	
Breaking capacity max.	3000VA	4000VA	
Contact Material	AgNi 90/10		
Frequency of operation, with/without	load 360/7	<sup>7</sup> 2000h <sup>-1</sup>	
Operate/release time max., DC coil	8/	/6ms	
Bounce time max., DC coil, form A/fo	rm B 4/	/6ms	

**Contact ratings** 





# Contact Data (continued)

Contact ratings			
Туре	Load	Cycles	
RT3, RTD	1 HP @ 480VAC* motor	6x10 <sup>3</sup>	
RT3, RTD	1 HP @ 240VAC* motor	6x10 <sup>3</sup>	
RT3, RTD	1/2 HP @ 120VAC* motor	6x10 <sup>3</sup>	
RT3, RTD	60 LRA/10 FLA @ 250VAC* motor	30x10 <sup>3</sup>	
RT3, RTD	TV-5 @ 120VAC* Tungsten	25x10 <sup>3</sup>	
RT3, RTD	A300, 720VA @ 240VAC* Pilot Duty	30x10 <sup>3</sup>	
RT3, RTD	B300, 360VA @ 240VAC** Pilot Duty	30x10 <sup>3</sup>	
*) form A (NIO) a	pontant only **\ form P (NIC) contant only		

\*) form A (NO) contact only, \*\*) form B (NC) contact only

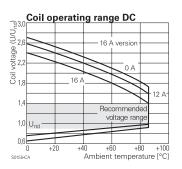
Mechanical endurance >30x10<sup>6</sup> operations

Coil Data		
Coil voltage range	5 to 110VDC	
Operative range, IEC 61810	2	
Coil insulation system according UL	class F	

Coil versions, DC coil

Coil	Datad	Onoroto	Dologoo	Cail	Dotad soil
Coil	Rated	Operate	Release	Coil	Rated coil
code	voltage	voltage	voltage	resistance	power
	VDC	VDC	VDC	Ω±10%	mW
005	5	3.5	0.5	62	403
006	6	4.2	0.6	90	400
009	9	6.3	0.9	200	400
012	12	8.4	1.2	360	400
024	24	16.8	2.4	1440	400
048	48	33.6	4.8	5520	417

All figures are given for coil without pre-energization, at ambient temperature +23°C. Other coil voltages on request.





## Power PCB Relay RT1 (Continued)

Insulation Data		
Initial dielectric strength		
between open contacts	$1000V_{rms}$	
between contact and coil	5000V <sub>rms</sub>	
Clearance/creepage		
between contact and coil	≥10/10mm	
Material group of insulation parts	Illa	
Tracking index of relay base	PTI 250V	

Other Data (contiinued)			
Terminal type	PCB-THT, plug-in		
Weight	14g		
Resistance to soldering heat THT, IEC 60068-2-20			
RTII	270°C/10s		
RTIII	260°C/5s		
Packaging/unit	tube/20 pcs., box/500 pcs.		

#### **Other Data**

Material compliance: EU RoHS/ELV, China RoHS, REACH, Halogen content refer to the Product Compliance Support Center at www.te.com/customersupport/rohssupportcenter

Ambient temperature -40 to 85°C

Category of environmental protection

RTII - flux proof, RTIII - wash tight IEC 61810

Vibration resistance (functional)

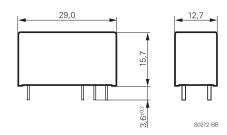
20g/5g form A/form B contact, 30 to 500Hz Shock resistance (destructive) 100g

#### **Accessories**

Accessories Industrial Power Relay RT For details see datasheet

NOTE: indicated contact ratings and electrical endurance data for direct wiring of relays (according IEC 61810-1); for relays mounted on sockets deratings may apply.

#### **Dimensions**



#### PCB layout / terminal assignment

Bottom view on solder pins

\*) With the recommended PCB hole sizes a grid pattern from 2.5mm to 2.54mm can be used

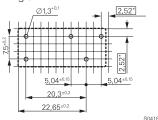




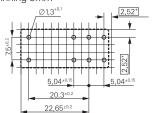
S0163-BG

S0163-BH

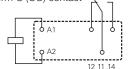
12A, pinning 5mm



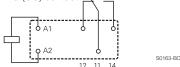
16A, pinning 5mm



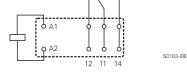
1 form C (CO) contact

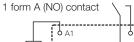


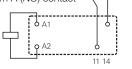
1 form C (CO) contact

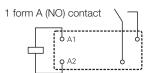


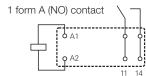














S0163-BD



## Power PCB Relay RT1 (Continued)



Product code	Version	Contacts	Contact material	Coil	Part number
RT114012F	12A, pinning 3.5mm,	1 form C (CO)	AgNi 90/10	12VDC	1419108-2
RT114024F	flux proof	contact		24VDC	1419108-3
RT134012F		1 form A (NO)		12VDC	5-1415020-1
RT134024F		contact		24VDC	2-1393242-1
RT314005F	16A, pinning 5mm,	1 form C (CO)		5VDC	1419108-8
RT314012F	flux proof	contact		12VDC	2-1393237-2
RT314024F				24VDC	2-1393237-3
RT334012F		1 form A (NO)		12VDC	2-1393237-5
RT334024F		contact		24VDC	2-1393237-7
RTB14005F	12A, pinning 3.5mm,	1 form C (CO)		5VDC	2-1419108-4
RTB14012F	wash tight	contact		12VDC	2-1419108-5
RTB14024F				24VDC	2-1419108-6
RTB34012F		1 form A (NO)		12VDC	2-1419108-7
RTD14005F	16A, pinning 3.5mm,	1 form C (CO)		5VDC	2-1419108-8
RTD14012F	wash tight	contact		12VDC	2-1419108-9
RTD14024F				24VDC	3-1419108-1
RTD34012F		1 form A (NO)		12VDC	3-1419108-6
RTD34024F		contact		24VDC	3-1419108-9

This list represents the most common types and does not show all variants covered by this datasheet. Other types on request

Datasheets and product data is subject to the

terms of the disclaimer and all chapters of

the 'Definitions' section, available at

http://relays.te.com/definitions