# imall

Chipsmall Limited consists of a professional team with an average of over 10 year of expertise in the distribution of electronic components. Based in Hongkong, we have already established firm and mutual-benefit business relationships with customers from, Europe, America and south Asia, supplying obsolete and hard-to-find components to meet their specific needs.

With the principle of "Quality Parts, Customers Priority, Honest Operation, and Considerate Service", our business mainly focus on the distribution of electronic components. Line cards we deal with include Microchip, ALPS, ROHM, Xilinx, Pulse, ON, Everlight and Freescale. Main products comprise IC, Modules, Potentiometer, IC Socket, Relay, Connector. Our parts cover such applications as commercial, industrial, and automotives areas.

We are looking forward to setting up business relationship with you and hope to provide you with the best service and solution. Let us make a better world for our industry!



# Contact us

Tel: +86-755-8981 8866 Fax: +86-755-8427 6832 Email & Skype: info@chipsmall.com Web: www.chipsmall.com Address: A1208, Overseas Decoration Building, #122 Zhenhua RD., Futian, Shenzhen, China



# **RTHC** SERIES

High Attenuation Three-Phase Filter with Many Current Variations (Cube Type)



#### FEATURES

- 6 to 300A wide range lineup.
- Cube shape with L2 high attenuation .
- Small base and short connection width.
- Self-tightening screws and an open/close type cover make wiring work easier.
- Terminal block cover included for safety.
- Compliant with RoHS directives.

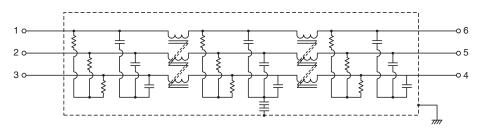
#### SAFETY STANDARDS

UL1283 File No. E62388 (Up to 150A) EN60939 Licence Ref. No. SE/07115-4

#### PRODUCT IDENTIFICATION

RTHC -5 \*\*\* Rated current Number indicating the rated voltage Series name

#### CIRCUIT DIAGRAM



• Conformity to RoHS Directive: This means that, in conformity with EU Directive 2002/95/EC, lead, cadmium, mercury, hexavalent chromium, and specific bromine-based flame retardants, PBB and PBDE, have not been used, except for exempted applications.

• All specifications are subject to change without notice.

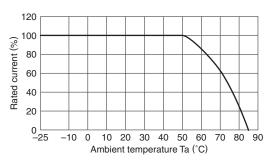
Weight

#### Attenuation frequency range (MHz) Rated Rated With DC Operating Withstand Insulation Leakage Common mode Differential mode Part No. voltage current temperature derating resistance

### ELECTRICAL CHARACTERISTICS

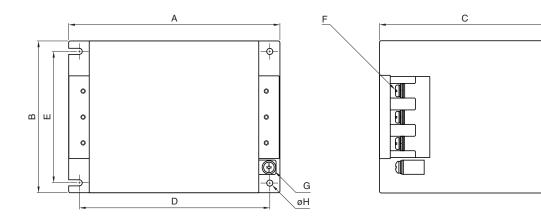
Part No.	voltage	current	voltage	resistance	current	temperature	uerating	resistance	Common mode	Differential mode	
	(AC/DC)	(AC/DC)				range	over	(mΩ)	at 25dB	at 25dB	(kg)
RTHC-5006		6A	- AC.2500V 100MΩ - 60s min. - [Between line [DC.500V		2.5mA max. [250V/60Hz] / 5mA max. [500V/60Hz]	-25 to +85°C	50°C	290 max.	0.1 to 10	0.2 to 30	0.80
RTHC-5010		10A						120 max.	0.1 to 10	0.2 to 30	0.82
RTHC-5020		20A						50 max.	0.1 to 10	0.2 to 30	1.20
RTHC-5030		30A						26 max.	0.2 to 10	0.2 to 30	1.20
RTHC-5040		40A						20 max.	0.2 to 10	0.2 to 30	2.26
RTHC-5050		50A						14 max.	0.2 to 10	0.2 to 30	2.26
RTHC-5060	500V	60A						10 max.	0.2 to 10	0.2 to 30	2.26
RTHC-5080		80A		1min]				10 max.	0.1 to 10	0.2 to 30	7.40
RTHC-5100		100A	to ground]					8 max.	0.1 to 10	0.2 to 30	7.80
RTHC-5150		150A						6 max.	0.1 to 10	0.2 to 30	12.00
RTHC-5200		200A						4 max.	0.3 to 20	0.2 to 30	16.30
RTHC-5250		250A						3 max.	0.3 to 10	0.2 to 30	15.60
RTHC-5300		300A						2 max.	0.5 to 6	0.2 to 30	14.80



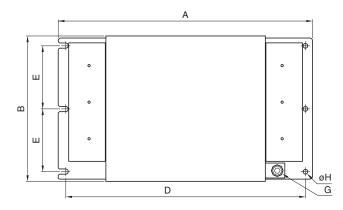


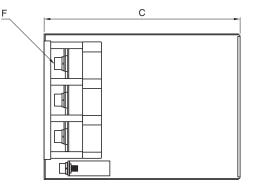
# SHAPES AND DIMENSIONS

RTHC-5006/5010/5020/5030/5040/5050/5060/5080/5100/5150



RTHC-5200/5250/2300





Dime	nsions	in	mm
Dinio	1010110		

Part No.	Α	В	С	D	E	F	G	φH	Recommended clamping torque
RTHC-5006	145	95	120	130	78	M4	M4	4.5	
RTHC-5010	145								
RTHC-5020	160	105	135	145	85	M4	M4	4.5	M4∶1.27N • m
RTHC-5030	160								
RTHC-5040									M5 : 2.5N • m
RTHC-5050	190	128	160	170	102	M5	M4	5.5	1015 - 2.510 - 111
RTHC-5060	]								M6:4.8N • m
RTHC-5080	240	161	210	220	135	M8	M6	6.5	M8∶7.64N • m
RTHC-5100	240								100 - 7.0410 - 111
RTHC-5150	255	190	232	235	164	M8	M6	6.5	M10:11.8N • m
RTHC-5200									
RTHC-5250	340	195	262	320	84.5	M10	M8	6.5	
RTHC-5300									

# ATTENUATION vs. FREQUENCY CHARACTERISTICS

