

Chipsmall Limited consists of a professional team with an average of over 10 year of expertise in the distribution of electronic components. Based in Hongkong, we have already established firm and mutual-benefit business relationships with customers from, Europe, America and south Asia, supplying obsolete and hard-to-find components to meet their specific needs.

With the principle of "Quality Parts, Customers Priority, Honest Operation, and Considerate Service", our business mainly focus on the distribution of electronic components. Line cards we deal with include Microchip, ALPS, ROHM, Xilinx, Pulse, ON, Everlight and Freescale. Main products comprise IC, Modules, Potentiometer, IC Socket, Relay, Connector. Our parts cover such applications as commercial, industrial, and automotives areas.

We are looking forward to setting up business relationship with you and hope to provide you with the best service and solution. Let us make a better world for our industry!



Contact us

Tel: +86-755-8981 8866 Fax: +86-755-8427 6832

Email & Skype: info@chipsmall.com Web: www.chipsmall.com

Address: A1208, Overseas Decoration Building, #122 Zhenhua RD., Futian, Shenzhen, China









1A, 50V - 1000V Surface Mount Rectifier

FEATURES

- Glass passivated junction chip
- Ideal for automated placement
- Low-Profile Package
- Low power loss, high efficiency
- Moisture sensitivity level: level 1, per J-STD-020
- Compliant to RoHS Directive 2011/65/EU and in accordance to WEEE 2002/96/EC
- Halogen-free according to IEC 61249-2-21 definition







Sub SMA

MECHANICAL DATA

Case: Sub SMA

Molding compound, UL flammability classification rating 94V-0

Part No. with suffix "H" means AEC-Q101 qualified

Packing code with suffix "G" means green compound (halogen-free) **Terminal:** Matte tin plated leads, solderable per JESD22-B102

Meet JESD 201 class 2 whisker test **Polarity:** Indicated by cathode band **Weight:** 0.019 g (approximately)

MAXIMUM RATINGS AND ELECTRICAL CHARACTERISTICS (T _A =25°C unless otherwise noted)									
PARAMETER	SYMBOL	S1AL	S1BL	S1DL	S1GL	S1JL	S1KL	S1ML	UNIT
Marking code		1AL	1BL	1DL	1GL	1JL	1KL	1ML	
Maximum repetitive peak reverse voltage	V_{RRM}	50	100	200	400	600	800	1000	V
Maximum RMS voltage	V_{RMS}	35	70	140	280	420	560	700	V
Maximum DC blocking voltage	V_{DC}	50	100	200	400	600	800	1000	V
Maximum average forward rectified current	t I _{F(AV)} 1		Α						
Peak forward surge current, 8.3 ms single half sine-wave superimposed on rated load	I _{FSM}	30			Α				
Maximum instantaneous forward voltage (Note 1) @ 1 A	V _F	1.1			V				
Maximum reverse current @ rated V_R $T_J=25^{\circ}C$ $T_J=125^{\circ}C$	I _R	5 50		μΑ					
Typical junction capacitance (Note 2)			9				pF		
Typical reverse recovery time (Note 3)	t _{rr}	1.8			μs				
Typical thermal resistance	$R_{ hetaJL}$ $R_{ hetaJA}$	25 30 85 85			°C/W				
Operating junction temperature range	T _J	- 55 to +175				°C			
Storage temperature range	T _{STG}	- 55 to +175				°C			

Note 1: Pulse test with PW=300µs, 1% duty cycle

Note 2: Measured at 1 MHz and Applied VR=4.0 Volts.

Note 3: Reverse Recovery Test Conditions: I_F =0.5A, I_R =1.0A, I_{RR} =0.25A

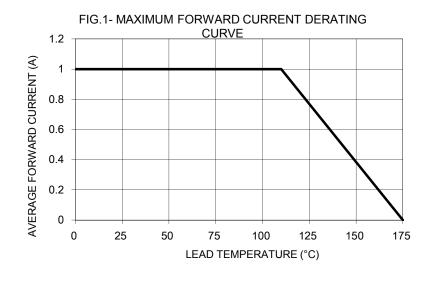


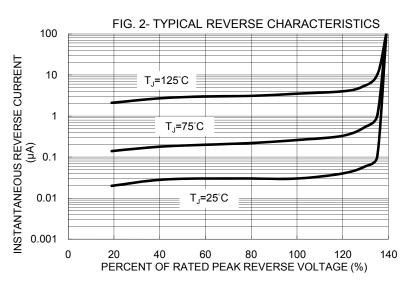
ORDERING INFORMATION						
PART NO.	PART NO.	PACKING CODE	PACKING CODE	PACKAGE	PACKING	
	SUFFIX		SUFFIX			
		RU	G	Sub SMA	1,800 / 7" Plastic reel (8mm tape)	
		RV		Sub SMA	3,000 / 7" Plastic reel (8mm tape)	
		RT		Sub SMA	7,500 / 13" Paper reel (8mm tape)	
S1xL (Note 1)		MT		Sub SMA	7,500 / 13" Plastic reel (8mm tape)	
		RQ		Sub SMA	10,000 / 13" Paper reel (8mm tape)	
	ш	MQ		Sub SMA	10,000 / 13" Plastic reel (8mm tape)	
	п	R3		Sub SMA	1,800 / 7" Plastic reel (12mm tape)	
		RF		Sub SMA	3,000 / 7" Plastic reel (12mm tape)	
		R2		Sub SMA	7,500 / 13" Paper reel (12mm tape)	
		M2		Sub SMA	7,500 / 13" Plastic reel (12mm tape)	
		RH		Sub SMA	10,000 / 13" Paper reel (12mm tape)	
		MH		Sub SMA	10,000 / 13" Plastic reel (12mm tape)	

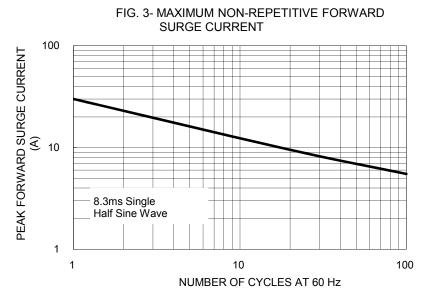
Note 1: "x" defines voltage from 50V (S1AL) to 1000V (S1ML)

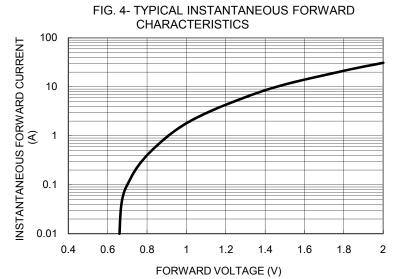
EXAMPLE					
PREFERRED PART NO.	PART NO.	PART NO. SUFFIX	PACKING CODE	PACKING CODE SUFFIX	DESCRIPTION
S1MLHRUG	S1ML	Н	RU	G	AEC-Q101 qualified Green compound

RATINGS AND CHARACTERISTICS CURVES (T_A=25°C unless otherwise noted)





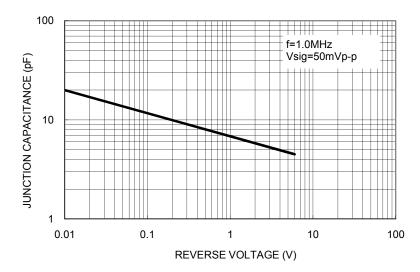




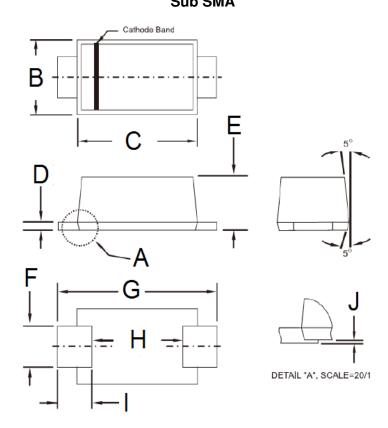
Document Number: DS_D1410010 Version: O15



FIG. 5- TYPICAL JUNCTION CAPACITANCE

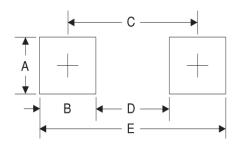


PACKAGE OUTLINE DIMENSIONS Sub SMA



DIM.	Unit (mm)		Unit ((inch)	
DIIVI.	Min	Max	Min	Max	
В	1.70	1.90	0.067	0.075	
С	2.70	2.90	0.106	0.114	
D	0.16	0.30	0.006	0.012	
Е	1.23	1.43	0.048	0.056	
F	0.80	1.20	0.031	0.047	
G	3.40	3.80	0.134	0.150	
Н	2.45	2.60	0.096	0.102	
I	0.35	0.85	0.014	0.033	
J	0.00	0.10	0.000	0.004	

SUGGESTED PAD LAYOUT



Symbol	Unit (mm)	Unit (inch)
Α	1.4	0.055
В	1.2	0.047
С	3.1	0.122
D	1.9	0.075
Е	4.3	0.169

MARKING DIAGRAM



P/N = Marking Code

G = Green compound Code

YW = Date Code

F = Factory Code



Notice

Specifications of the products displayed herein are subject to change without notice. TSC or anyone on its behalf, assumes no responsibility or liability for any errors or inaccuracies.

Information contained herein is intended to provide a product description only. No license, express or implied, to any intellectual property rights is granted by this document. Except as provided in TSC's terms and conditions of sale for such products, TSC assumes no liability whatsoever, and disclaims any express or implied warranty, relating to sale and/or use of TSC products including liability or warranties relating to fitness for a particular purpose, merchantability, or infringement of any patent, copyright, or other intellectual property right.

The products shown herein are not designed for use in medical, life-saving, or life-sustaining applications. Customers using or selling these products for use in such applications do so at their own risk and agree to fully indemnify TSC for any damages resulting from such improper use or sale.

Document Number: DS_D1410010 Version: O15